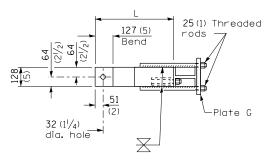


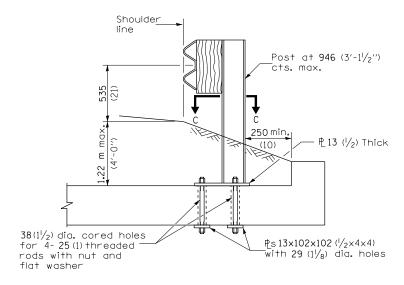
CROSS SECTION

ELEVATION

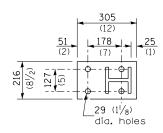


SECTION B-B

CASE III MOUNTED ON HEADWALL WITH CURVED OR DEMOLISHED TIP



## CROSS SECTION



SECTION C-C

<u>CASE IV</u> MOUNTED ON SLAB All dimensions are in millimeters (inches) unless otherwise shown.

## • D-3 HIGHWAY DAMAGE REPAIR 2014

FILE NAME =	USER NAME = corcoranlm	DESIGNED -	REVISED -			PR	E-MG	S EFFI	CTIVE	4–1–06		F.A.	SEC.	TION COU	NTY S	TOTAL SH SHEETS N	EET
c:\pw_work\pwidot\corcoranlm\d0329287\D	366C76-sht-details.dgn	DRAWN -	REVISED -	STATE OF ILLINOIS	GUARDRAIL MOUNTED ON EXISTING CULVERTS				VAR.		V.	AR.	43	28			
	PLOT SCALE = 100.0000 ' / 10.	CHECKED -	REVISED -	DEPARTMENT OF TRANSPORTATION	<b>STANDARD 630101-06</b> (Sheet 2 of 3				(Sheet 2 of 2)			CON	TRACT	NO. 66C	76		
	PLOT DATE = 3/25/2013	DATE -	REVISED -		SCALE:	SHEET N	١٥.	OF	SHEETS	STA. T	O STA.	FED. ROAD D	IST. NO.	ILLINOIS FED. AID PROJE			