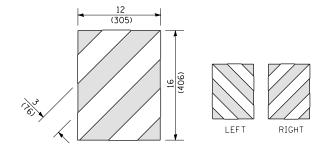


For Traffic Barrier Terminal Type 1 (Special)



For Traffic Barrier Terminal Type (\*)

and Post Mount

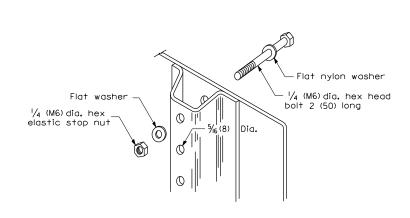
\* See Plans for Type

### TERMINAL MARKER DETAILS

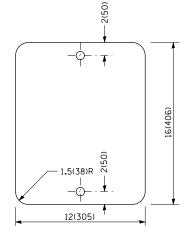
Color: Black / Yellow reflectorized

OM - I100 (L or R) Direct applied reflective sheeting

OM - I200 (L or R) Post mounted

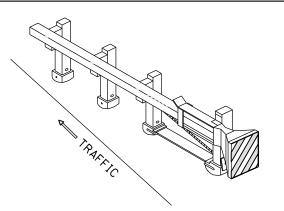


DETAIL OF MOUNTING TERMINAL MARKER TO POST

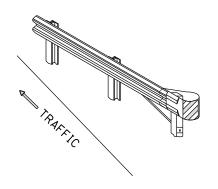


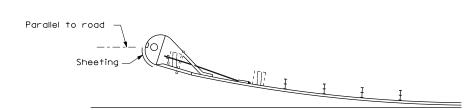
STANDARD TERMINAL MARKER

## POST MOUNTED TERMINAL MARKER ASSEMBLY



<u>Standard Treatment - Direct Applied Sheeting</u> <u>Traffic Barrier Terminal Type 1 (Special)</u>

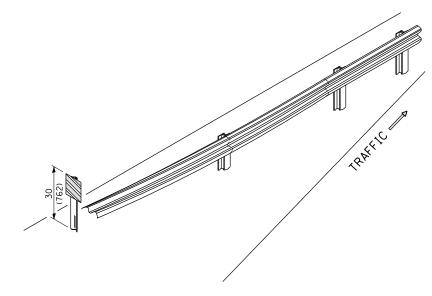




Sheeting Position for
Traffic Barrier Terminal Type (\*)

\* See Plans for Type

# Standard Treatment - Direct Applied Sheeting Traffic Barrier Terminal Type (\*) \* See Plans for Type



ALTERNATE TREATMENT - POST MOUNTED

(For turned-down terminal where sheeting cannot be direct applied)

## TERMINAL MARKER TREATMENTS

### GENERAL NOTES

All dimensions are in inches (millimeters) unless otherwise noted.

		STATE OF ILLINOIS	GUARDRAIL AND BARRIER WALL DELINEATION SHT. 2 OF 3	F.A. RTE.	SECTION (	COUNTY S	TOTAL SHEET HEETS NO.
				673	(102B-1)BR T	AZEWELL	89 76
		DEPARTMENT OF TRANSPORTATION			C	CONTRACT	NO. 68671
			NOT TO SCALE CADD STD. 635101-D4	FED. ROAD DIST.	NO. ILLINOIS FED. AID PR	ROJECT	