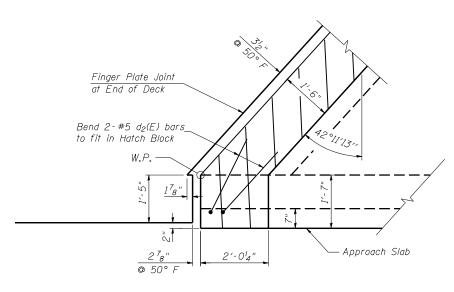
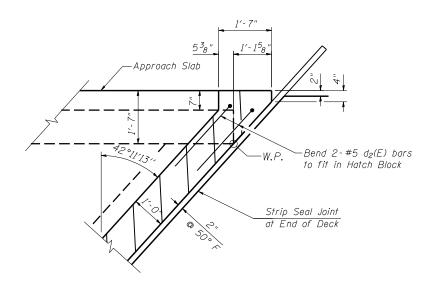


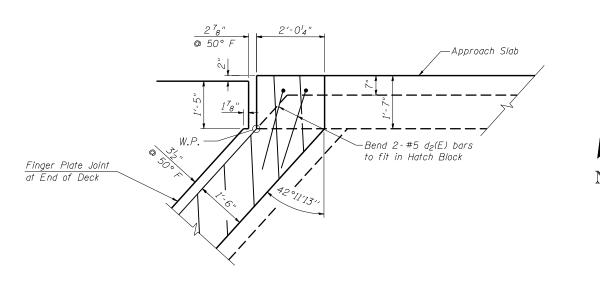
(S.B. Shown, Flared N.B. Similar)



SE CORNER OF BRIDGE DECK

(S.B. Shown, Flared N.B. Similar)





<u>NE CORNER OF BRIDGE DECK</u>

(N.B. Shown, Flared S.B. Similar)

NW CORNER OF BRIDGE DECK

(N.B. Shown, Flared S.B. Similar)

POINT BLOCK DETAILS IN SLAB

See Sheet 29 for detail at parapet.

ı	Cummins	JOB = 2265.2	DESIGNED - AAN	REVISED -
ı	Engineering	FILE = 0540060_0061-72E11-22-PointBlock.dgn	CHECKED - MDC	REVISED -
ı	Corporation	DATE = 3/4/2013	DRAWN - TSH	REVISED -
ı	Civil and Structural Engineering		CHECKED - MDC	REVISED -

STATE OF ILLINOIS
DEPARTMENT OF TRANSPORTATION

SUPERSTRUCTURE DETAILS				
STRUCTURE NO. 054-0060 (SB) & STRUCTURE NO. 054-0061 (NB)				
SHEET NO. 22 OF 53 SHEETS				