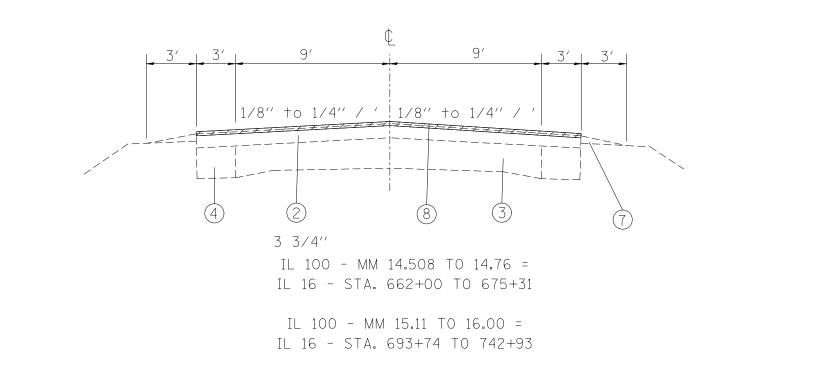
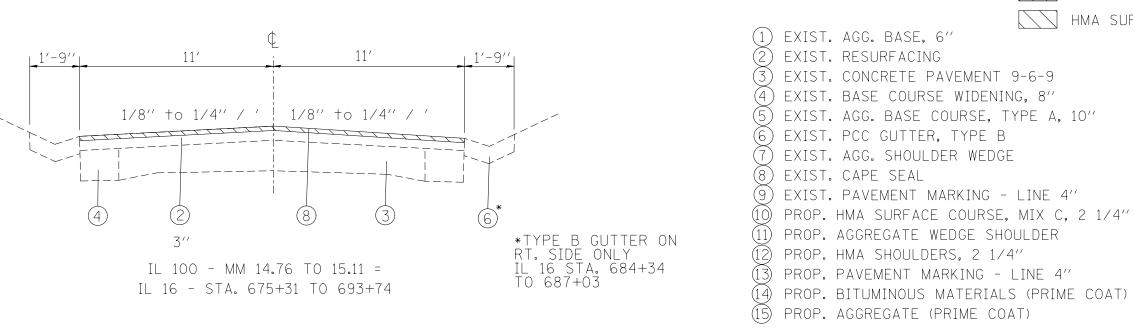
2%

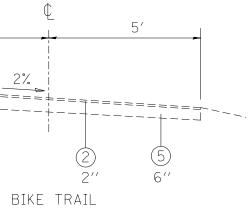
5′





F	FILE NAME =	USER NAME = conoverpj	DESIGNED -	REVISED -		EXISTING TYPICAL SECTIONS			F.A.P.	SECTIO		ITY TOTAL SHEET	
	:\pw_work\pwidot\conoverpj\d0280257\d8	76f24-sht-typical.dgn	DRAWN -	REVISED -	STATE OF ILLINOIS				304	(6,4,2)R	S-3 JERS	SEY 52 7	
		PLOT SCALE = 100.0000 '/ in.	CHECKED -	REVISED -	DEPARTMENT OF TRANSPORTATION							RACT NO. 76F24	
		PLOT DATE = 3/22/2013	DATE -	REVISED -		SCALE:	SHEET NO. 2 OF 2 SHEETS	STA.	TO STA.	FED. ROAD DI	IST. NO. IL	LINOIS FED. AID PROJEC	

LOCATIONS OF SAFETY SHOULDERS ARE SPORADIC THROUGHOUT THE PROJECT LIMITS AND ARE NOT SHOWN ON THE TYPICAL SECTIONS.



(TYP)

HMA SURFACE REMOVAL, 1 1/2" HMA SURFACE REMOVAL, 2 1/4″