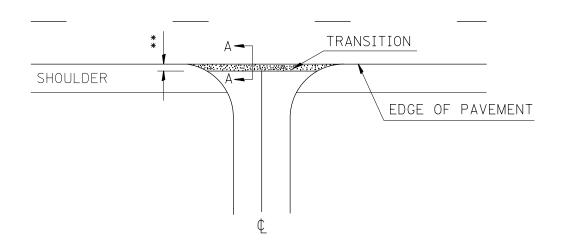


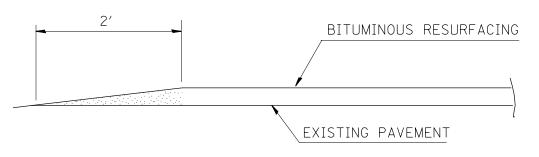
## TRANSITION DETAIL SECTION A-A BUTT-JOINT ADDITION



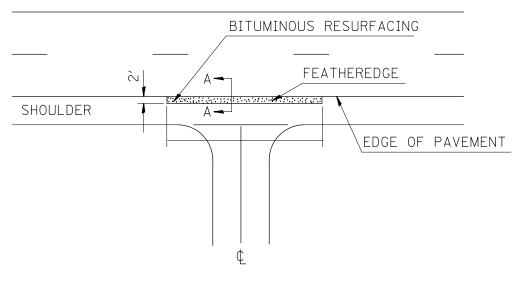
## SIDEROAD DETAIL

*E0P	**TOTAL
ELEVATION	TRANSITION
CHANGE	LENGTH
3/4′′	3.5′
1''	5′
1-1/2′′	7.5′
2′′	10′
2-1/2"	12.5′
3′′	15′
3-1/2′′	17.5′
4′′	20′
4-1/2"	22.5′
5′′	25′
5-1/2"	27.5′
6′′	30′

NOTE:
WHERE THE HMA TRANSITION IS MATCHING
INTO AN EXISTING HMA SIDE ROAD
SURFACE, A MILLED BUTT JOINT SHALL
BE CONSTRUCTED WITHIN THE LIMITS
OF THE TOTAL TRANSITION LENGTH
ON THE LOCAL ROUTE.



FEATHEREDGE DETAIL
SECTION A-A



ENTRANCE DETAIL

FILE NAME =	USER NAME = conoverpj	DESIGNED -	REVISED -	STATE OF ILLINOIS		JOINT DETAILS			RTE.	SECTION	COUNTY	SHEETS	S NO	Ö.
c:\pw_work\pwidot\conoverpj\d0280257\d8	'6f24-sht-details.dgn	DRAWN -	REVISED -						304	(6.4.2)RS-3	JERSEY	52	4'	9
	PLOT SCALE = 100.00000 ' / in.	CHECKED -	REVISED -	DEPARTMENT OF TRANSPORTATION						CONTRACT	T NO.	76F2	24	
PLOT DATE = 3/22/2013		REVISED -		SCALE:	SHEET NO. 1 OF 2 SHEETS	STA.	TO STA.	FED. ROAD DIST.	AID PROJECT			_		