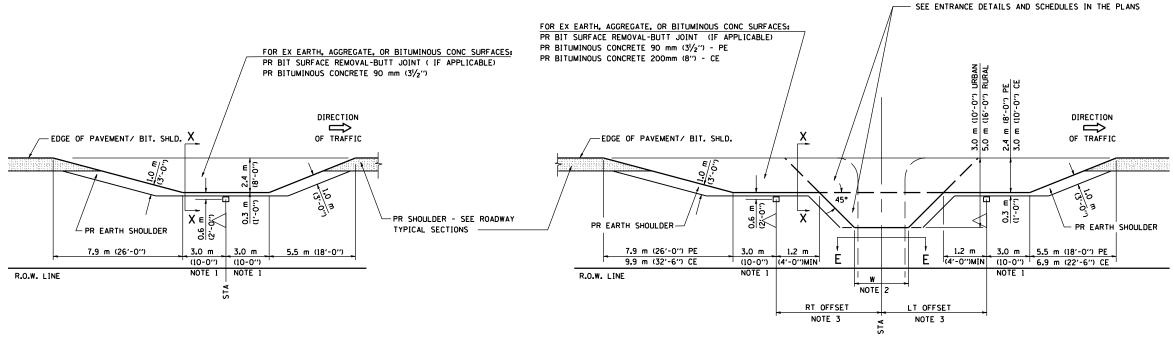
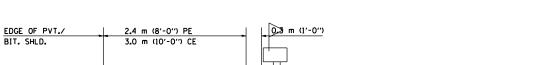
MACOUPIN 231 104 STA. TO STA. FED. ROAD DIST. NO. ILLINOIS FED. AID PROJECT

• FAP 325 & FAP 604 •• 14R# 115RS-2# 116RS-4# 101RS-2

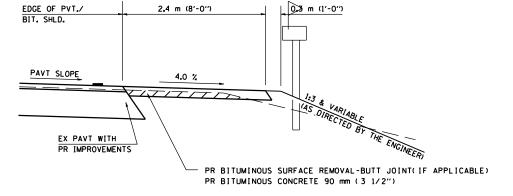
DETAILS OF MAILBOX TURNOUTS



PLAN - MAILBOX TURNOUTS

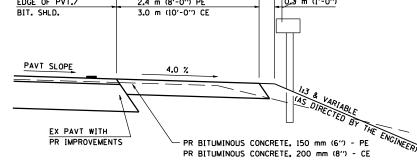


PLAN - COMBINED MAILBOX TURNOUT WITH TRAILING OR LEADING ENTRANCE



SECTION X-X THRU MAILBOX TURNOUT ALSO APPLIES TO MAILBOX TURNOUTS COMBINED WITH EX EARTH, AGGREGATE, OR BITUMINOUS PE & FE

> (DETAIL APPLIES WHEN M.B. TURNOUT DOES NOT EXIST. IF EXISTING, TREAT SAME AS ENTRANCE.)



SECTION X-X THRU MAILBOX TURNOUT COMBINED WITH EX BITUMINOUS CONC & PC CONC PE & CE

> (DETAIL APPLIES WHEN M.B. TURNOUT DOES NOT EXIST. IF EXISTING, TREAT SAME AS ENTRANCE.)

IF MORE THAN ONE MAILBOX IS PRESENT. DIMENSION FROM CENTER OF END MAILBOX.

NOTE 2 FOR ENTRANCE LAYOUT DIMENSIONS AND SECTIONS A-A & E-E REFER TO THE SCHEDULES IN THE PLANS.

NOTE 3 BOTH LT OR RT OFFSETS FOR MAILBOX SHOWN USE OFFSET DIMENSION PER SCHEDULE AND REFER TO LAYOUT SHOWN ON THE PLAN.

> ALL DIMENSIONS ARE IN MILLIMETERS (INCHES) UNLESS OTHERWISE SHOWN.

		OHEET Z OF 4	
REVISIONS		ILLINOIS DEPARTMENT OF TRANSPORTATION	
NAME	DATE		RICT SIX
JCN 2	2/19/03		
JCN 4	/01/04	DETAILS FOR RURAL / URBAN	
		ENTRANCE. MA	AILBOX TURNOUT
		& SID	EROADS
		W / O CONCRETE GUTTER (PPP - PROJECTS)	
		VERT.	
		SCALE: HORIZ.	DRAWN BY CADD
		DATE: FEBRUARY 23, 1999	CHECKED BY JCN