06-16-2017 LETTING ITEM 135

FOR INDEX OF SHEETS, SEE SHEET NO. 2

Ο

Ο

С

С

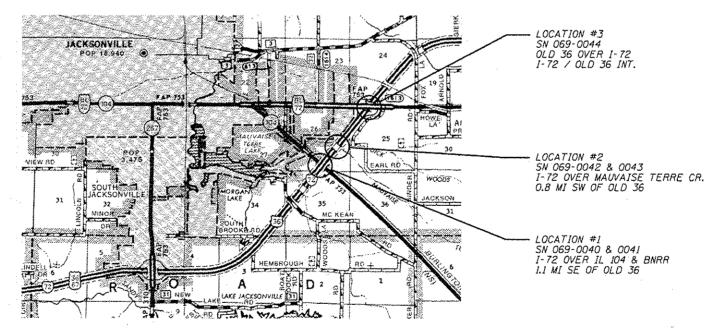
**STATE OF ILLINOIS DEPARTMENT OF TRANSPORTATION DIVISION OF HIGHWAYS** 

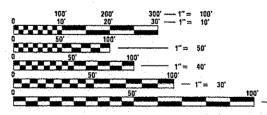
# PROPOSED **CONTRACT MAINTENANCE**

FAI 72 (I-72) SECTION (69-8) BRR (69-9) BRR & BJR-1

**BRIDGE REPAIRS MORGAN COUNTY** 

C-96-052-17





FULL SIZE PLANS HAVE BEEN PREPARED USING STANDARD ENGINEERING SCALES. REDUCED SIZED PLANS WILL NOT CONFORM TO STANDARD SCALES. IN MAKING MEASUREMENTS ON REDUCED PLANS, THE ABOVE SCALES MAY BE USED.


J.U.L.I.E. JOINT UTILITY LOCATION INFORMATION FOR EXCAVATION 1-800-892-0123 OR 811

BRIDGE MAINTENANCE ENGINEER - BRANDON DUDLEY (217) 785-9290


N

**GROSS LENGTH = NA** NET LENGTH = NA

CONTRACT NO. 72J88







## INDEX OF SHEETS

1 COVER SHEET 2 INDEX, STANDARDS, GENERAL NOTES, & SIGNATURES 3 SUMMARY OF QUANTITIES 4-7 BRIDGE PLANS - SN 069-0040 & 0041 8-11 BRIDGE PLANS - SN 069-0042 & 0043 12-15 BRIDGE PLANS - SN 069-0044

### HIGHWAY STANDARDS

000001-06
701001-02
701006-05 701101-05
701106-02 701400-09
701406-11 701422-09
701901-06

### GENERAL NOTES:

USER NAME = dudlaybm J88 - Morgan County substructure repairs\pl		REVISED -	STATE OF ILLINOIS	INDEX OF SHEETS, STANDARDS, GENERAL NOTES,	F.A.I. SECTION	COUNTY TOTAL SHEET NO.
	CHECKED -	REVISED - REVISED -	DEPARTMENT OF TRANSPORTATION	SIGNATURES, & SUMMARY OF QUANTITITES   SCALE: SHEET OF SHEETS STA. TO STA.	72 (69-8)BRR(69-9)BRR&BJR-1 [ILLINOIS FED. AID	NORGAN 15 2 CONTRACT NO. 72J88 PROJECT

STAT DEPARTMENT DIVISION D EXAMINED MARC 1191 Mai EXAMINED Juan ENGIN EXAMINED MAR /ENG

E OF ILLINOIS OF TRANSPORTATION N OF HIGHWAYS DISTRICT 6	
20 23 PD 20 17 Wanyou Engineer of operations	
1 20 17 Aladam NEER OF PROJECT IMPLEMENTATION	
P. Myc. Sineer of Program development	

2.0.249				6-01623-60
				100% STATI
·····			1	
CODE			TOTAL	BRIDGE
NO.	[TEM	UNIT	QUANTITY	MORGAN
	( 1 C/V)	UNT		MURUAN
28100105	STONE RIPRAP. CLASS A3	5Q YD	45	45
50102400	CONCRETE REMOVAL	CU YD	1.4	1.4
50105220	PIPE CULVERT REMOVAL	FOOT	100	100
59300100	CONTROLLED LOW-STRENGTH MATERIAL	CU YD	3	3
60500305	FILLING INLETS	EACH	2	2
60618300	CONCRETE MEDIAN SURFACE, 4 INCH	S0 FT	664	664
67100100	MOBILIZATION	L SUM		
70100320	TRAFFIC CONTROL AND PROTECTION, STANDARD 701422	L SUM	1	1
70100700	TRAFFIC CONTROL AND PROTECTION, STANDARD 701406	L SUM	1	
X4402020	CONCRETE MEDIAN SURFACE REMOVAL	SO FT	664	664
x5030530	FLOOR DRAIN EXTENSIONS	EACH	32	32
Z0001800	APPROACH SLAB REPAIR (PARTIAL DEPTH)	SO YD	4	4
Z0012754	STRUCTURAL REPAIR OF CONCRETE (DEPTH EQUAL TO OR LESS THAN 5 INCHES)	SO FT	680	680
Z0012755	STRUCTURAL REPAIR OF CONCRETE (DEPTH GREATER THAN 5 INCHES)	SO FT	18	18

CODE NO.	ITEM
Z0016200	DECK SLAB REPAIR (PARTIAL)
Z0021908	SILICONE JOINT SEALER, 2"
Z0041895	POLYMER CONCRETE
20048665	RAILROAD PROTECTIVE LIABILITY INSURANCE
	· · · · · · · · · · · · · · · · · · ·
	· · · · · · · · · · · · · · · · · · ·
har	

14

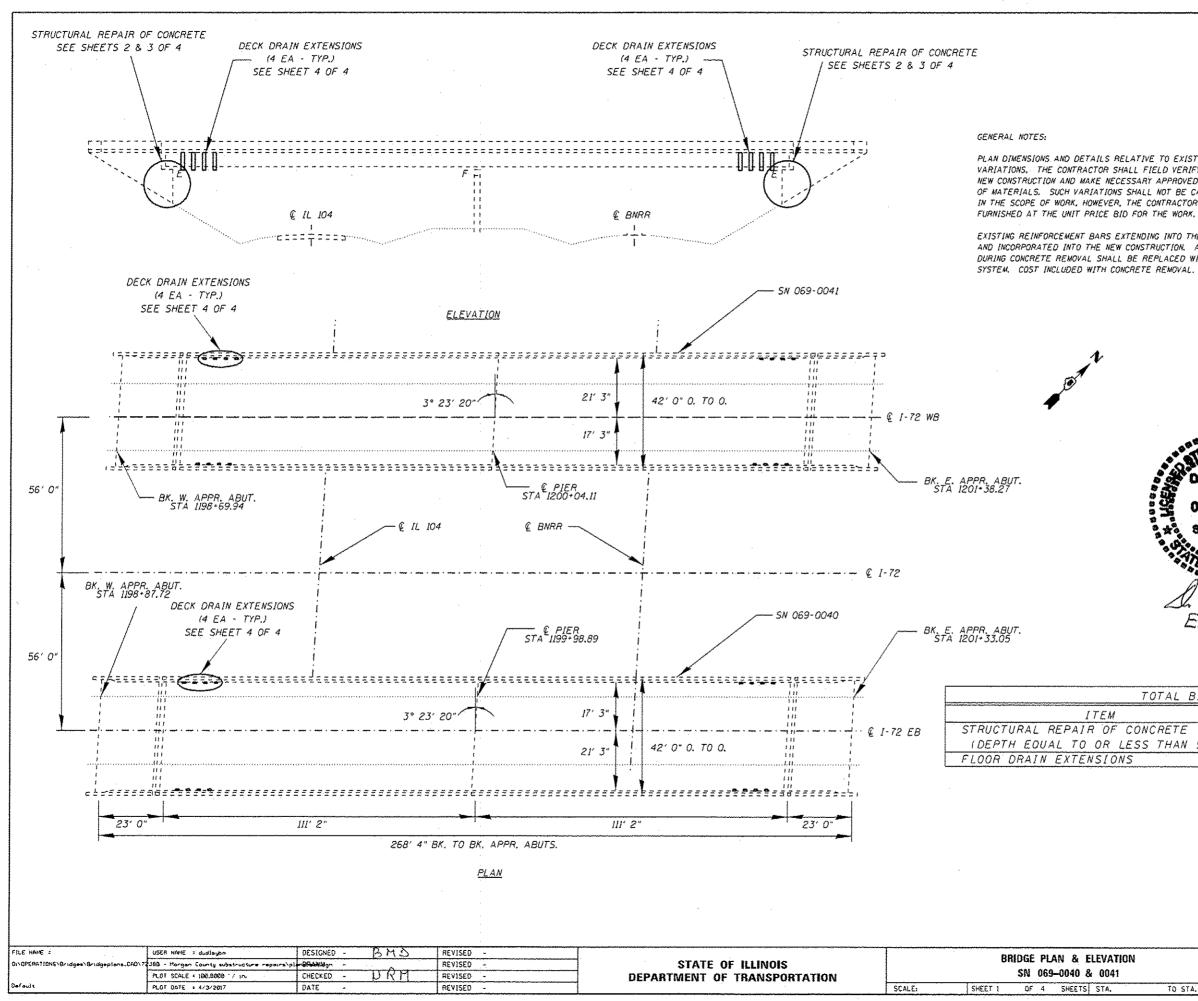
FILE NAME :	USER NAME = dudloybm	DESIGNED -	REVISED -						
0:\OPERATIONS\Bridges\Bridgepla	ins.CAB172.J88 · Morgan County substructure repair	*/plenDifikikilign -	REVISED -	STATE OF ILLINOIS		9	SUMMAR	Y OF QU	ANTITIE
	PLOT SCALE + 100.0000 1/ 10.	CHECKED -	REVISED -	DEPARTMENT OF TRANSPORTATION					
Default	PLOF DATE > 4/3/2017	DATE -	REVISED -		SCALE:	SHEET	OF	SHEETS	STA.
									······································

Ц

			URBAN		
			6-01623-6015		
			100% STATE		
······		Ţ	BRIDGE		
		TOTAL	0014		
		QUANTITY	MORGAN		
			*		
	SO YD	3	3		
	FOOT	232	232		
	CU FT	38	38		
	LSUM	1	ł		
		·			
· · · ·					
·····					
······································			·····		
······					
······································			<u></u>		
······································					
· · · · · · · · · · · · · · · · · ·					
· · · · · · · · · · · · · · · · · · ·	1	1	,,		

NTITIES		F. R	A.I. RTE.	SECTION	COUNTY	TOTAL SHEETS	SHEET NO,
			72	(69-8)8RR(69-9)8RR&BJR-1	MORGAN	15	3
·					CONTRACT	NO. 1	72388
STA.	TO 5T	Δ.		ILLINOIS FED. AN	O PROJECT		

REV



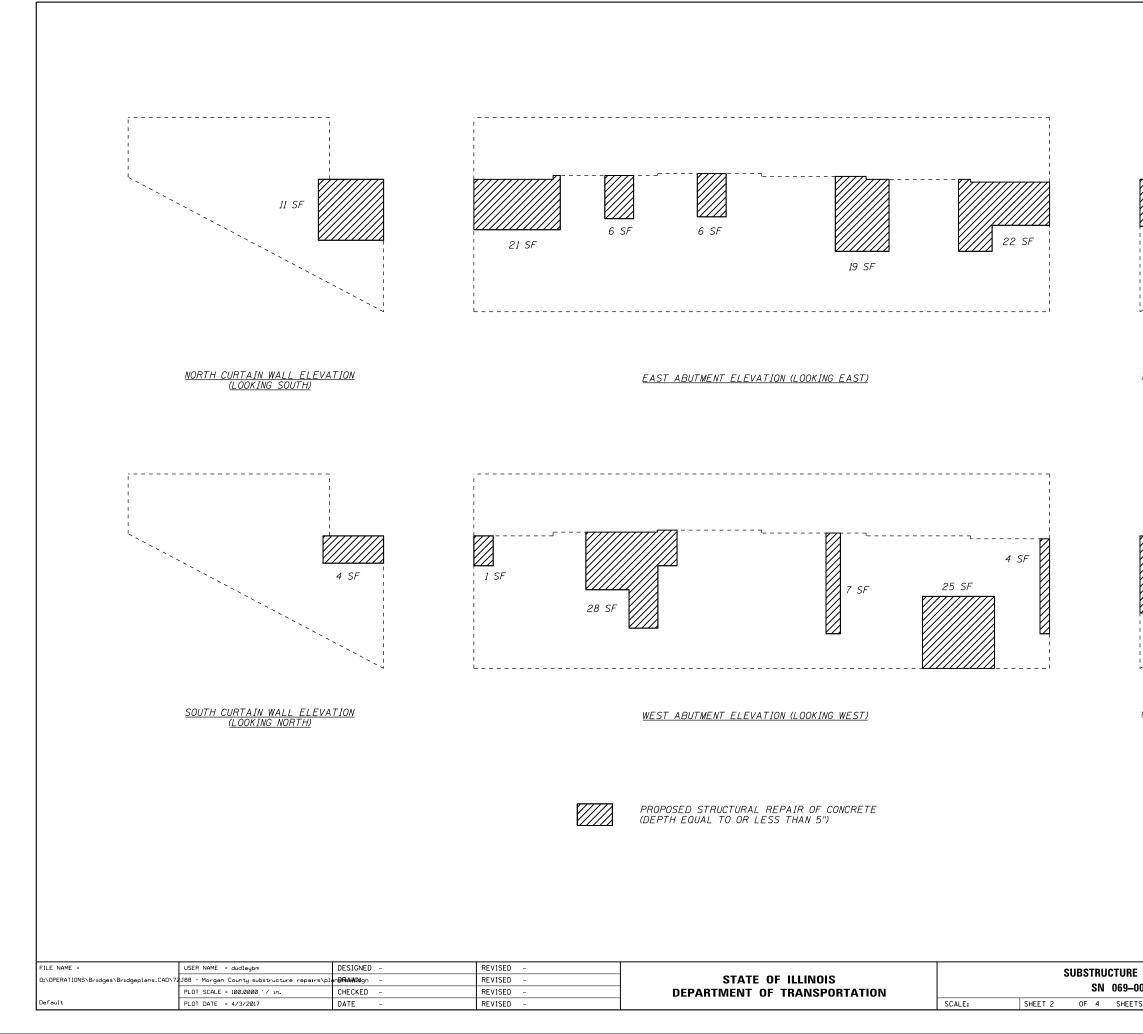
PLAN DIMENSIONS AND DETAILS RELATIVE TO EXISTING PLANS ARE SUBJECT TO NOMINAL CONSTRUCTION VARIATIONS. THE CONTRACTOR SHALL FIELD VERIFY EXISTING DIMENSIONS AND DETAILS AFFECTING NEW CONSTRUCTION AND MAKE NECESSARY APPROVED ADJUSTMENTS PRIOR TO CONSTRUCTION OR ORDERING OF MATERIALS. SUCH VARIATIONS SHALL NOT BE CAUSE FOR ADDITIONAL COMPENSATION FOR A CHANGE IN THE SCOPE OF WORK, HOWEVER, THE CONTRACTOR WILL BE PAID FOR THE QUANTITY ACTUALLY FURNISHED AT THE UNIT PRICE BID FOR THE WORK,

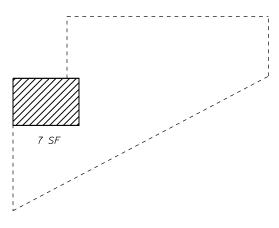
EXISTING REINFORCEMENT BARS EXTENDING INTO THE REMOVAL AREA SHALL BE CLEANED, STRAIGHTENED, AND INCORPORATED INTO THE NEW CONSTRUCTION. ANY REINFORCEMENT BARS THAT ARE DAMAGED DURING CONCRETE REMOVAL SHALL BE REPLACED WITH AN APPROVED BAR SPLICER OR ANCHORAGE SYSTEM. COST INCLUDED WITH CONCRETE REMOVAL.



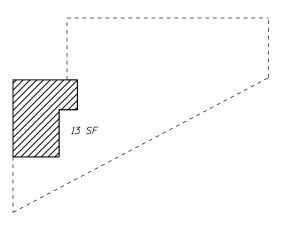
······································	···· ·	
TOTAL BILL OF	MATERIAL	
E M	UNIT	QUANTITY
OF CONCRETE	SQ. FT.	266
R LESS THAN 5")		
IONS	EACH	32

ATION		F.A.I. RTE,	SECTION	COUNTY	TOTAL	SHEET			
041		72	(69-8)BRR(69-9)8RR&8JR-1	MORGAN	15	4			
				CONTRACT	NO.	72J88			
A.	TO STA.		ILLINDIS FED. AND PROJECT						



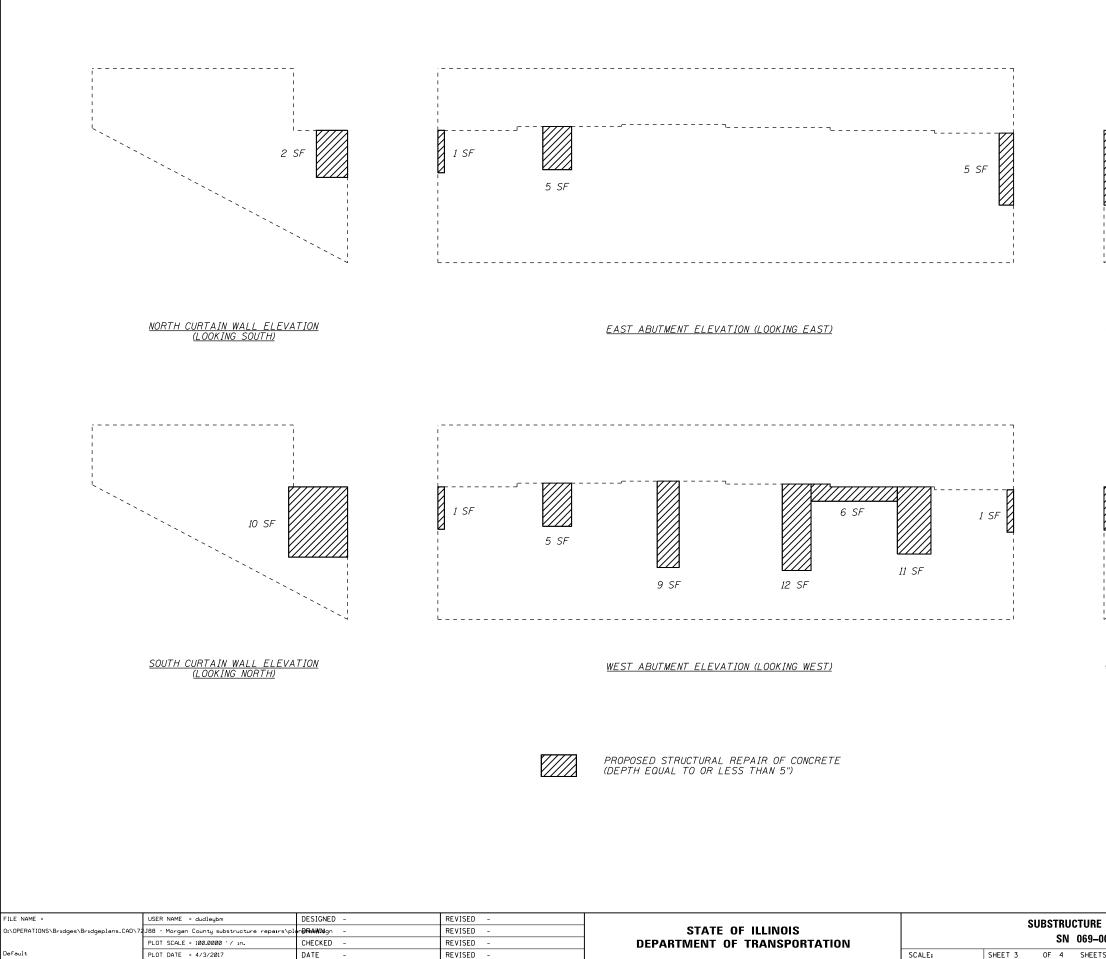


#### SOUTH CURTAIN WALL ELEVATION (LOOKING NORTH)

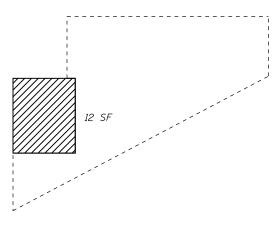


NORTH CURTAIN WALL ELEVATION (LOOKING SOUTH)

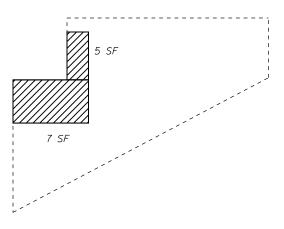
REPAIRS 1040		F.A.I. RTE.	SECTION	COUNTY	TOTAL SHEETS	SHEET NO.	
		72	(69-8)BRR(69-9)BRR&BJR-1	MORGAN	15	5	
				CONTRACT	T NO. 7	72J88	
S STA.	TO STA.		ILLINOIS FED. AID PROJECT				



SN 069-00 SHEET 3 OF 4 SHEETS

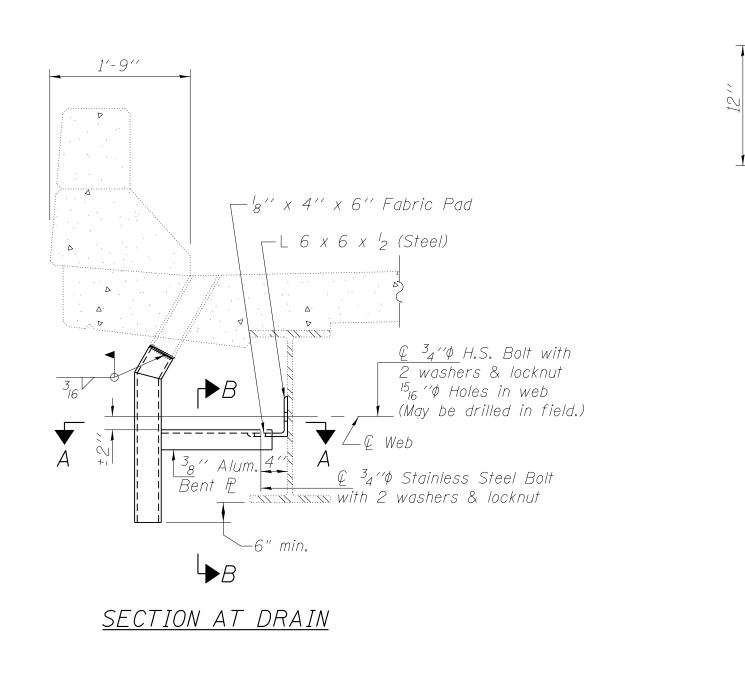


# SOUTH CURTAIN WALL ELEVATION (LOOKING NORTH)

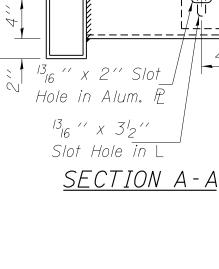


NORTH CURTAIN WALL ELEVATION (LOOKING SOUTH)

REPAIRS 0041		F.A.I. RTE.	SECTION	COUNTY	TOTAL SHEETS	SHEET NO.	
		72	(69-8)BRR(69-9)BRR&BJR-1	MORGAN	15	6	
				CONTRACT	T NO. 7	72J88	
S STA.	TO STA.		ILLINOIS FED. AID PROJECT				



FILE NAME =	USER NAME = dudleybm	DESIGNED -	REVISED -			FLOOR DRAIN EXTENSION DETAIL	F. R	A.I. SECTION	COUN	TY TOTAL SHEET SHEETS NO.
0:\OPERATIONS\Bridges\Bridgeplans_CAD\72	J88 - Morgan County substructure repairs\pla	nBRAWNgn -	REVISED -	STATE OF ILLINOIS				72 (69-8)BRR(69-9)BRR&	JR-1 MORG	AN 15 7
	PLOT SCALE = 100.0000 '/ in.	CHECKED -	REVISED -	DEPARTMENT OF TRANSPORTATION		SN 069-0040 & 0041		-	CONT	RACT NO. 72J88
Default	PLOT DATE = 4/3/2017	DATE -	REVISED -		SCALE:	SHEET 4 OF 4 SHEETS STA. TO	) STA.	ILLINOIS	FED. AID PROJECT	

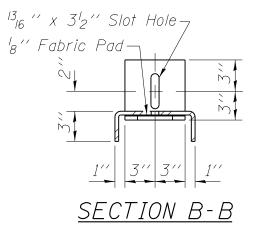


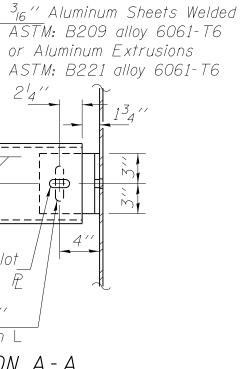
4′

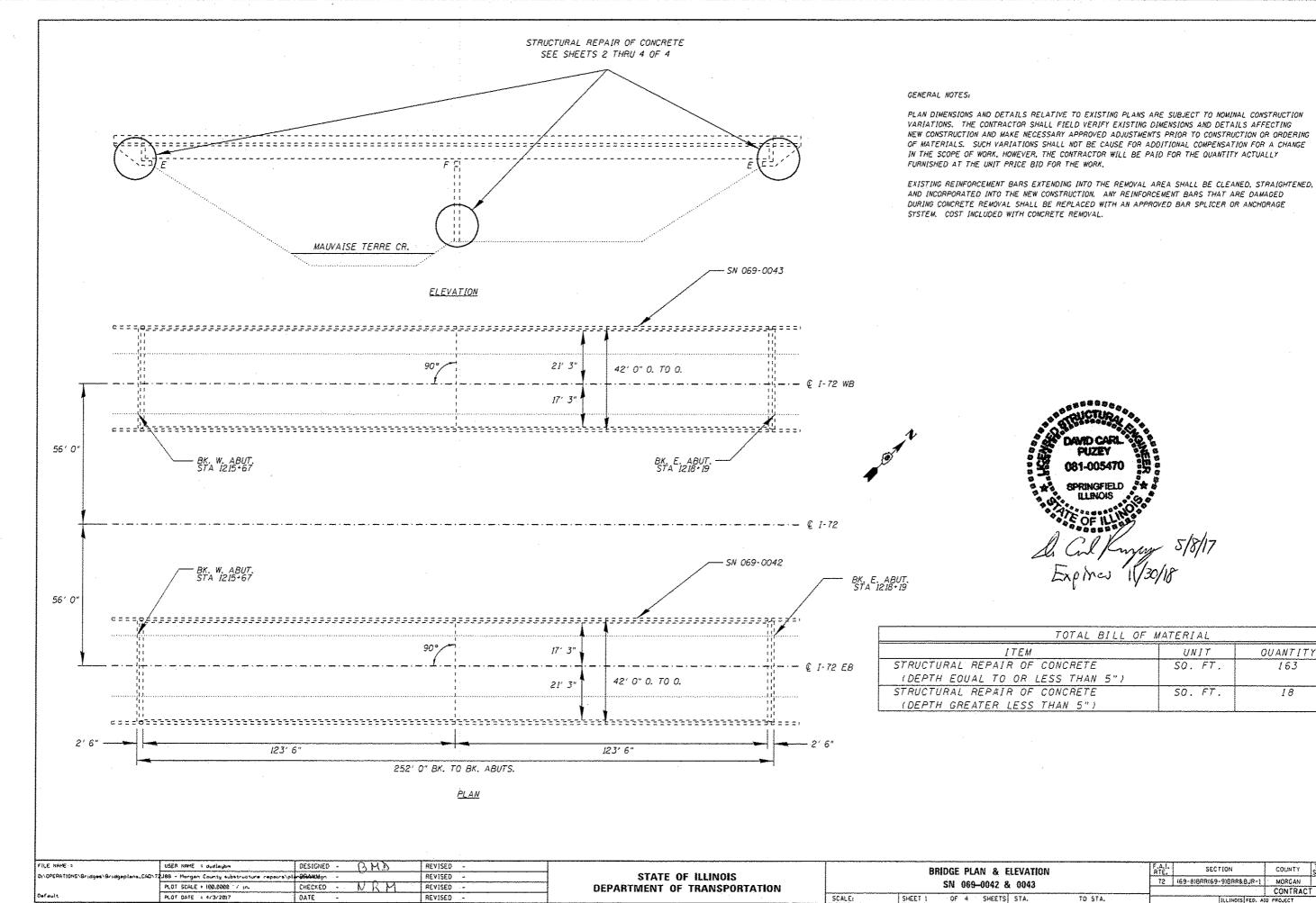
 $\hat{\sim}$ 

: 1

4

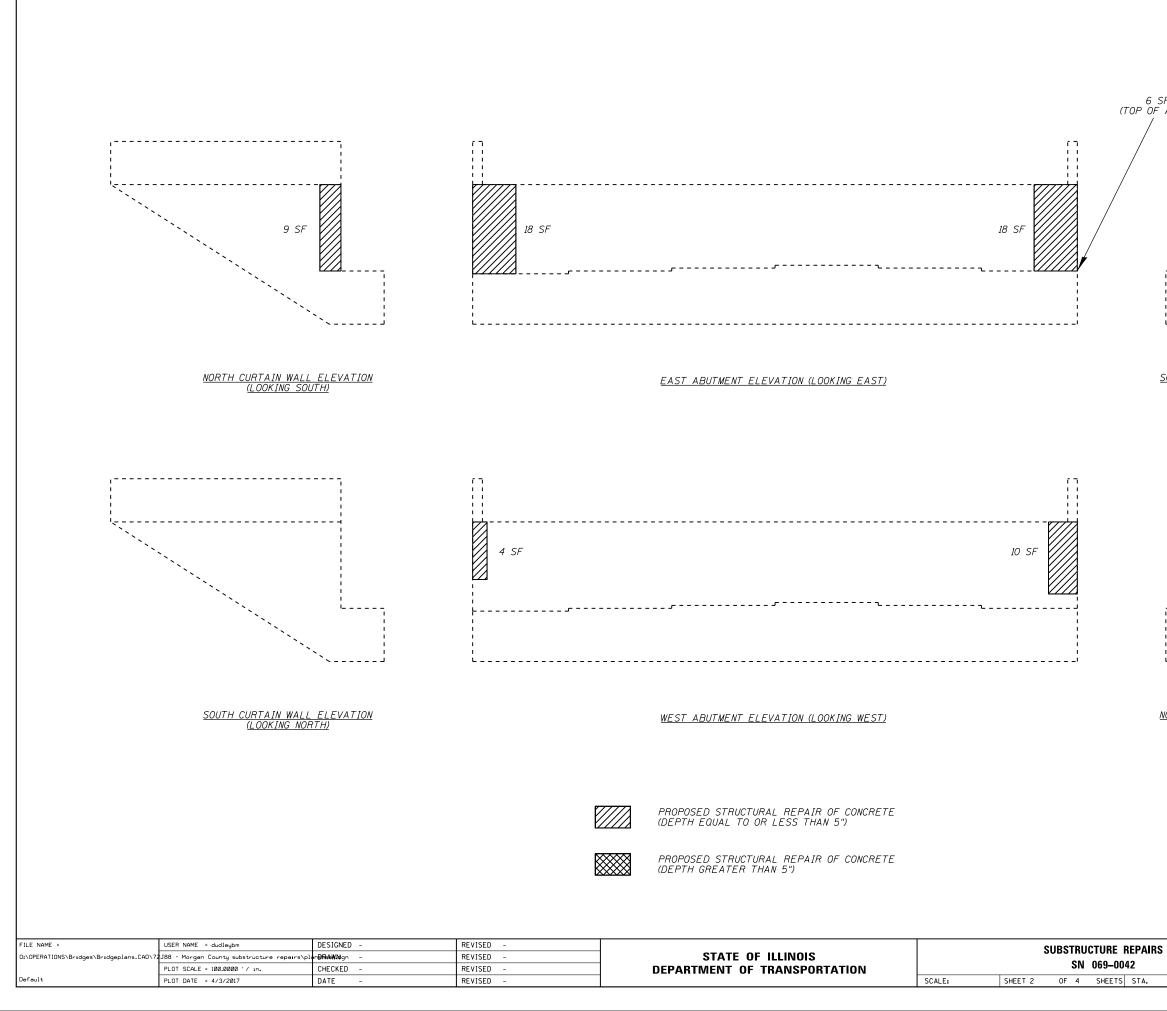


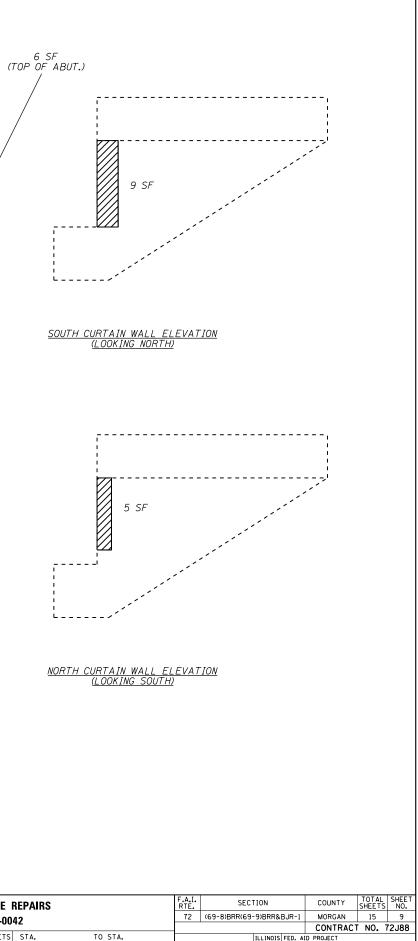





TOTAL BILL OF	MATERIAL	······································
M	UNIT	OUANTITY
OF CONCRETE R LESS THAN 5")	SQ. FT.	163
OF CONCRETE SS THAN 5")	SO. FT.	18

VATION	F.A.I. RTE.	SECTION	COUNTY	TOTAL	SHEET NO.			
043	72	(69-8)8RR(69-9)8RR&8JR-1	MORGAN	15	8			
			CONTRAC	T NO.	72,188			
TA. TO STA.		ILLINOIS FED. ATO PROJECT						





ILLINOIS FED. AID PROJECT

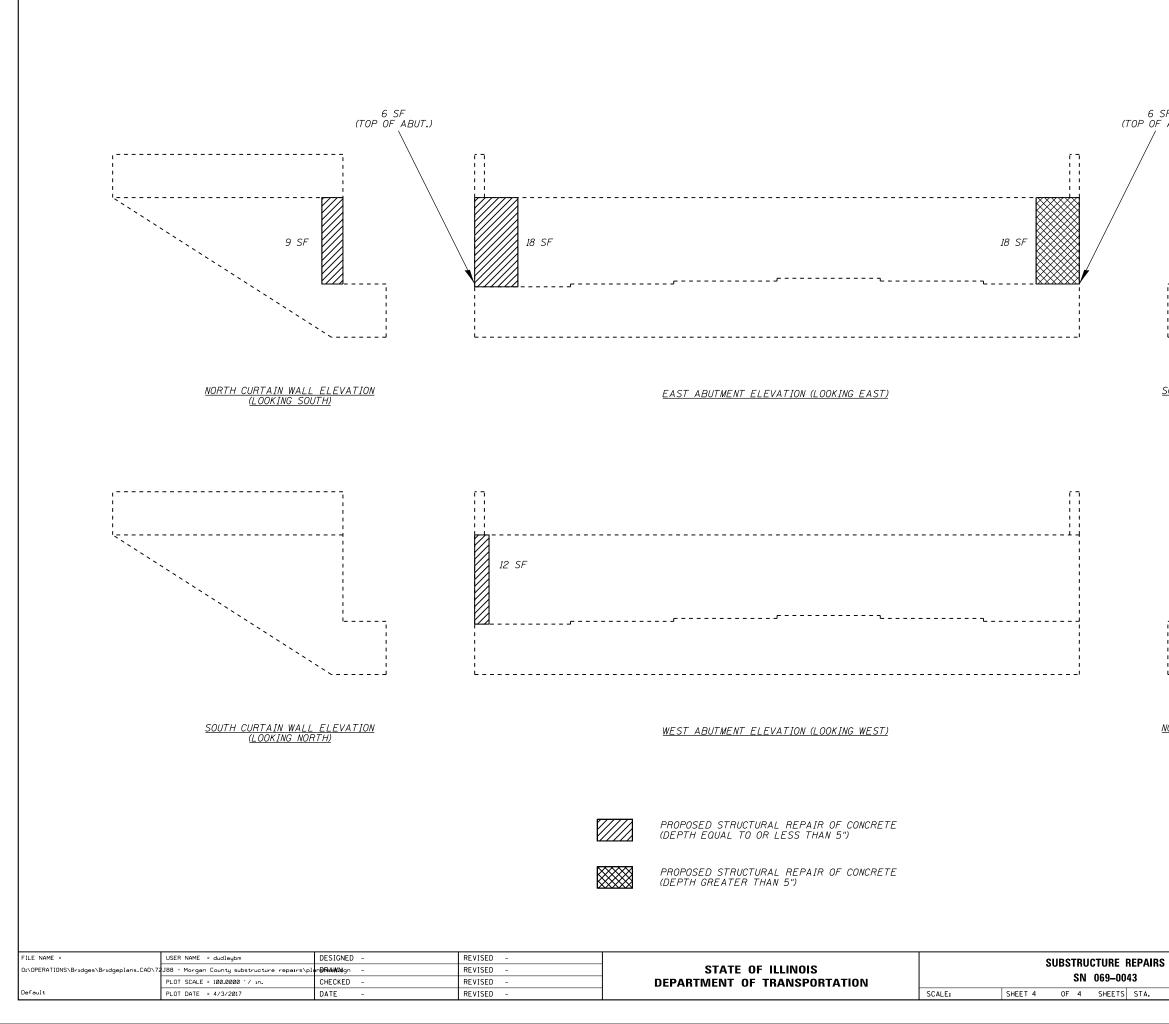


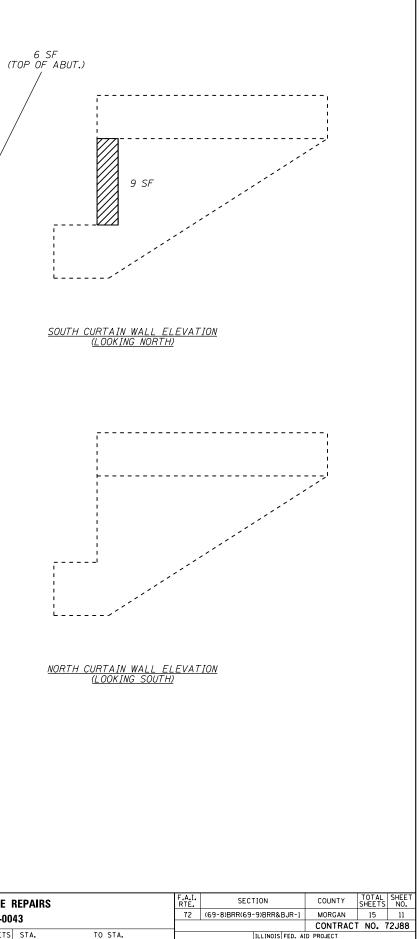


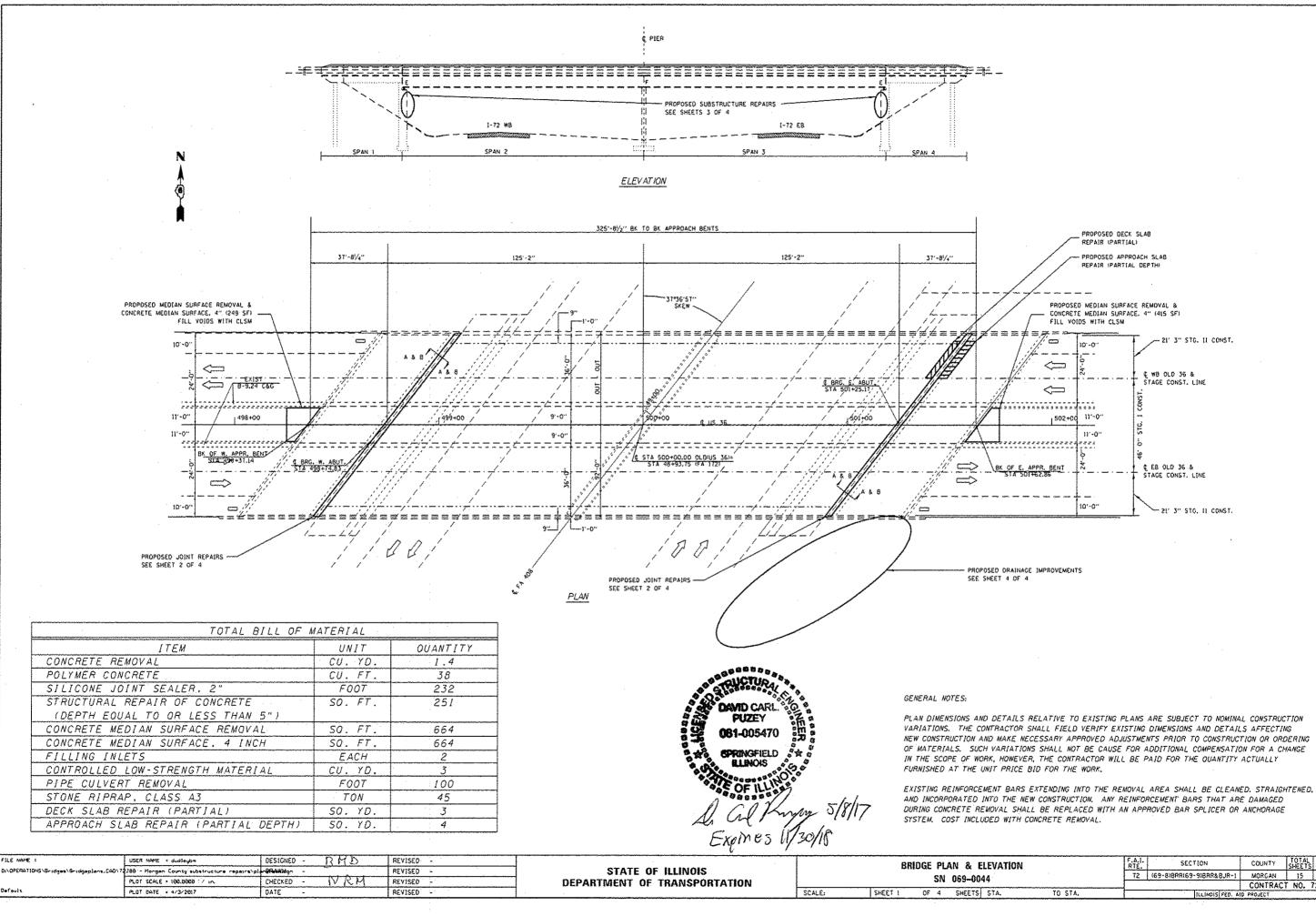
PROPOSED STRUCTURAL REPAIR OF CONCRETE (DEPTH EQUAL TO OR LESS THAN 5")

PROPOSED STRUCTURAL REPAIR OF CONCRETE<br/>(DEPTH GREATER THAN 5")

E REPAIRS		F.A.I. RTE	SECTION	COUNTY	TOTAL SHEETS	SHEET NO.			
		72 (69-8)BRR(69-9)BRR			MORGAN	15	10		
		_		CONTRACT	T NO. 7	'2J88			
TS	STA.	TO STA.	ILLINOIS FED. AID PROJECT						

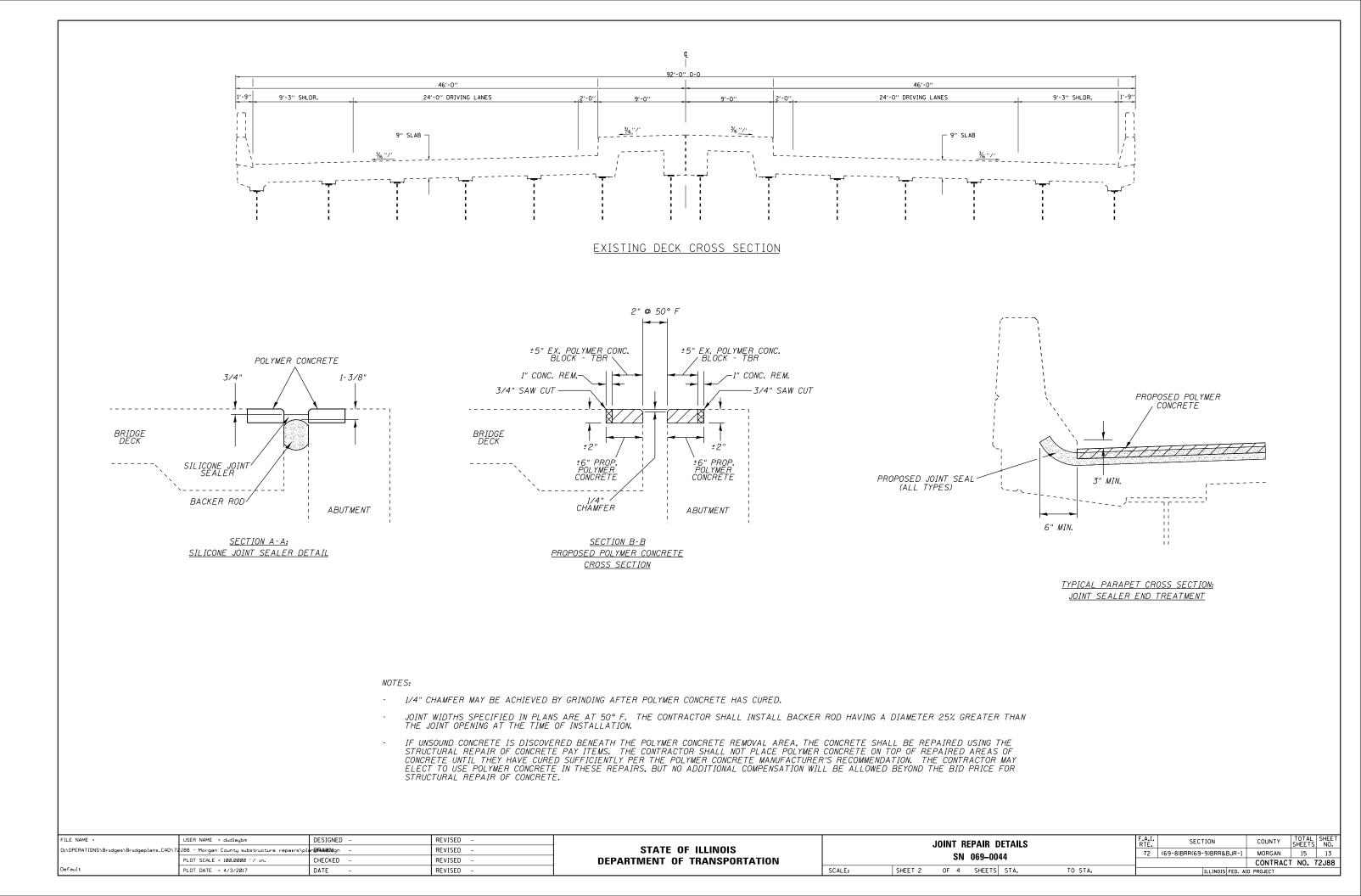


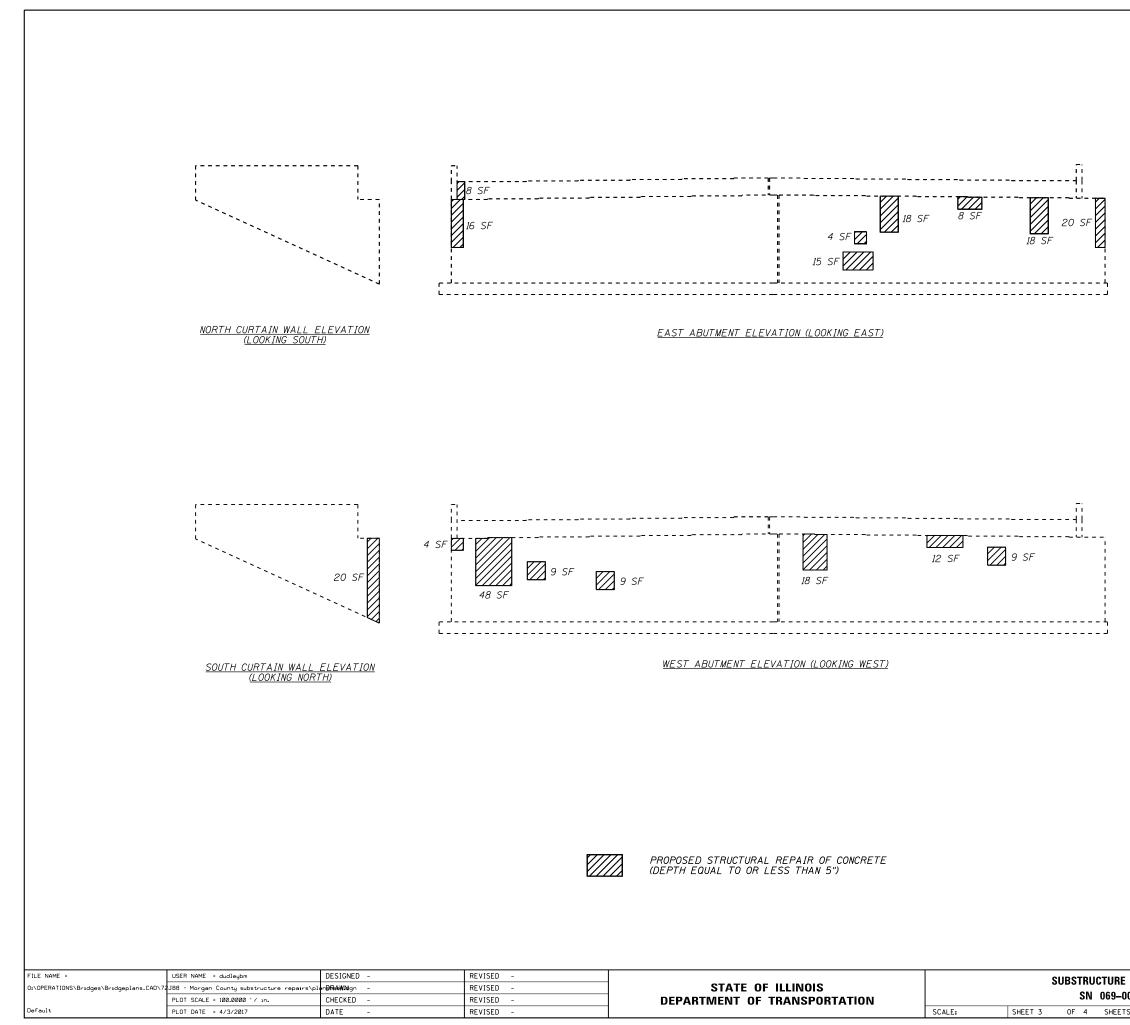


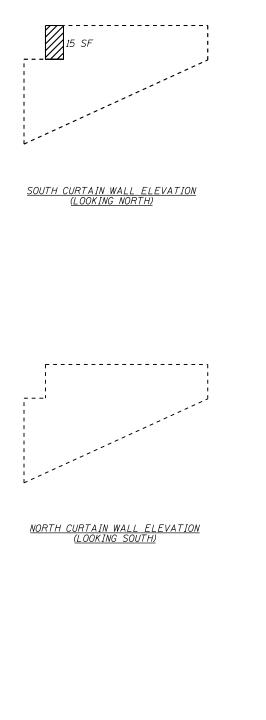


Defoult


ATION		F.A.I. RTE.	SECTION	COUNTY	SHEETS	SHEET NO.
		72	(69-8)BRR(69-9)BRR&BJR-1	MORGAN	15	12
				CONTRAC	T NO. T	2,188
ι.	O STA.		ILLINDIS FED. AT	O PROJECT		







E REPAIRS 0044		F.A.I. RTE.	SECTION	COUNTY TOTAL SHEETS		SHEET NO.				
		72	(69-8)BRR(69-9)BRR&BJR-1	MORGAN	15	14				
		_		CONTRAC	T NO. 7	72J88				
TS	STA.	TO STA.		ILLINOIS FED. AID PROJECT						



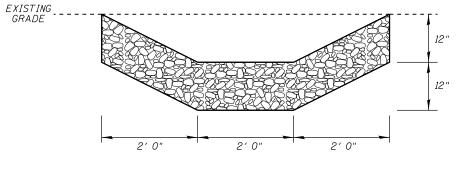
#### GENERAL NOTES:

- 1. THE EXACT EXISTING PIPE ALIGNMENT AND OUTLET LOCATION COULD NOT BE VERIFIED. THE PIPE IS VISIBLE IN A SINKHOLE HALFWAY UP THE EXISTING SLOPE AND THE EXISTING ALIGNMENT WAS APPROXIMATED BASED ON SITE CONDITIONS. THE DEPTH OF THE EXISTING PIPE IS ESTIMATED TO BE ±3'. MINOR DEVIATIONS FROM EXISTING INFORMATION SHOWN SHALL NOT BE CAUSE FOR ADDITIONAL COMPENSATION.
- 2. ALL EXCAVATION FOR RIPRAP PLACEMENT SHALL BE CONSIDERED INCIDENTAL AND SHALL NOT BE MEASURED FOR PAYMENT SEPARATELY. EXCAVATED MATERIAL MAY BE USED TO BACKFILL VOIDS RESULTING FROM REMOVAL OF THE EXISTING CMP. ANY SURPLUS EXCAVATED MATERIAL SHALL BE DISPOSED OF. COSTS ASSOCIATED WITH MATERIAL DISPOSAL SHALL BE INCLUDED IN THE BID PRICE FOR STONE RIPRAP, CLASS A3.
- 3. ANY BRUSH OR STUMP REMOVAL NECESSARY FOR CONSTRUCTION OF RIPRAP AREAS SHALL BE CONSIDERED INCIDENTAL TO RIPRAP PLACEMENT AND SHALL NOT BE MEASURED FOR PAYMENT SEPARATELY.
- 4. FILLING OF INLETS SHALL BE PER SPECIAL PROVISION.
- 5. ALL DISTURBED AREAS SHALL BE SEEDED PER SECTION 250 OF THE STANDARD SPECIFICATIONS. CLASS 2 SEED MIX SHALL BE USED. ALL WORK AND MATERIALS ASSOCIATED WITH THIS NOTE SHALL BE CONSIDERED INCIDENTAL TO THE STONE RIPRAP, CLASS A3 PAY ITEM AND SHALL NOT BE MEASURED FOR PAYMENT SEPARATELY.

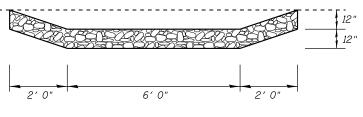
BILL OF MATERIA	4 L	
ITEM	UNIT	QUANTITY
FILLING INLETS	EACH	2
CONTROLLED LOW-STRENGTH MATERIAL	CU YD	3
PIPE CULVERT REMOVAL	FOOT	100
STONE RIPRAP, CLASS A3	TON	45

EXISTING GRADE

FILE NAME =	USER NAME = dudleybm	DESIGNED -	REVISED -			SLOPE REPAIRS		F.A.I. SECTION	COUNTY	TOTAL SHEE SHEETS NO.
O:\OPERATIONS\Bridges\Bridgeplans_CAD\7	J88 - Morgan County substructure repairs\pl	nBRAWNign -	REVISED -	STATE OF ILLINOIS				72 (69-8)BRR(69-9)BRR&BJR-1	MORGAN	15 15
	PLOT SCALE = 100.0000 ' / in.	CHECKED -	REVISED -	DEPARTMENT OF TRANSPORTATION		SN 069–0044				T NO. 72J88
Default	PLOT DATE = 4/3/2017	DATE -	REVISED -		SCALE:	SHEET 4 OF 4 SHEETS STA.	TO STA.	ILLINOIS FED. A	AID PROJECT	



<u>SECTION C-C</u>



<u>SECTION D-D</u>