06-16-2017 LETTING ITEM 136

FOR INDEX OF SHEETS, SEE SHEET NO. 2

С

С

С

С

STATE OF ILLINOIS

DEPARTMENT OF TRANSPORTATION

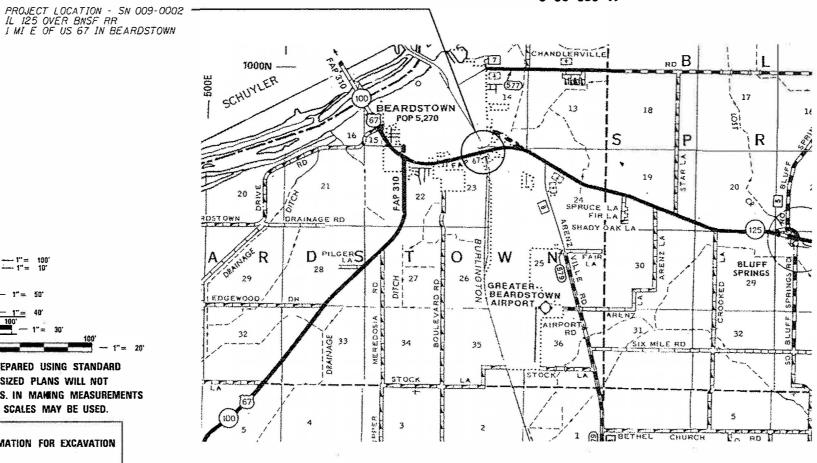
DIVISION OF HIGHWAYS

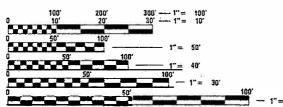
PROPOSED CONTRACT MAINTENANCE

FAP 67 (IL 125) SECTION (86) BJR-1

BRIDGE JOINT REPAIRS CASS COUNTY

C-96-053-17





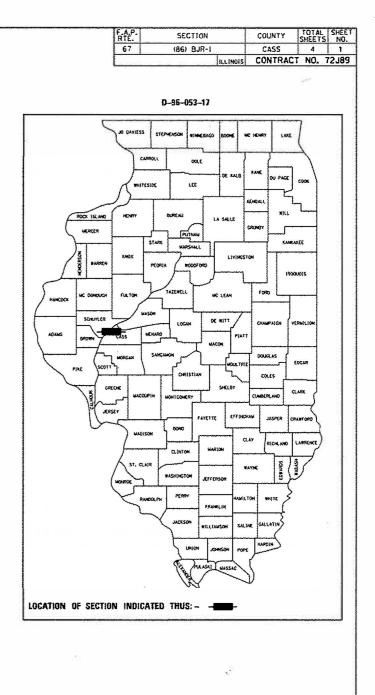
FULL SIZE PLANS HAVE BEEN PREPARED USING STANDARD ENGINEERING SCALES. REDUCED SIZED PLANS WILL NOT CONFORM TO STANDARD SCALES. IN MAKING MEASUREMENTS ON REDUCED PLANS, THE ABOVE SCALES MAY BE USED.


J.U.L.I.E. JOINT UTILITY LOCATION INFORMATION FOR EXCAVATION 1-800-892-0123 OR 811

BRIDGE MAINTENANCE ENGINEER - BRANDON DUDLEY (217) 785-9290

 $\begin{array}{rcl} \text{GROSS LENGTH} &=& 487 \ \text{FT} &=& 0.09 \ \text{MI} \\ \text{NET LENGTH} &=& 487 \ \text{FT} &=& 0.09 \ \text{MI} \end{array}$

CONTRACT NO. 72J89





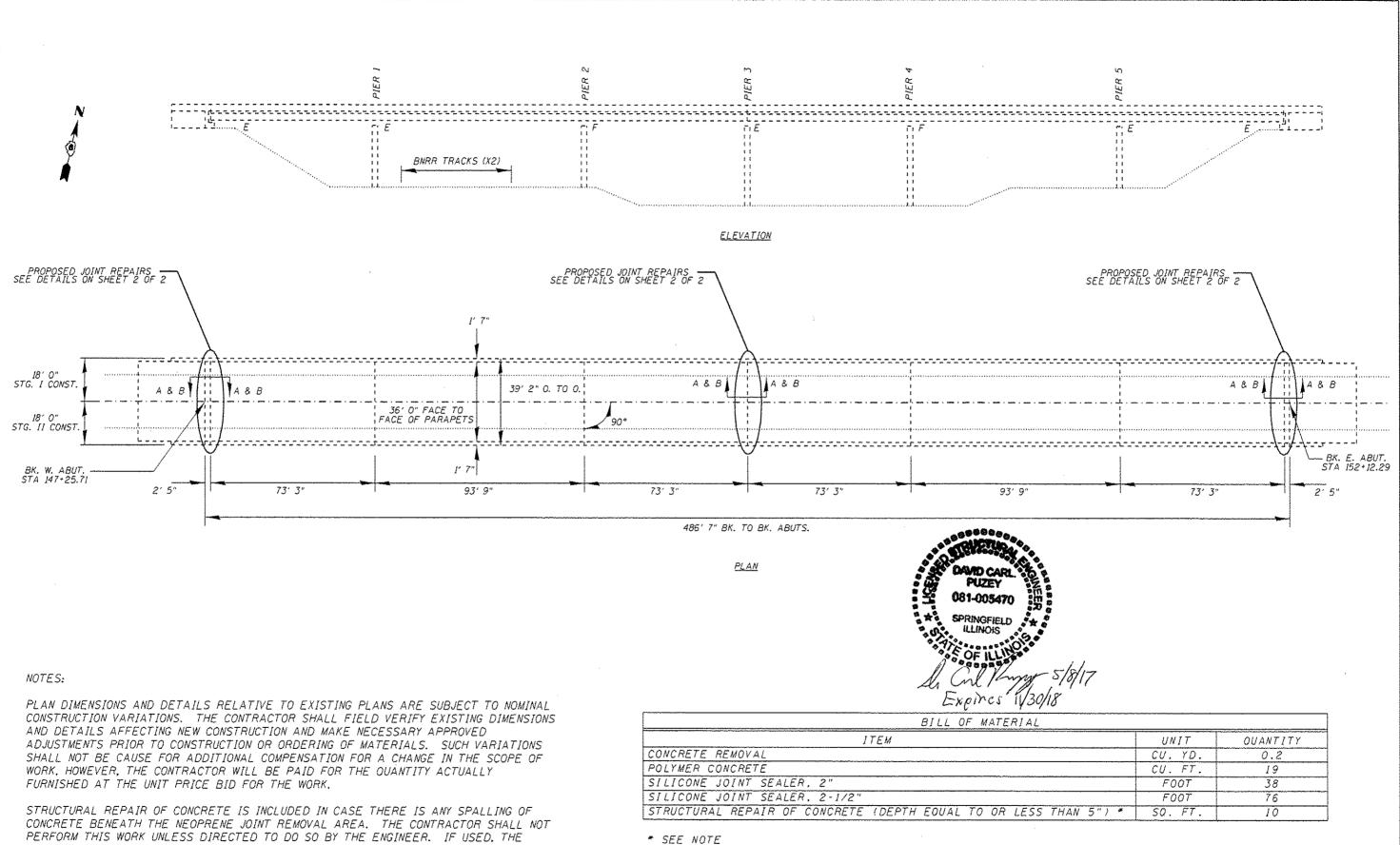
PRINTED BY THE AUTHORITY OF THE STATE OF ILLINOIS

J.		HIGHWAY STANDARDS		
INDEX OF SHEETS 1 COVER SHEET 2 INDEX, STANDARDS, G	ENERAL NOTES, SIGNATURES, & SUMMARY OF QUANTITIES	000001-06 001006 701001-02	CODE NO.	ITEM
3-4 BRIDGE PLANS - SN (009-0002	701006-05 701301-04 701316-11	50102400	CONCRETE REMOVAL
		701901-06	67100100	MOBILIZATION
GENERAL NOTES:			70100100	TRAFFIC CONTROL AND PROTECTION, STANDARD 701
			70106500	TEMPORARY BRIDGE TRAFFIC SIGNALS
			Z0012754	STRUCTURAL REPAIR OF CONCRETE (DEPTH EQUAL T
			20021908	SILICONE JOINT SEALER, 2"
			Z0021912	SILICONE JOINT SEALER, 2.5"
			Z0041895	POLYMER CONCRETE
	[]			
	STATE OF ILLINOIS DEPARTMENT OF TRANSPORTATION		20048665	RAILROAD PROTECTIVE LIABILITY INSURANCE
	DIVISION OF HIGHWAYS			
	DISTRICT 6			
	EXAMINED March 23 20 17			· · ·
	A hul A hul and and			
	ENGINEER OF OPERATIONS			
	Examples March 2B 2017			
	EXAMINED <u>March 28</u> 20 17			
	ENGINEER OF PROJECT IMPLEMENTATION	9	L	
	EXAMINED MARCH 23 20 17			
	And R. Marine			
	ENGINEER OF PROGRAM DEVELOPMENT			
	· · ·			

FILE NAME .	USER NAME · dudicyom	DESIGNED ~	REVISED -		INDE	Y OF SHEF	AT2 21-	NDARDS CE	NERAL NOTES	F.A.P.	SECTION	COUNTY	TOTAL SHEET
0:\OPERATIONS\8ridges\8ridgeplans_CAO\72	189 - 2092002 joints\plansheat.dgn	DRAWN -	REVISED -	STATE OF ILLINOIS	INDEX OF SHEETS, STANDARDS, GENERAL NOTES, SIGNATURES, & SUMMARY OF QUANTITITES		67	(86) BJR-1	CASS	4 2			
	PLOT SCALE + 188.8888 1/ 12	CHECKED -	REVISED -	DEPARTMENT OF TRANSPORTATION					CONTRACT	T NO. 72J89			
Default	PLOT DATE : 4/3/2017	DATE -	REVISED -		SCALE:	SHEET (OF	SHEETS STA,	TO STA.		ILLINOIS FED. AT	O PROJECT	

		<u> </u>	
			0-01623-6017
		URBAN	100% STATE "
	UNIT	TOTAL	BRIDGE 0014 CASS

	CU YD	0.2	0.2
·			
	LSUM	1	1
701316	EACH	1	1
	EACH	1	1
IAL TO OR LESS THAN 5 INCHES)	SO FT	10	10
	FOOT	38	38
	FOOT	76	76
	CU FT	19	19
	L SUM	1	1
	·		
je se			
·····			
·			



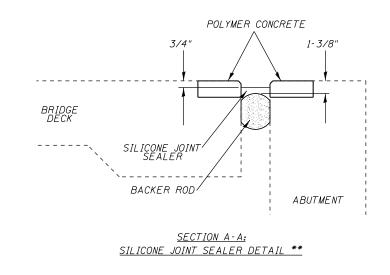
FILE NAME : USER NAME = dud autom DESIGNED -BHP REVISED -GENERAL PLAN AND EL NOPERATIONS NO+ - CAON72189 - 0090002 jointanplansheetd DRAWN REVISED -STATE OF ILLINOIS SN 009-0002 สาก ซ PLOT SCALE . 100.0000 1/ In. CHECKED -REVISED -DEPARTMENT OF TRANSPORTATION PLOT DATE + 4/3/2017 af eui: DATE REVISED -SCALE: SHEET 1 OF 2 SHEETS ST

OUANTITY FOR PAYMENT SHALL BE MEASURED ON THE VERTICAL FACE OF THE SPALLED AREA AT THE END OF THE DECK OR ABUTMENT BACKWALL. THE ENGINEER SHALL NOTE

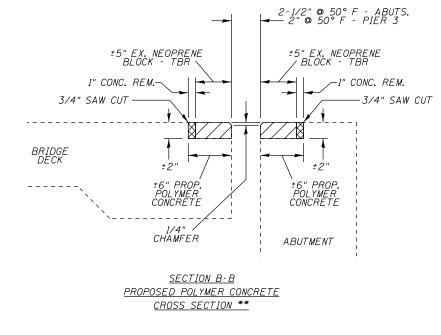
REPAIRED AREAS ON THE AS-BUILT PLANS.

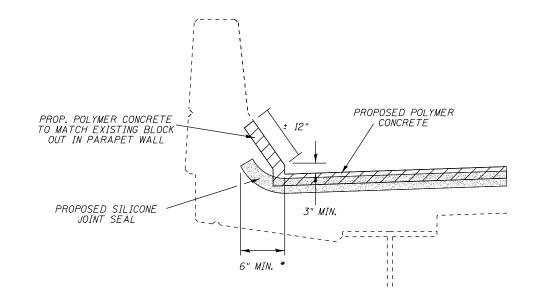
	UNIT	OUANTITY
	CU. YD.	0.2
	CU. FT.	19
	FOOT	38
	FÖÖT	76
S THAN 5") *	SO. FT.	10

LEVATION		F.A.P. RTE.	SECTION	COUNTY	SHEETS	SHEET NO.					
r -			67	(86) BJR-1	CASS	4	3				
					CONTRAC	T NO.	72,189				
TA.	TO S	TA.		ILLINOIS FED. AID PROJECT							



** BOTH SIDES OF PIER 3 JOINT SIMILAR TO BRIDGE DECK PORTION OF DETAIL





TYPICAL PARAPET CROSS SECTION: JOINT SEALER END TREATMENT

NOTES:

- 1/4" CHAMFER MAY BE ACHIEVED BY GRINDING AFTER POLYMER CONCRETE HAS CURED. -
- REMOVAL OF EXISTING NEOPRENE EXPANSION JOINTS SHALL BE INCLUDED IN THE COST OF CONCRETE REMOVAL. -
- ANY STEEL ANCHORING STUDS ENCOUNTERED IN THE NEOPRENE JOINT REMOVAL AREA SHALL BE CUT OFF FLUSH WITH THE EXISTING CONCRETE, COST TO BE INCLUDED IN THE BID PRICE FOR CONCRETE REMOVAL.
- THE JOINT OPENING AT THE TIME OF INSTALLATION.

FILE NAME =	USER NAME = dudleybm	DESIGNED -	REVISED -			JOINT REPAIR DETAILS		F.A.P.	SECTION	COUNTY	TOTAL SHEET
0:\OPERATIONS\Bridges\Bridgeplans_CAD\7	2J89 - 0090002 joints\plansheet.dgn	DRAWN -	REVISED -	STATE OF ILLINOIS				67	(86) BJR-1	PASE	4 4
	PLOT SCALE = 100.0000 ' / 10.	CHECKED -	REVISED -	DEPARTMENT OF TRANSPORTATION	SN 009-0002				CONTRAC	T NO. 72J89	
Default	PLOT DATE = 4/3/2017	DATE -	REVISED -		SCALE:	SHEET 2 OF 2 SHEETS STA.	TO STA.		ILLINOIS FED.	AID PROJECT	

** BOTH SIDES OF PIER 3 JOINT SIMILAR TO BRIDGE DECK PORTION OF DETAIL

JOINT WIDTHS SPECIFIED IN PLANS ARE AT 50° F. THE CONTRACTOR SHALL INSTALL BACKER ROD HAVING A DIAMETER 25% GREATER THAN