

## STANDARD BAR SPLICER ASSEMBLY

Minimum Lap Lengths							
Bar size to be spliced	Table 1	Table 2	Table 3 Table 4		Table 5	Table 6	
3, 4	1'-5''	1'-11''	2'-1''	2'-4''	2'-7''	2'-11''	
5	1'-9''	2'-5''	2'-7''	2'-11''	3'-3''	3′-8″	
6	2'-1''	2'-11''	3'-1''	3′-6′′	3′-10′′	4'-5''	
7	2'-9''	3′-10′′	4'-2''	4'-8''	5'-2''	5′-10′′	
8	3′-8′′	5′-1′′	5′-5′′	6'-2''	6′-9′′	7'-8''	
9	4'-7''	6′-5′′	6′-10′′	7′-9′′	8'-7''	9′-8′′	

Table 1: Black bar, 0.8 Class C

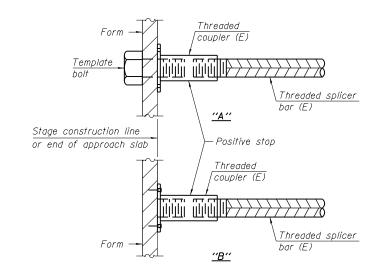
Table 2:Black bar, Top bar lap, 0.8 Class CTable 3:Epoxy bar, 0.8 Class CTable 4:Epoxy bar, Top bar lap, 0.8 Class CTable 5:Epoxy bar, Class C

Table 6: Epoxy bar, Top bar top, Class C

Threaded splicer bar length = min. lap length +  $1_{2}^{\prime\prime}$  + thread length

\* Epoxy not required on Bar Splicer Assembly components used in conjunction with black bars.

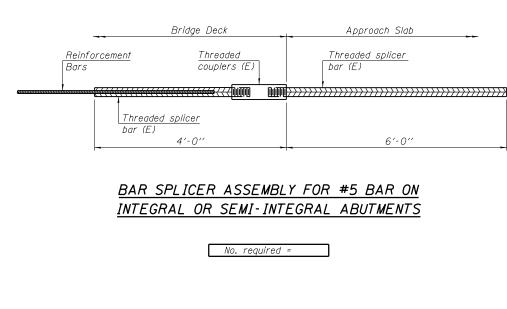
Location	Bar size	No. assemblies required	Table for minimum lap length	
Side Walls	#4	36	1	
Top Slab	#4	50	1	
Bottom Slab	#4	50	1	

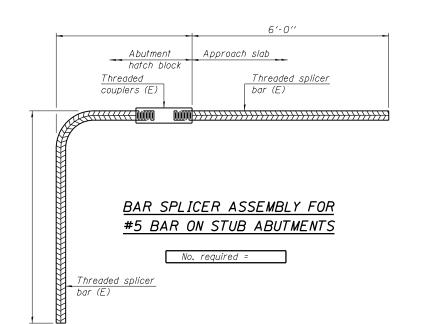


## INSTALLATION AND SETTING METHODS

"A" : Set bar splicer assembly by means of a template bolt. "B" : Set bar splicer assembly by nailing to wood forms or cementing to steel forms.

(E) : Indicates epoxy coating.

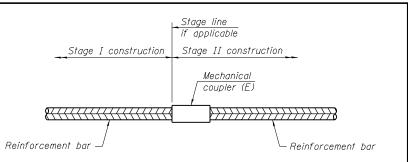




BSD-1

1-27-12
---------

	USER NAME =	DESIGNED - RPW	REVISED		BAR SPLICER ASSEMBLY DETAILS	F.A.P. SECTION	COUNTY TOTAL SHEET
<ul> <li>LIN ENGINEERING,LTD.</li> <li>Consulting Engineers</li> </ul>	FILE NAME =	CHECKED - LMS	REVISED	STATE OF ILLINOIS	STRUCTURE NO. 083–2023	332 (29,30)R-1	SALINE 745 470A
Consulting Engineers Springfield, Illinois	PLOT SCALE =	DRAWN - AJF	REVISED	DEPARTMENT OF TRANSPORTATION			CONTRACT NO. 78077
springhold, million	PLOT DATE =	CHECKED - LMS	REVISED		SHEET NO. 5A OF 7 SHEETS	ILLINOIS FED.	AID PROJECT



## STANDARD MECHANICAL SPLICER

Location	Bar size	No. assemblies required

<u>NOTES</u>

Splicer bars shall be deformed with threaded ends and have a minimum 60 ksi yield strength.

All reinforcement shall be lapped and tied to the splicer bars. Bar splicer assemblies shall be epoxy coated according to the requirements for reinforcement bars. See Section 508 of the Standard Specifications. See approved list of bar splicer assemblies and mechanical splicers for alternatives.