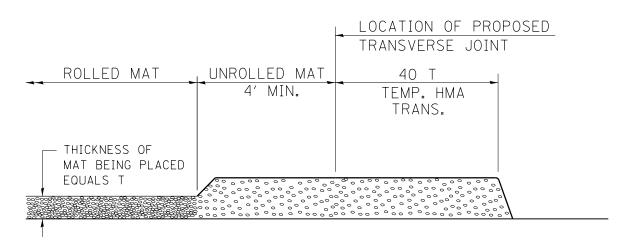
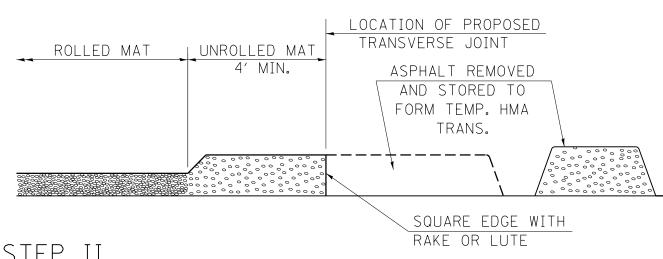
TEMPORARY HOT-MIX ASPHALT TRANSITIONS



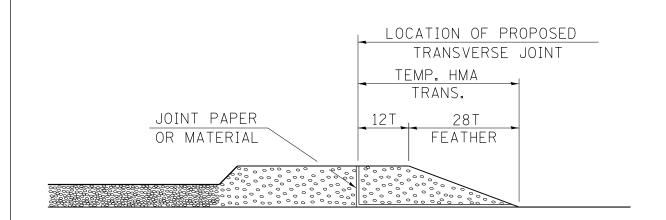
STEP I

- 1. PLACE HOT-MIX ASPHALT MAT, LENGTH 40 TIMES THE THICKNESS OF THE MAT BEING PLACED PAST THE PROPOSED TRANSVERSE JOINT LOCATION USING NORMAL OPERATING PROCEDURES.
- 2. EXTREME CARE SHOULD BE TAKEN TO MAINTAIN ENOUGH MATERIAL IN FRONT OF THE SCREED TO MAINTAIN REQUIRED PAVING DEPTH.



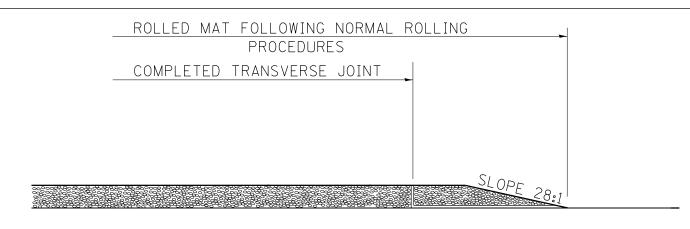
STEP II

- 1. MOVE THE PAVER OUT OF THE WAY AND REMOVE THE ASPHALT FROM THE AREA OF THE PROPOSED TEMPORARY HOT-MIX ASPHALT TRANSITION.
- 2. SQUARE UP THE END OF THE MAT WITH A RAKE OR LUTE.
- 3 NOTE THAT THE MAT WITHIN 4' OF THE END OF JOINT IS NOT TO BE ROLLED AT THIS TIME.



STEP III

- 1. JOINT PAPER OR OTHER PRESELECTED JOINT MATERIAL IS THEN PLACED IN THE CLEARED AREA AND THE EXCESS ASPHALT USED TO HAND FORM A TRANSITION TO THE DIMENSIONS SHOWN ABOVE.
- 2. NOTE THAT IN CONSTRUCTING THE TRANSITION. THE MAT DEPTH IS CONTINUED AS PART OF THE TRANSITION BEFORE FORMING THE FEATHER.



STEP IV

- 1. COMPLETE TEMPORARY TRANSITION BY ROLLING.
- 2. TO RESUME PAVING, AT THE JOINT, REMOVE TEMPORARY TRANSITION AND DISPOSE OF THE MATERIAL ACCORDING TO ART. 202.03 OF THE STD. SPECS. (COST INCLUDED IN THE CONTRACT). REDRAWN 2-15-89
- 3. CONSTRUCTING THE TEMPORARY TRANSITIONS WILL NOT BE PAID FOR SEPARATELY IN ACCORDANCE WITH ARTICLE 406.14 OF THE STANDARD SPECIFICATIONS.

	REVISED	8-16-94
	REVISED	01-09-07
	RESIZED	05-8-08
-26	REVISED	05-16-13

REVISIONS

STD. 9-26 LT

FILE NAME =	USER NAME = mccordkr	DESIGNED -	REVISED -
c:\pw_work\pwidot\mccordkr\d0181440\7819	6-shts.dgn	DRAWN -	REVISED -
	PLOT SCALE = 200.0000 ' / in.	CHECKED -	REVISED -
1	PLOT DATE = 6/5/2014	DATE -	REVISED -

STATE	: OF	F ILLINOIS	
DEPARTMENT	OF	TRANSPORTATION	

TEMP. HOT-MIX ASPHALT		F.A.P RTE.	SECTION	COUNTY	TOTAL SHEET			
TRANSITIONS			780	(6,6-1)RS-2	HARDIN	15		
					CONTRAC	T NO.		
EET NO.	OF	SHEETS	STA.	TO STA.		ILLINOIS FED. AID PROJECT		