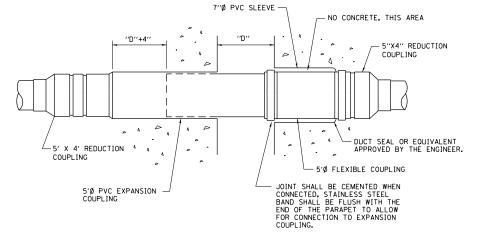
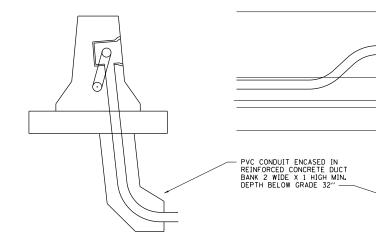
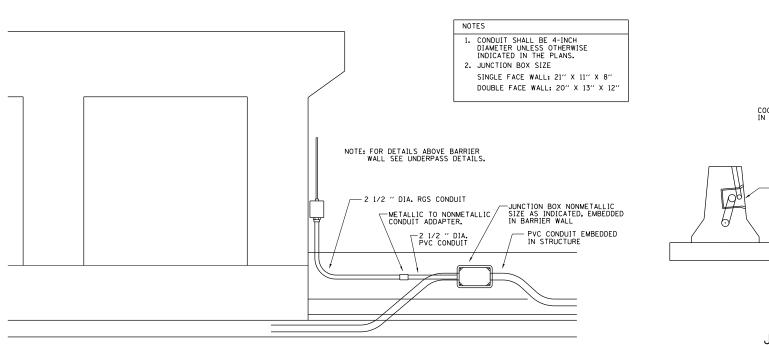
FILE NAME =	USER NAME = mairenade	DESIGNED -	REVISED -		MISCELLANEOUS ELECTRICAL DETAILS, SHEET B	F.A.P. SECTION	COUNTY TOTAL SHEET
D132111-sht-plan.dgn		DRAWN -	REVISED -	STATE OF ILLINOIS	J BOX EMBEDDED IN BARRIER WALL – INSTALLATION OF CONDUIT IN BRIDGE	344 543R-3-RS	DUPAGE 51 37
	PLOT SCALE = 100.0000 '/ in.	CHECKED -	REVISED -	DEPARTMENT OF TRANSPORTATION	PARAPET EXPANSION JOINT - ELECTRIC CONNECTION TO UNDERPASS LIGHTING	BE-703	CONTRACT NO. 60N51
	PLOT DATE = 6/13/2014	DATE - 01-20-2009	REVISED -		SCALE: NONE SHEET NO. 1 OF 1 SHEETS STA. TO STA.	FED. ROAD DIST. NO. 1 ILLINOIS FED.	AID PROJECT

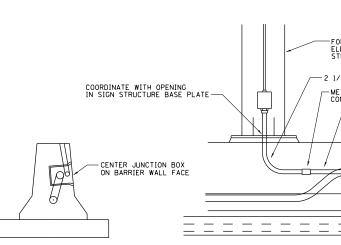




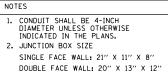


ED - BWD ELECTRIC CONNECTION TO UNDERPASS LIGHTING





-FOR DETAILS ON SIGN SEE ELECTRICAL CONNECTION TO SIGN STRUCTURE DETAIL	
2 1/2 " DIA. RGS CONDUIT -METALLIC TO NONMETALLIC CONDUIT ADDAPTER. -2 1/2 " DIA. PVC CONDUIT -2 1/2 " DIA. -2 1/2 " DIA	EDDED
	NOTES 1. CONDUIT SHALI DIAMETER UNLI INDICATED IN 2. JUNCTION BOX



## ED - SGN JUNCTION BOX EMBEDDED IN BARRIER WALL FOR SIGN LIGHTING

