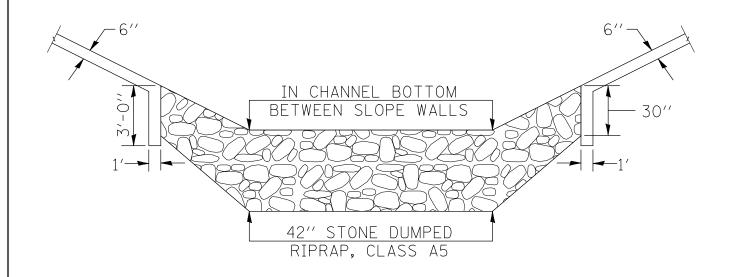
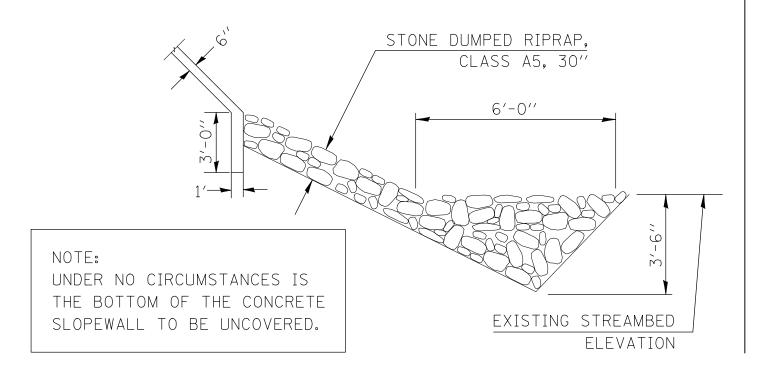
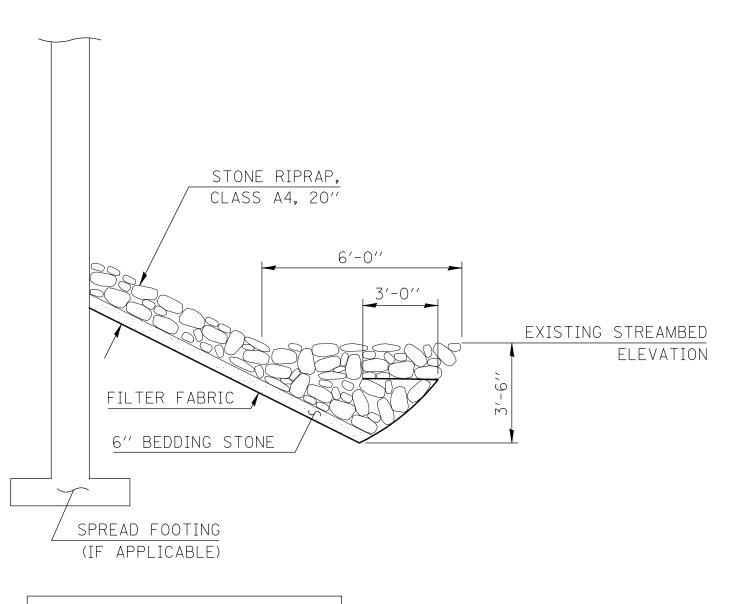
DETAIL FOR RIPRAP BETWEEN SLOPE WALL TOES S.N. 092–0001 & S.N. 092–0002



DETAIL FOR RIPRAP TOE ALONG FLOW LINE S.N. 010-0029 & S.N. 010-0030



DETAIL FOR RIPRAP TOE ALONG THE FLOWLINE AT PIER #2 AND PIER #3 @ S.N. 092-0033



NOTE:
UNDER NO CIRCUMSTANCES
ARE THE BRIDGE PIER OR
ABUTMENT FOOTINGS TO
BE UNCOVERED.

* D5 SCOUR MITIGATION 2009-3

** CHAMPAIGN & VERMILION

FILE NAME =	USER NAME = simsgm	DESIGNED -	ВЈН	REVISED	-
c:\pw_work\PWIDOT\SIMSGM1\d0120266\d570	770-plan.dgn	DRAWN -	GMS	REVISED	-
	PLOT SCALE = 40.0000 '/ IN.	CHECKED -		REVISED	-
	PLOT DATE = 6/26/2009	DATE -		REVISED	-

STATE OF ILLINOIS
DEPARTMENT OF TRANSPORTATION

RIPRAP DETAILS TOE ALONG FLOWLINE					F.A. RTE.	SECTION	COUNTY	TOTAL SHEETS	SHEET NO.	
					VAR.	*	**	22	20	
							CONTRACT	NO.	70770	
	SHEET NO.	0F	SHEETS	STA.	TO STA.	ILLINOIS FED. AID PROJECT				