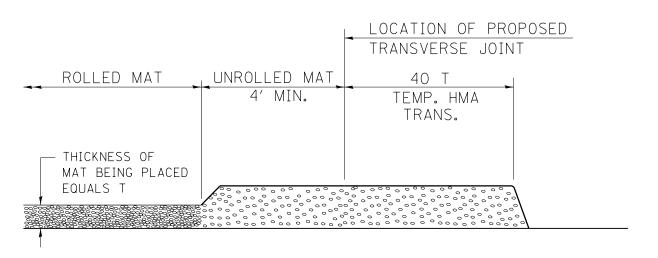
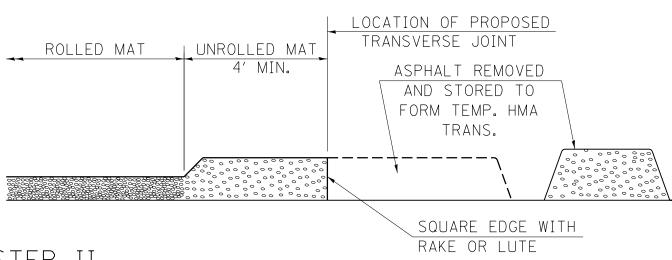
TEMPORARY HOT-MIX ASPHALT TRANSITIONS



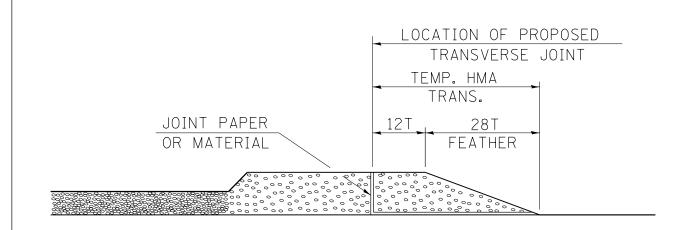
STEP I

- 1. PLACE HOT-MIX ASPHALT MAT, LENGTH 40 TIMES THE THICKNESS OF THE MAT BEING PLACED PAST THE PROPOSED TRANSVERSE JOINT LOCATION USING NORMAL OPERATING PROCEDURES.
- 2. EXTREME CARE SHOULD BE TAKEN TO MAINTAIN ENOUGH MATERIAL IN FRONT OF THE SCREED TO MAINTAIN REQUIRED PAVING DEPTH.



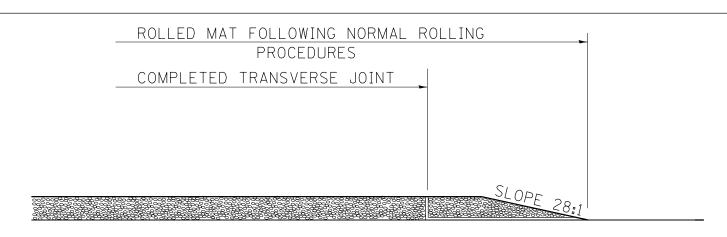
STEP II

- 1. MOVE THE PAVER OUT OF THE WAY AND REMOVE THE ASPHALT FROM THE AREA OF THE PROPOSED TEMPORARY HOT-MIX ASPHALT TRANSITION.
- 2. SQUARE UP THE END OF THE MAT WITH A RAKE OR LUTE.
- 3. NOTE THAT THE MAT WITHIN 4' OF THE END OF JOINT IS NOT TO BE ROLLED AT THIS TIME.



STEP III

- 1. JOINT PAPER OR OTHER PRESELECTED JOINT MATERIAL IS THEN PLACED IN THE CLEARED AREA AND THE EXCESS ASPHALT USED TO HAND FORM A TRANSITION TO THE DIMENSIONS SHOWN ABOVE.
- 2. NOTE THAT IN CONSTRUCTING THE TRANSITION, THE MAT DEPTH IS CONTINUED AS PART OF THE TRANSITION BEFORE FORMING THE FEATHER.



STEP IV

- 1. COMPLETE TEMPORARY TRANSITION BY ROLLING.
- 2. TO RESUME PAVING, AT THE JOINT, REMOVE TEMPORARY TRANSITION AND DISPOSE OF THE MATERIAL ACCORDING TO ART. 202.03 OF THE STD. SPECS. (COST INCLUDED IN THE CONTRACT).
- 3. CONSTRUCTING THE TEMPORARY TRANSITIONS WILL NOT BE PAID FOR SEPARATELY IN ACCORDANCE WITH ARTICLE 406.14 OF THE STANDARD SPECIFICATIONS.

112 1310113									
REDRAWN	2-15-89								
REVISED	8-16-94								
REVISED	01-09-07								
RESIZED	05-8-08								
REVISED	05-16-13								

REVISIONS

STD. 9-26 [REVISED | 05-16-13]

FILE NAME =	USER NAME = mccordkr	DESIGNED -	REVISED -			TEMP. HOT-MIX ASPHALT	RTF	SECTION	COUNTY SHEETS NO.
c:\pw_work\pwidot\mccordkr\d0402536\783	39-sht-plan.dgn	DRAWN -	REVISED -	STATE OF ILLINOIS			885	7RS-3,6RS-7	POPE/HARDIN 28 27
	PLOT SCALE = 198.1019 '/ in.	CHECKED -	REVISED -	DEPARTMENT OF TRANSPORTATION	TRANSITIONS			CONTRACT NO.	
	PLOT DATE = 6/27/2014	DATE -	REVISED -		SCALE:	SHEET NO. OF SHEETS STA. TO STA.		ILLINOIS FED. A	AID PROJECT