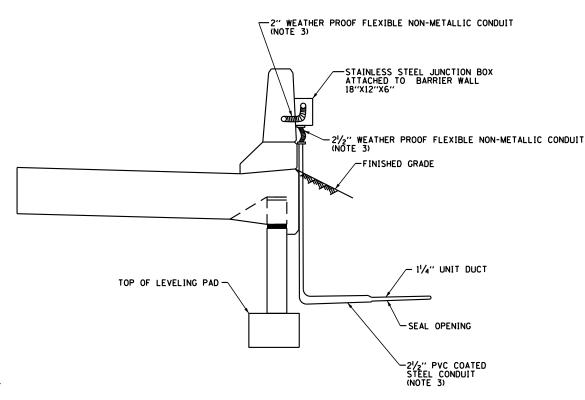


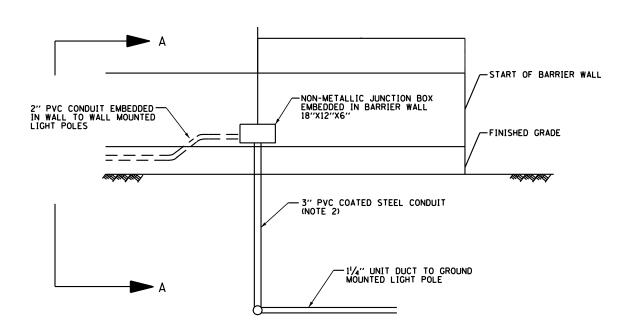
SECTION A-A

NOTES:

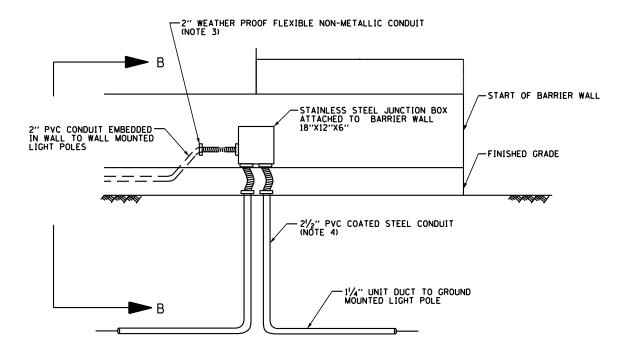
- 1. SEE SHEET L-1 FOR ELECTRICAL SYMBOLS, CALL-OUT SAMPLES, AND ABBREVIATIONS.
- 2. THE 3" COATED CONDUIT SLEEVE SHALL NOT BE MEASURED FOR PAYMENT BUT SHALL BE INCLUDED IN THE COST OF EACH JUNCTION BOX, EMBEDDED IN STRUCTURE,
- 3. ALL CONDUITS WITH THEIR FITTING INCLUDING WEATHER PROOF FLEXIBLE NON-METALLIC CONDUIT PIECE SHALL BE INCIDENTAL ASSOCIATED CONDUIT PAY ITEMS.
- 4. CONTRACTOR SHALL COORDINATE WITH RETAINING WALL CONSTRUCTION FOR EXACT LOCATION OF CONDUIT TRANSITION.



SECTION B-B



JUNCTION BOX EMBEDDED IN BARRIER WALL DETAIL-A



JUNCTION BOX ATTACHED TO BARRIER WALL DETAIL-B

SINGH CONSULTING ENGINEERS www.singhinc.com

USER NAME = kprajapatı	DESIGNED	-	KP	REVISED -
	DRAWN	-	WC/RP	REVISED -
PLOT SCALE = 100.0000 '/ in.	CHECKED	-	GR	REVISED -
PLOT DATE = 6/26/2012	DATE	-	06/15/2012	REVISED -
•				

STATE OF ILLINOIS **DEPARTMENT OF TRANSPORTATION**

U.S. ROUTE 30 AT IL ROUTE 31 CONDUIT TRANSITION DETAILS		SECTION	COUNTY	TOTAL S SHEETS	SHEET NO.
		(10 & 11 VB) R-3	•	507 2	206
CONDOIT TRANSITION DETAILS	• 1	KANE AND KENDALL	CONTRACT NO. 60133		
SCALE: N.T.S. SHEET NO. 12 OF 27 SHEETS STA TO		ILLINOIS FED. AID PROJECT			

TOTAL SHEET NO. 507 206