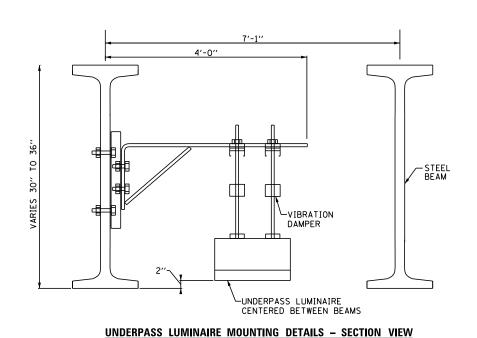
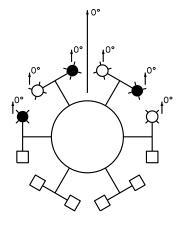


## **UNDERPASS LUMINAIRE MOUNTING DETAILS**

- 1.LIOUID TIGHT FLEXIBLE CONDUIT PIECE WITH THEIR FITTING SHALL BE INCIDENTAL TO UNDERPASS LUMINAIRE PAY ITEMS.
- 2.UNISTRUT CHANNEL SHALL BE CENTERED VERTICALLY ON BEAM AND DRILL HOLES AT 9" EOUAL SPACING FROM CENTER LINE AS SHOWN.

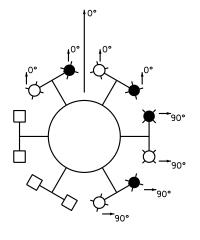


O° - REFERENCE ANGLE PERPENDICULAR TO ROADWAY



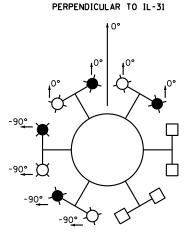
LIGHT TOWER LAYOUT DETAIL TOWERS KFCD3, KFCD4, KFAB1, KFEF6, & KFGH3

O° - REFERENCE ANGLE PERPENDICULAR TO IL-31



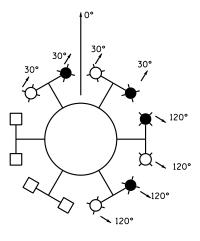
LIGHT TOWER LAYOUT DETAIL TOWER KFAB2

O° - REFERENCE ANGLE



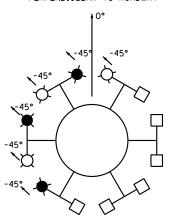
LIGHT TOWER LAYOUT DETAIL TOWER KFGH4

O° - REFERENCE ANGLE PERPENDICULAR TO US 30



LIGHT TOWER LAYOUT DETAIL TOWERS KFCD5

O° - REFERENCE ANGLE PERPENDICULAR TO ROADWAY



LIGHT TOWER LAYOUT DETAIL TOWERS KFEF5

- LUMINAIRE RED PHASE
- LUMINAIRE BLACK PHASE
- COUNTER WEIGHT
- C CCTV CAMERA

- ARROWS AT THE LUMINAIRES REPRESENT THE ORIENTATION OF THE LUMINAIRE OPTICS.
- ALL GIVEN ANGLES ARE WITH RESPECT TO THE REFERENCE ANGLE PERPENDICULAR TO THE ROADWAY AT THE LOCATION SHOWN ON THE PLANS.

HIGH MAST LUMINAIRE ORIENTATION DETAILS

**STATE OF ILLINOIS** 

U.S. ROUTE 30 AT IL ROUTE 31 UNDERPASS LUMINAIRE MOUNTING AND HIGH MAST LUMINAIRE ORIENTATION DETAIL 349 SCALE: N.T.S. SHEET NO. 13 OF 27 SHEETS STA. ---- TO STA. ----

SECTION COUNTY 507 207 (10 & 11 VB) R-3 CONTRACT NO. 60133 KANE AND KENDALL ILLINOIS FED. AID PROJECT

CONSULTING ENGINEERS www.singhinc.com

REVISED DESIGNED - KP USER NAME = kprajapati DRAWN - WC/RP REVISED PLOT SCALE = 200.0000 '/ in. CHECKED - GR REVISED REVISED PLOT DATE = 6/26/2012 DATE - 06/15/2012

**DEPARTMENT OF TRANSPORTATION**