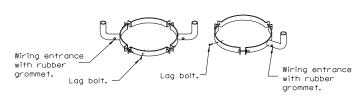


## **FACING VIEW SIDE VIEW LUMINAIRE MOUNTING DETAILS**

50' (12.8 m) mounting height.



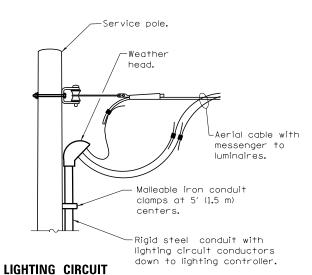
<u>TWIN</u>

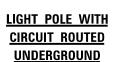
**SINGLE** 

AT SERVICE/CONTROLLER

See standard 825001 for service installation.

## **MOUNTING BRACKET DETAILS**





Grade.-

## **GENERAL NOTES**

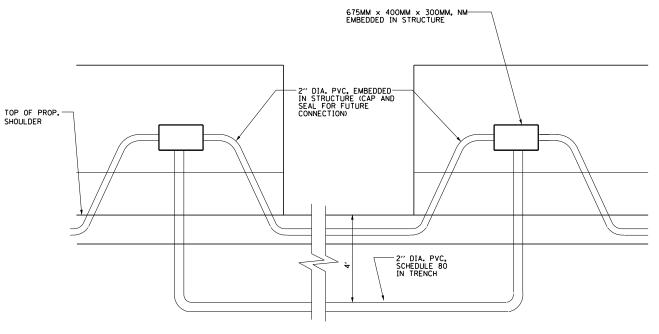
See plans for wire and unitduct sizes not shown.

Provide guy wires with strain insulators and anchors, as needed.

All dimensions are in inches (millimeters) unless otherwise shown.

- 1 Luminaire.
- 2 Wood light pole.
- 3 Luminaire mounting bracket.
- (4) Cable clamps on 24 (600) ceters.
- (5) Three #10 XLP-USE cable.
- 6 Waterproof, two-pole fuse holder
- (7) Waterproof insulation piercing tap connector.
- 8 Heavy duty insulated pulley clevis with mounting bolt and hardware.
- 9 Ground clamp.

- (10) 1 (25) rigid steel conduit. \*
- (1) Malleable iron conduit clamps, 5' (1.5 m)
- (12) Threaded conduit reducer.
- (13) "C" condulet, threaded.
- $1\frac{1}{2}$  (40) rigid steel conduit. \*
- (15) Conduit bushing.
- (16) #6 Bare copper ground wire to 10 ft. ground rod, every third
- $\widehat{(17)}$  Unit duct.
- Size larger as needed.
- (18) Wire tie
- (19) Malleable iron conduit clamp below



JUNCTION BOX EMBEDDED IN BARRIER WALL - DETAIL D

FILE NAME =	DESIGNED -	REVISED -	benesch engineers - scientists - planners	STATE OF ILLINOIS DEPARTMENT OF TRANSPORTATION	LIGHTING DETAILS MISCELLANEOUS DETAILS			F.A.I. SECTION	COUNTY TOTAL SHEET
\D468620-sht-Lighting_Details-02.dgn	DRAWN -	REVISED -						• 90-[14R;(14HB-4,14,14HVB)B	RI TAZEWELL 2433 1828
USER NAME = tblank	CHECKED -	REVISED -						'	CONTRACT NO. 68620
PLOT DATE = 9/5/2012	DATE - JULY 20, 2012	REVISED -	-		SCALE:	SHEET NO. 113 OF 138 SHEETS	STA. TO STA.	ILLINOIS FED.	AID PROJECT