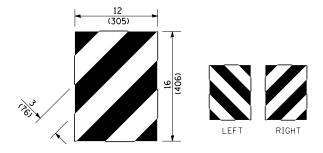


For Traffic Barrier Terminal Type 1 (Special)



For Traffic Barrier Terminal Type (*)

and Post Mount

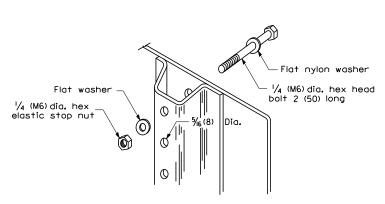
• See Plans for Type

TERMINAL MARKER DETAILS

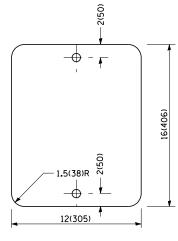
Color: Black / Yellow reflectorized

OM - I100 (L or R) Direct applied reflective sheeting

OM - I200 (L or R) Post mounted

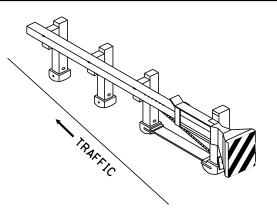




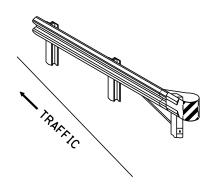


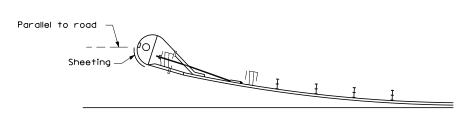
STANDARD TERMINAL MARKER

POST MOUNTED TERMINAL MARKER ASSEMBLY



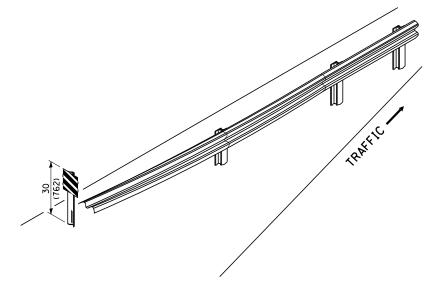
Standard Treatment - Direct Applied Sheeting Traffic Barrier Terminal Type 1 (Special)





Sheeting Position for
Traffic Barrier Terminal Type (•)
• See Plans for Type

Standard Treatment - Direct Applied Sheeting Traffic Barrier Terminal Type (*) • See Plans for Type



ALTERNATE TREATMENT - POST MOUNTED

(For turned-down terminal where sheeting cannot be direct applied)

TERMINAL MARKER TREATMENTS

GENERAL NOTES

All dimensions are in inches (millimeters) unless otherwise noted.

		STATE OF ILLINOIS DEPARTMENT OF TRANSPORTATION	GUARDRAIL AND BARRIER WALL DELINEATION	F.A.I RTE. SECTION	COUNTY	TOTAL SHEET NO.
				• 90-[14R;(14HB-4,14,14	HOVE TAZEWELL	CT NO 69630
			NOT TO SCALE CADD STD. 635101-D4	FED. ROAD DIST. NO. ILLINO	IS FED. AID PROJECT	C1 NO. 68620