09-22-2017 LETTING ITEM 014

0

0

0

0

STATE OF ILLINOIS DEPARTMENT OF TRANSPORTATION

FOR INDEX OF SHEETS, SEE SHEET NO. 2

PROPOSED HIGHWAY PLANS

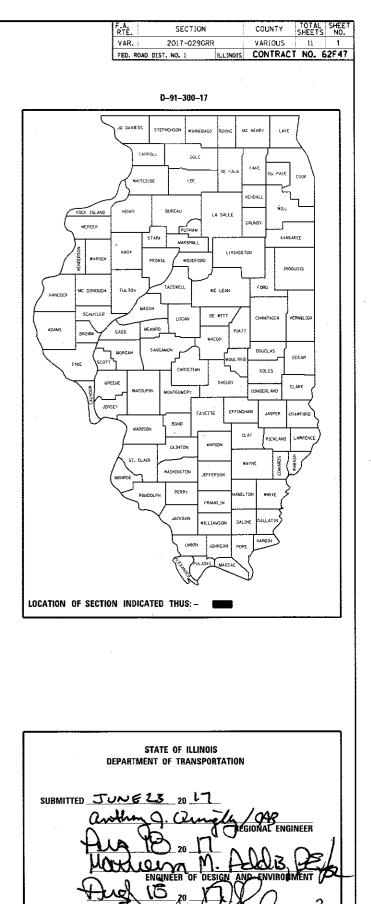
VARIOUS ROUTES AT VARIOUS EXPRESSWAY MEDIANS SECTION: 2017–029GRR HIGH TENSION CABLE BARRIER REPAIR VARIOUS COUNTIES C–91–300–17



J.U.L.I.E. JOINT UTILITY LOCATION INFORMATION FOR EXCAVATION 1-800-892-0123 OR 811

PROJECT ENGINEER: J. ALAIN MIDY (847) 221–3056 PROJECT MANAGER: ISSAM RAYYAN (847) 705–4178

CONTRACT NO. 62F47



PRINTED BY THE AUTHORITY OF THE STATE OF ILLINOIS

DIRECTOR OF PROGRAM DEVELOPMENT

INDEX OF SHEETS

HIGHWAY TRAFFIC CONTROL FOR FREEWAY SHOULDER CLOSURES

SIGNING FOR FLAGGING OPERATIONS AT WORK ZONE OPENINGS (TC-18)

AND PARTIAL RAMP CLOSURES (TC-17)

10

11

STATE STANDARDS

SHEET NO.	DESCRIPTION	STANDARD NO.	DESCRIPTION	BEFORE STARTING ANY
		635001-02	DELINEATORS	(800) 892-0123 OR 811 AND GAS UTILITIES. 4
1	COVER SHEET	701400-09	APPROACH TO LANE CLOSURE, FREEWAY/EXPRESSWAY	THE CONTRACTOR SHALL
. 2	INDEX OF SHEETS, STANDARDS AND GENERAL NOTES	701401-10	LANE CLOSURE, FREEWAY/EXPRESSWAY	THE CONTRACTOR WILL PROPERTY WITHOUT WR
3	SUMMARY OF QUANTITIES	701421-08	LANE CLOSURE, MULTILANE, DAY OPERATIONS ONLY, FOR SPEEDS	THE CONTRACTOR SHALL STATE OWNED FACILITI
4	LOCATION MAP		≥ 45 MPH TO 55 MPH	THE CONTRACTOR SHALL
5-6	HIGH TENSION GUARDRAIL DETAILS (BRIFEN USA)	701428- 01	TRAFFIC CONTROL SETUP AND REMOVAL FREEWAY/EXPRESSWAY	THE CONTRACTOR WILL
7	HIGH TENSION GUARDRAIL DETAILS (GIBLARTAR)	701901-06	TRAFFIC CONTROL DEVICES	THE PROPOSED DEPTH
8	HIGH TENSION GUARDRAIL DETAILS (TRINITY)			STANDARDS 701400, 70 IL 394 SOUTH OF SAUK
9	ENTRANCE RAMP AND CLOSURE DETAILS (TC-08)			

CABLE BARRIER AT VARIOUS EXPRESSW DESIGNED -REVISED -FILE NAME = USER NAME = pyrzanowskirb STATE OF ILLINOIS REVISED ments/IDDT Offices/District 1/Projects/DI4 6:8RMMIRata\Design\0144616-sht-plan.dgn MILOB4EBID(NTEG.) INDEX OF SHEETS, STATE STANDA DEPARTMENT OF TRANSPORTATION REV1SED PLOT SCALE = 100.0000 1/ 10+ CHECKED -SCALE: SHEET NO. OF SHEETS DATE REVISED PLOT DATE = 6/28/2017

GENERAL NOTES

NY EXCAVATION, THE CONTRACTOR SHALL CALL "J.U.L.I.E." AT 811 FOR FIELD LOCATIONS OF BURIED ELECTRIC, TELEPHONE 48 HOUR NOTIFICATION IS REQUIRED.

ALL COORDINATE CONSTRUCTION ACTIVITIES WITH UTILITY COMPANIES. ILL NOT BE ALLOWED TO SET UP A YARD OR FIELD OFFICE ON STATE WRITTEN PERMISSION FROM THE DEPARTMENT.

HALL CALL STATE ELECTRICAL CONTRACTOR AT (773) 287-7600 TO LOCATE ITIES.

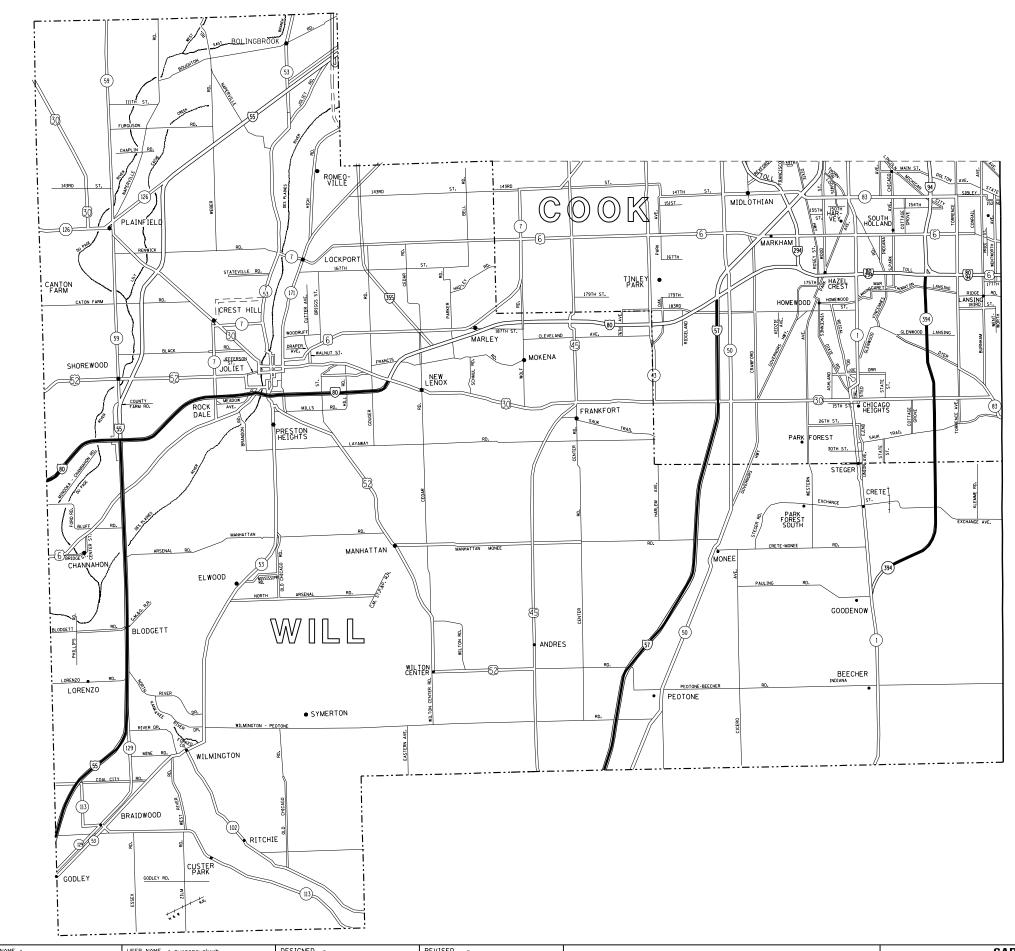
HALL WORK IN THE DIRECTION OF TRAFFIC.

ILL NOT BE ALLOWED TO STORE MATERIALS OVERNIGHT IN THE MEDIAN. TH OF THE CONCRETE SOCKETED FOUNDATIONS SHALL BE 42" (MINIMUM). 701401 & 701406 SHALL BE USED FOR ALL LANE CLOSURES EXCEPT ON AUK TRAIL, WHERE STANDARD 701421 SHALL BE USED.

REPAIR			F.A. RTE.	SECTION	COUNTY	TOTAL SHEETS	SHEET NO.
VAY ME			VAR.	2017-029GRR	VARIDUS	11	2
RDS &	GENERAL	NOTES			CONTRACT	NO. 6	2F 47
STA.	TO STA,		FED. R	DAD DIST. NO. 1 ILLINOIS FED. AI	ID PROJECT		

			ursan			ONSTRUC	TION TYPE	CODF 002	1	1					Г
·	SUMMARY OF QUANTITIES		4					002	<u> </u>	1	SL.	MMARY OF QUANTITI	ES	1	
CODE NO	ITEM	UNIT	TOTAL QUANTITIES	100% MCH0 0021	100% State CRMP 0021					CODE NO		ITEM		UNET	
X0325256	REPAIR HIGH TENSION CABLE (BRIFEN)	FOOT	180	11	169	-				-					ļ
X0325258	REPAIR HIGH TENSION CABLE SYSTEM END SECTION (BRIFEN)	EACH	8	1	7										+
x0325260	REPAIR POSTS (BRIFEN)	EACH	750	44	706									**************************************	_
				-								·			ļ
x0325899	REPAIR HIGH TENSION CABLE (GIBRALTAR)	FOOT	120	7	113						· · · · · · · · · · · · · · · · · · ·				-
X0325901	REPAIR POSTS (GIBRALTAR)	EACH	975	58	917										
				_											
X0325975	REPAIR HIGH TENSION CABLE SYSTEM END SECTION (GIBRALTAR)	EACH	7	1	6										
X0326201	REPAIR HIGH TENSION CABLE (TRINITY)	FOOT	90	6	84										
										-					
X0326202	REPAIR POSTS (TRINITY)	EACH	75	5	70				-	_					ļ
	REPAIR HIGH TENSION CABLE SYSTEM END				-										-
x0326203	SECTION (TRINITY)	EACH	4	1	3					-					ľ
						-								AAAAAAAAAAAAAAAAAAAAAAAAAAAAAAAAAAAAAA	ļ
						· ·				-					ł
															-
										1					Ì
	· · · · · · · · · · · · · · · · · · ·													- Cystrony resume a	I
															ļ
															ļ
									-	╡					╞
· · ·								<u> </u>	· · · ·						+
				1		<u> </u>									+
	· ·					-				_					+
FILE NAME =	USER NAME = pyrzanowskirb	DESIGNED -		REVISED		1									1
pw:\\\LOB4EBIDINTEG	Ulling/sgor-PHIDDT-Documents-UDF Offices/District NProjects/D44615/CADData/Design/D446 PLDT SCALE = 1000000 ' / In.	B-BRANNION - CHECKED -		REVISED REVISED			-			ILLINOIS	ATION		SUMMARY	of Quanti	п
	PLDT SCALE = #000000 7 m. PLDT OATE = 5/28/207	DATE -		REVISED				VERMIN	REIVI VE	INVISION	MINEN.	SCALE:	SHEET NO. OF	SHEETS STA	

			C	ONSTRUCT	ON TYPE	CODE	
	TOTAL QUANTITIES						
							<u> </u>
	·						
		-					
		-					
						-	
	-				- - - -		
			· ·				
				F		. 	TOTAL COLET
T	TIES		F.A. RTE. VAR.	SEC 2017-0	TION 29GRR	VARIOUS	TOTAL SHEET SHEETS NO. 11 3 NO. 62F47
Ά.		D STA.	FED. F	IOAD DIST. ND. 1	ILLINDIS FED. AI	D PROJECT	NU. 0214/

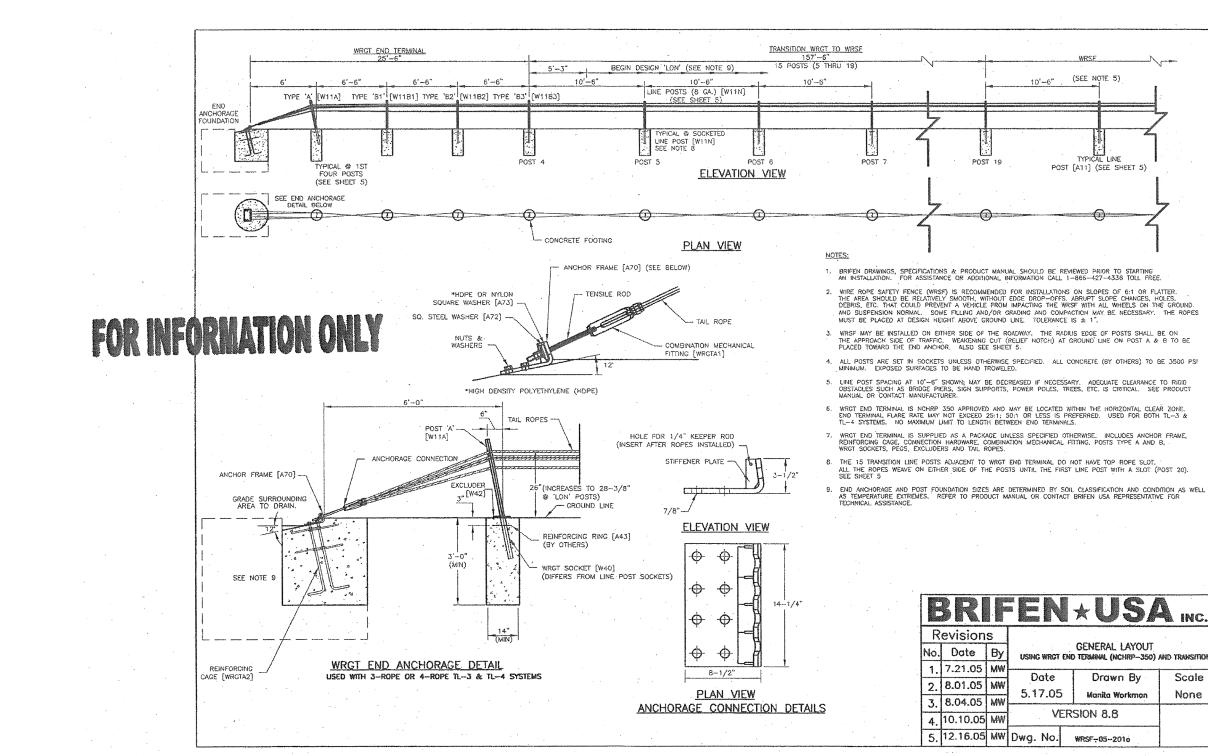


FILE NAME =	USER NAME = pyrzanowskirb	DESIGNED -	REVISED -			CABLE BARRIER	REPAIR	3	F.A.	SECTION	COUNTY TOTAL SHEET SHEETS NO.
pw:\\IL084EBIDINTEG.1111no1s.gov:PWIDOT\Do	uments\IDOT Offices\District 1\Projects\D144	61 BR(AWIN) ata\Design\D144616-sht-plan.dgn	REVISED -	STATE OF ILLINOIS		AT VARIOUS EXPRESS			VAR.	2017-029GRR	VARIOUS 11 4
	PLOT SCALE = 100.0000 ' / in.	CHECKED -	REVISED -	DEPARTMENT OF TRANSPORTATION	WILL	<u>& COOK (SOUTH) COUN</u>	<u>NTIES LO</u>	DCATION MAP			CONTRACT NO. 62F47
	PLOT DATE = 6/28/2017	DATE -	REVISED -		SCALE:	SHEET NO. 7 OF 7 SHEETS	STA.	TO STA.	FED. ROAD	DIST. NO. 1 ILLINOIS FED.	AID PROJECT



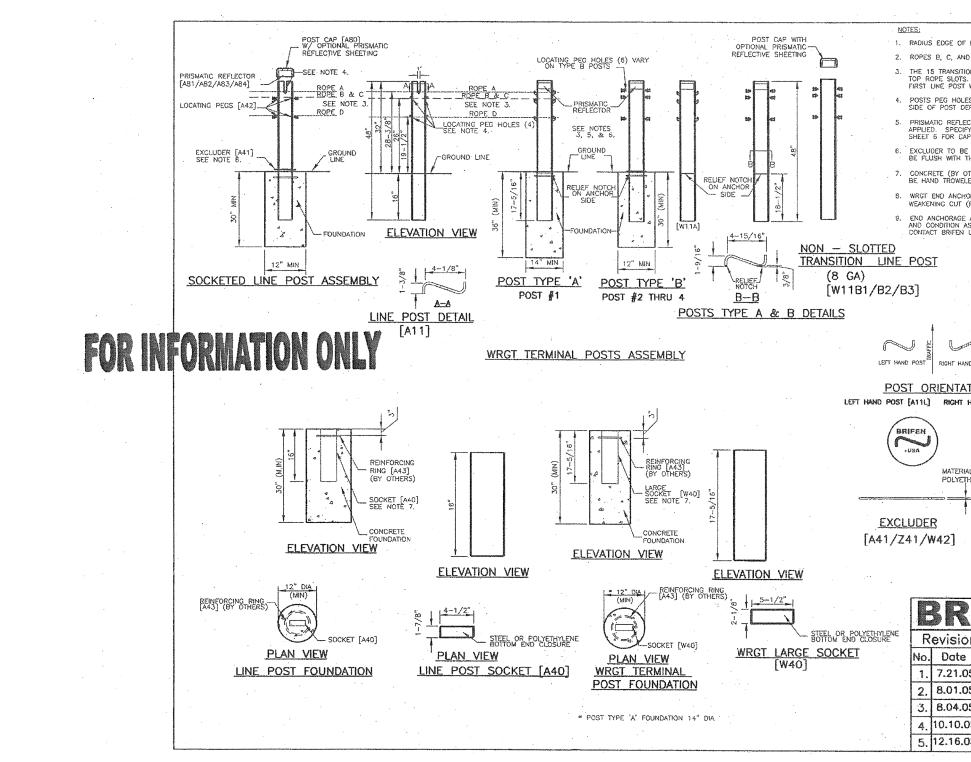
LEGEND

STATE HIGHWAYS & EXPRESSWAYS WITH EXISTING HIGH TENSION BARRIERS.
 STATE HIGHWAYS & EXPRESSWAYS WITHIN STATE JURIDICTION. (EXCEPT TOLLWAYS)
 VARIOUS AGENCIES HIGHWAYS



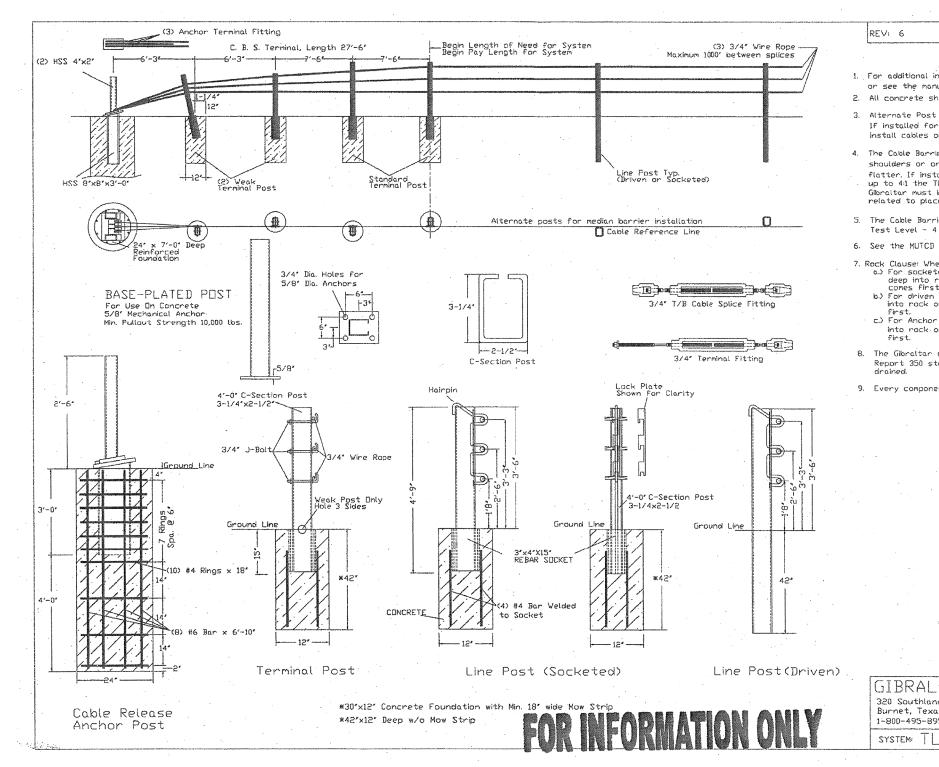
FILE NAME =	USER NAME = pyrzanowskirb	DESIGNED -	REVISED - 04-	-03		CABLE BARRIE			F.A RTF	SECTION	COUNTY	TOTAL SHEET
pw:\\IL@84EBIDINTEG.111no1s.gov:PWIDOT\Do	ÿ			A.F. 12-06	STATE OF ILLINOIS	AT VARIOUS EXPRESS INSION GUARDRAIL			VAR.	2017-029GRR	WILL	11 5
	PLOT SCALE = 100.0000 ' / in. PLOT DATE = 6/28/2017	CHECKED - DATE - 11-96		P.B. 01-07 P.B. 12-09	DEPARTMENT OF TRANSPORTATION	SHEET NO. 1 OF 2 SHEETS	STA.	TO STA.	FED. ROAD	DIST. NO. 1 ILLINOIS FED.		T NO. 62F47

	· · · · ·					
	EN	*	U	S	A	INC.
; By MW	USING WRGT		VERAL			RANSITION
MW	Date		Drawı	ר By		Scale
MW	5.17.05	5 M	ianita W	orkmar	n	None
MW	V	ERSIO	N 8.8			
M₩	Dwg. No.	WRSI		10		



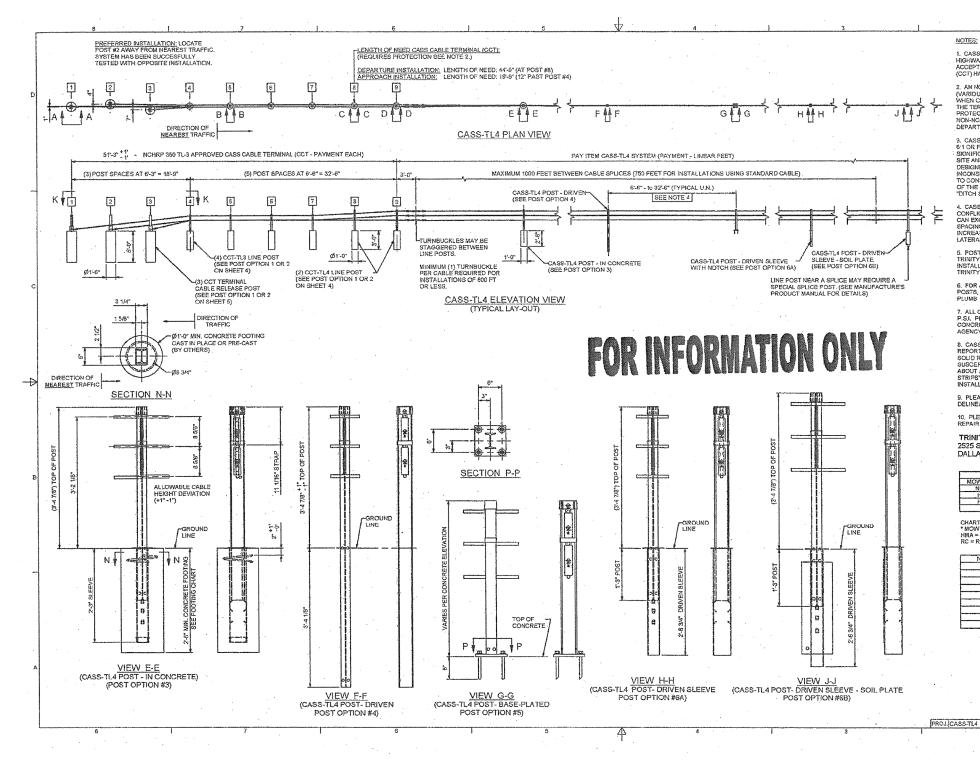
FILE NAME =	USER NAME = pyrzanowskirb	DESIGNED -	REVISED -			CABLE BARRIER	REPAIR		F.A.	SECTION		TOTAL SHEET
pw://IL084EBIDINTEG.1111no1s.gov:PWIDOT/Do	uments\IDOT_Offices\District_1\Projects\D144	610RAWINata\Design\D144616-sht-plan.dgn	REVISED -	STATE OF ILLINOIS		AT VARIOUS EXPRESS			VAR.	2017-029GRR	VARIOUS	11 6
	PLOT SCALE = 100.0000 '/ in.	CHECKED -	REVISED -	DEPARTMENT OF TRANSPORTATION	HIGH T	ENSION GUARDRAIL D	<u>DETAILS (</u>	BRIFEN USA)	_		CONTRACT	NO. 62F47
	PLOT DATE = 6/28/2017	DATE -	REVISED -		SCALE:	SHEET NO. 2 OF 2 SHEETS	STA.	TO STA.	FED. ROAD	DIST. NO. 1 ILLINOIS FED. A	ID PROJECT	

	C, AND DI INTERWEAVE BETWEEN ALL POSTS. SEE NOTE 3. AMSSTIDU UNE POSTS ADJACENT TO WHAT PAD TEAMINAL DO NOT HAVE SPOST THE POSTS ADJACENT TO WHAT PAD TEAMINAL DO NOT HAVE SPOST THAT ASJOT. (D) THE PORTOPE WEAVE PATERN. (D) THE POLYMEN COMPAGE WEAVE PATERN. (D) THE POLYMEN COMPAGE WEAVE PATERN. (C) COM DETAILS. (C) OTHERSO, ON RODE WEAVE PATERN. (C) COM DETAILS. (C) COM DETAILS. (C) COM DETAILS. (C) OTHERSO, TO BE 3,500 PSI MIMMUM. EXPOSED SURFACES TO (C) COM DETAILS. (C) OTHERSO, TO BE 3,500 PSI MIMMUM. EXPOSED SURFACES TO (C) COM DETAILS. (C) OTHERSO, TO BE 3,500 PSI MIMMUM. EXPOSED SURFACES TO (C) COM DETAILS. (C) OTHERSO, TO BE 3,500 PSI MIMMUM. EXPOSED SURFACES TO (C) COM DETAILS. (C) OTHERSO, TO BE 3,500 PSI MIMMUM. EXPOSED SURFACES TO (C) COM DETAILS. (C) OTHERSO, TO BE 3,500 PSI MIMMUM. EXPOSED SURFACES TO (C) COM DETAILS. (C) OTHERSO, TO BE 3,500 PSI MIMMUM. EXPOSED SURFACES TO (C) COM DETAILS. (C) OTHERSO, TO BE 3,500 PSI MIMMUM. EXPOSED SURFACES TO (C) COM DETAILS. (C) OTHERSO, TO BE 3,500 PSI MIMMUM. EXPOSED SURFACES (C) COM DETAILS. (C) OTHERSO, TO BE 3,500 PSI MIMMUM. EXPOSED SURFACES (C) COM DETAIL COM DOTARD END ANCONC. (C) OTHERSO, TO BE 3,500 PSI MIMMUM. EXPOSED SURFACES (C) COM DETAIL COM DOTARD END ANCONC. (C) OTHERSO, TO BE 3,500 PSI MIMMUM. EXPOSED SURFACES (C) COM DETAIL COM DOTS. (C) OTHERSO, TO BE 3,500 PSI MIMMUM. EXPOSED SURFACES (C) OTHERSO, TO C) OTHER OFTIME DOTARD EXPOSED (C) C) OTHERSO, TO C) OTHER OFTIME. (C) C) (C) (C) (C) (C) (C) (C) (C) (C) (
C, AND DI INTERVENZE BETWEEN ALL POSTS. SEE NOTE 3. AMISTION UNE POSTS ADACENT TO WORT END TENNINE, DO NOT HAVE SPOST THE FOR PORE WEAKE AND SUFFICIENCE OF POSTS WINT THE POST OFFICIAL SOLUTION OF WORK WEAKE PATTERN. TO BE PUBMED OWN THERMAL AND SINGLE OF DOUBLE SIDED. SEE OFFICIATION OF THE FOLLOWING OF MARKET DP OF SOCKET. SOCKET SHOULD WITH THE TOS OF THE FOLLOWING OF MARKET DP OF SOCKET. SOCKET SHOULD OF OTHER OF OFFICIAL AND SINGLE OF DOUBLE SIDE. TO BE PUBMED OWN TOTAL POSTS (TYPE A & 9) TO BE FLACED WITH OFFICIATION NOT THE FOLLOWING OF MARKET TOP OF SOCKET. SOCKET SHOULD OFFICIAL STEPPERATURE CITERIES. REFER TO PRODUCT MANUAL OF REFERENCE OF THE FOLLOWING OF MARKET OF OF SOCKET. SOCKET SHOULD OFFICIAL STEPPERATURE CITERIES. REFER TO PRODUCT MANUAL OF REFERENCE OF THE FOLLOWING OF MARKET OF OF FLACED WITH OFFICIAL STEPPERATURE CITERIES. REFER TO PRODUCT MANUAL OF REFERENCE OF THE FOLLOWING OFFICIAL ASSISTANCE. SIDE VIEW PLAN VIEW REINFORCING RING DETAIL [A43] OF OTHER OFFICIAL OFFICIAL STEPPERATURE CITERIES. REFER TO PRODUCT MANUAL OF REFERENCE ON COMPARIANCE FOR TECHNICAL ASSISTANCE. SIDE VIEW PLAN VIEW REINFORCING RING DETAIL [A43] OF OTHER OFFICIAL OFFICIAL STEPPERATURE CITERIES. REFERE TO PRODUCT MANUAL OF REFERENCE OFFICIAL STEPPERATURE CITERIES. REFERE TO PRODUCT MANUAL OF MARKET HAND POST [A11R] OFFICIAL OFFICIAL O	C, AND DI INTERVENZE BETWEEN ALL POSTS. SEE NOTE 3. AMISTION UNE POSTS ADACENT TO WORT END TENNINE, DO NOT HAVE SPOST THE FOR PORE WEAKE AND SUFFICIENCE OF POSTS WINT THE POST OFFICIAL SOLUTION OF WORK WEAKE PATTERN. TO BE PUBMED OWN THERMAL AND SINGLE OF DOUBLE SIDED. SEE OFFICIATION OF THE FOLLOWING OF MARKET DP OF SOCKET. SOCKET SHOULD WITH THE TOS OF THE FOLLOWING OF MARKET DP OF SOCKET. SOCKET SHOULD OF OTHER OF OFFICIAL AND SINGLE OF DOUBLE SIDE. TO BE PUBMED OWN TOTAL POSTS (TYPE A & 9) TO BE FLACED WITH OFFICIATION NOT THE FOLLOWING OF MARKET TOP OF SOCKET. SOCKET SHOULD OFFICIAL STEPPERATURE CITERIES. REFER TO PRODUCT MANUAL OF REFERENCE OF THE FOLLOWING OF MARKET OF OF SOCKET. SOCKET SHOULD OFFICIAL STEPPERATURE CITERIES. REFER TO PRODUCT MANUAL OF REFERENCE OF THE FOLLOWING OF MARKET OF OF FLACED WITH OFFICIAL STEPPERATURE CITERIES. REFER TO PRODUCT MANUAL OF REFERENCE OF THE FOLLOWING OFFICIAL ASSISTANCE. SIDE VIEW PLAN VIEW REINFORCING RING DETAIL [A43] OF OTHER OFFICIAL OFFICIAL STEPPERATURE CITERIES. REFER TO PRODUCT MANUAL OF REFERENCE ON COMPARIANCE FOR TECHNICAL ASSISTANCE. SIDE VIEW PLAN VIEW REINFORCING RING DETAIL [A43] OF OTHER OFFICIAL OFFICIAL STEPPERATURE CITERIES. REFERE TO PRODUCT MANUAL OF REFERENCE OFFICIAL STEPPERATURE CITERIES. REFERE TO PRODUCT MANUAL OF MARKET HAND POST [A11R] OFFICIAL OFFICIAL O	
C, AND DI INTERVENJE BEINEEN ALL POSTS. SEE NOTE 3. BANSTIDIO LINE POSTS AJACENT TO WHAT END TERMINAL DO NOT HAVE SECTOR THE TO POSTS AJACENT TO WHAT END TERMINAL DO NOT HAVE SECTOR THE TO POSTS AJACENT TO WHAT PER PLACED ON EITHER SECTOR THE ALL PORTS OF HORE WARE PATERN. TO BE PUSHED DOWN THERMAL, AND SINGLE ON DOUBLE SDED. SEED SECTOR THE SOL OTHER FOLLAMATION: TOP OF SOCKET. SOCKET SHOULD WHIT THE TES OF THE FOLLAMATION: TOP OF SOCKET. SOCKET SHOULD WHIT THE TOS OF THE FOLLAMATION: TO BE PUSHED DOWN THERMAL, AND SINGLE ON POTHER SHALL AS SECTOR THE SOL OTHER FOLLAMATION: (QY OTHERS) OF THE FOLLAMATION: TO BE PUSHED DOWN THEORER AS A BO DE FLACED WITH INFORME MOD POST (ALLS TE SOCKET SOCKET. SOCKET SHOULD WHIT THE TOS OF THE FOLLAMATION: (GY OTHERS) OF THE FOLLAMATION: (GY OTHERS) (GY OTHERS) OF THE FOLLAMATION: (GY OTHERS) (GY O	C, AND DI INTERVENJE BEINEEN ALL POSTS. SEE NOTE 3. BANSTIDIO LINE POSTS AJACENT TO WHAT END TERMINAL DO NOT HAVE SECTOR THE TO POSTS AJACENT TO WHAT END TERMINAL DO NOT HAVE SECTOR THE TO POSTS AJACENT TO WHAT PER PLACED ON EITHER SECTOR THE ALL PORTS OF HORE WARE PATERN. TO BE PUSHED DOWN THERMAL, AND SINGLE ON DOUBLE SDED. SEED SECTOR THE SOL OTHER FOLLAMATION: TOP OF SOCKET. SOCKET SHOULD WHIT THE TES OF THE FOLLAMATION: TOP OF SOCKET. SOCKET SHOULD WHIT THE TOS OF THE FOLLAMATION: TO BE PUSHED DOWN THERMAL, AND SINGLE ON POTHER SHALL AS SECTOR THE SOL OTHER FOLLAMATION: (QY OTHERS) OF THE FOLLAMATION: TO BE PUSHED DOWN THEORER AS A BO DE FLACED WITH INFORME MOD POST (ALLS TE SOCKET SOCKET. SOCKET SHOULD WHIT THE TOS OF THE FOLLAMATION: (GY OTHERS) OF THE FOLLAMATION: (GY OTHERS) (GY OTHERS) OF THE FOLLAMATION: (GY OTHERS) (GY O	
BASISTIC THE POSTS ADJACENT TO WERE END CHEMINEL 200 MOT HAVE ENSTS WHI A SLOT. GIVE DEPENDING ON NOME WEAKES ON OTHER SDOT OF POSTS UNRIL THE STATE WHI A SLOT. GIVE DEPENDING ON NOME WEAKE PARCH WITH SPECIFICS SHALL BE PELD OF DEPENDING ON NOME WEAKE PARCH WITH SPECIFICS SHALL BE PELD OF DEPENDING ON NOME WEAKE PARCH WITH SPECIFICS SHALL BE PELD OF DEPENDING ON NOME WEAKE PARCH WITH SPECIFICS SHALL BE PELD OF DEPENDING ON NOME WEAKE PARCH WITH SPECIFICS SHALL BE PELD OF DEPENDING ON NOME WEAKE PARCH WITH SPECIFICS SHALL BE PELD OF DEPENDING ON NOME WEAKE PARCH WITH SPECIFICS SHALL BE PELD OF DEPENDING ON NOME WEAKE PARCH WITH SPECIFICS SHALL BE PELD OF DEPENDING ON NOME WEAKER PARCH WITH SPECIFICS SHALL BE PELD OF DEPENDING ON NOME WEAKER PARCH WITH SPECIFICS SHALL BE PELD OF DEPENDING ON NOME WEAKER PARCH WITH SPECIFICS SHALL BE PELD OF DEPENDING ON NOME WEAKER PARCH WITH SPECIFICS SHALL BE PELD OF DEPENDING ON NOME WEAKER PARCH WITH SPECIFICS SHALL DEPENDING OF THE WARD POST (PULMATION SIZES ARE DEPENDING DE WITH OF DEPENDING ON TOWARD DID ANCHOR SIDE VIEW PLAN VIEW DEPENDING FOR TOWARD DID ANCHOR NOME WARD POST [ATTR) DEPENDING TOWARD DID ANCHOR NOME WARD POST [ATTR) DEPENDING TOWARD DID ANCHOR SIDE VIEW PLAN VIEW REINFORCING RING DETAIL [A43] (PO OWNER) MATERIAL: LOW DENSITY DEPENDING PARCH & USAA MINUL OF OWNER) MATERIAL: LOW DENSITY DEPENDING PARCH & USAA INC. SOCKETED POST DETAIL (TI-3, 4-ROPE SHOWN) DID TO BY 21.05 DID TO BY 21.05 DID TO BY 21.05 DID TO BY AND TO TOWN BY SCOLE NORE DID TO BY 21.05 DID TO BY 21.05	BASISTIC THE POSTS ADJACENT TO WERE END CHEMINEL 200 MOT HAVE ENSTS WHI A SLOT. GIVE DEPENDING ON NOME WEAKES ON OTHER SDOT OF POSTS UNRIL THE STATE WHI A SLOT. GIVE DEPENDING ON NOME WEAKE PARCH WITH SPECIFICS SHALL BE PELD OF DEPENDING ON NOME WEAKE PARCH WITH SPECIFICS SHALL BE PELD OF DEPENDING ON NOME WEAKE PARCH WITH SPECIFICS SHALL BE PELD OF DEPENDING ON NOME WEAKE PARCH WITH SPECIFICS SHALL BE PELD OF DEPENDING ON NOME WEAKE PARCH WITH SPECIFICS SHALL BE PELD OF DEPENDING ON NOME WEAKE PARCH WITH SPECIFICS SHALL BE PELD OF DEPENDING ON NOME WEAKE PARCH WITH SPECIFICS SHALL BE PELD OF DEPENDING ON NOME WEAKE PARCH WITH SPECIFICS SHALL BE PELD OF DEPENDING ON NOME WEAKER PARCH WITH SPECIFICS SHALL BE PELD OF DEPENDING ON NOME WEAKER PARCH WITH SPECIFICS SHALL BE PELD OF DEPENDING ON NOME WEAKER PARCH WITH SPECIFICS SHALL BE PELD OF DEPENDING ON NOME WEAKER PARCH WITH SPECIFICS SHALL BE PELD OF DEPENDING ON NOME WEAKER PARCH WITH SPECIFICS SHALL DEPENDING OF THE WARD POST (PULMATION SIZES ARE DEPENDING DE WITH OF DEPENDING ON TOWARD DID ANCHOR SIDE VIEW PLAN VIEW DEPENDING FOR TOWARD DID ANCHOR NOME WARD POST [ATTR) DEPENDING TOWARD DID ANCHOR NOME WARD POST [ATTR) DEPENDING TOWARD DID ANCHOR SIDE VIEW PLAN VIEW REINFORCING RING DETAIL [A43] (PO OWNER) MATERIAL: LOW DENSITY DEPENDING PARCH & USAA MINUL OF OWNER) MATERIAL: LOW DENSITY DEPENDING PARCH & USAA INC. SOCKETED POST DETAIL (TI-3, 4-ROPE SHOWN) DID TO BY 21.05 DID TO BY 21.05 DID TO BY 21.05 DID TO BY AND TO TOWN BY SCOLE NORE DID TO BY 21.05 DID TO BY 21.05	DE OF POSTS SHALL BE ON THE APPROACH SIDE OF TRAFFIC.
SLOTS. THE TOP BORE WEAKS ON EITHER SIDE OF POSTS UNTIL THE GHOLES ARE PRE-DRILLED SO THAT ROPPS WAY BE PLACED ON EITHER SOTO DEPOSITION ON ROPE WEAKS PATTERN. REPLECTIVE SHETTING (ADMERIC PATTERN). REPLECTIVE SHOWN THEIT ADMINIST TOP OF SOCKET. SOCKET SHOULD WITH THE TOP OF THE FOLNOATION. (BY OTHERS) TO BE 3300 FSI MINIMUM. EXPOSED SUBFACES TO TROWELD. (BY OTHERS) TO BE 3300 FSI MINIMUM. EXPOSED SUBFACES TO TROWELD. (BY OTHERS) TO BE 3300 FSI MINIMUM. EXPOSED SUBFACES TO TROWELD. (BY OTHERS) TO BE 3300 FSI MINIMUM. EXPOSED SUBFACES TO TROWELD. (BY OTHERS) TO BE 3300 FSI MINIMUM. EXPOSED SUBFACES TO TROWELD. (BY OTHERS) TO BE 3300 FSI MINIMUM. EXPOSED SUBFACES TO TROWELD. SIDE VIEW PLAN. LOUSS FEATURE FOR TECHNICAL ASSISTANCE. SIDE VIEW PLAN. VIEW REINFORCINC FINING DETAIL [A4:3] (BY OTHERS) NOTED TO DENSITY (BY OTHERS) NOTED DENSITY (BY OTHERS) MATERIAL: LOW DENSITY (BY OTHERS) (BATERIAL CONTENTION OF TROWELD ADDR ADDR ADDR ADDR ADDR ADDR ADDR AD	SLOTS. THE TOP BORE WEAKS ON EITHER SIDE OF POSTS UNTIL THE GHOLES ARE PRE-DRILLED SO THAT ROPPS WAY BE PLACED ON EITHER SOTO DEPOSITION ON ROPE WEAKS PATTERN. REPLECTIVE SHETTING (ADMERIC PATTERN). REPLECTIVE SHOWN THEIT ADMINIST TOP OF SOCKET. SOCKET SHOULD WITH THE TOP OF THE FOLNOATION. (BY OTHERS) TO BE 3300 FSI MINIMUM. EXPOSED SUBFACES TO TROWELD. (BY OTHERS) TO BE 3300 FSI MINIMUM. EXPOSED SUBFACES TO TROWELD. (BY OTHERS) TO BE 3300 FSI MINIMUM. EXPOSED SUBFACES TO TROWELD. (BY OTHERS) TO BE 3300 FSI MINIMUM. EXPOSED SUBFACES TO TROWELD. (BY OTHERS) TO BE 3300 FSI MINIMUM. EXPOSED SUBFACES TO TROWELD. (BY OTHERS) TO BE 3300 FSI MINIMUM. EXPOSED SUBFACES TO TROWELD. SIDE VIEW PLAN. LOUSS FEATURE FOR TECHNICAL ASSISTANCE. SIDE VIEW PLAN. VIEW REINFORCINC FINING DETAIL [A4:3] (BY OTHERS) NOTED TO DENSITY (BY OTHERS) NOTED DENSITY (BY OTHERS) MATERIAL: LOW DENSITY (BY OTHERS) (BATERIAL CONTENTION OF TROWELD ADDR ADDR ADDR ADDR ADDR ADDR ADDR AD	
Generatives (American Back) while SPECIFIED SMALL BE FIELD SPECIFY OLDER, POST MITERNAL, AND SINCLE OF DOUBLE SDED. SEE SPECIFY OLDER, POST MITERNAL, AND SINCLE OF DOUBLE SDED. SEE (W) OTHERS TO BE JOUNDATION. U(Y) OTHERS TO BE JOUNDATION. (W) OTHERS TO BE DOWNATION. (W) OTHERS TO FOUNDATION. (W) OTHERS TO F	Generatives (American Back) while SPECIFIED SMALL BE FIELD SPECIFY OLDER, POST MITERNAL, AND SINCLE OF DOUBLE SDED. SEE SPECIFY OLDER, POST MITERNAL, AND SINCLE OF DOUBLE SDED. SEE (W) OTHERS TO BE JOUNDATION. U(Y) OTHERS TO BE JOUNDATION. (W) OTHERS TO BE DOWNATION. (W) OTHERS TO FOUNDATION. (W) OTHERS TO F	RANSITION LINE POSTS ADJACENT TO WROT END TERMINAL DO NOT HAVE SLOTS. THE TOP ROPE WEAVES ON EITHER SIDE OF POSTS UNTIL THE POST WITH A SLOT.
UNCLAR DETAILS. WITH THE TOP DOWN TRAIT AGAINST TOP OF SOCKET. SOCKET SHOULD WITH THE TOP OF THE FOUNDATION. (BY OTHERS) TO BE 3,500 PSI MIMIMUM. EXPOSED SURFACES TO TROWELD. (BY OTHERS) TO BE 3,500 PSI MIMIMUM. EXPOSED SURFACES TO CUT (RELEF NOTCH) TOWARD END ANCHOR. (BY OTHERS) TO HE 3,500 PSI MIMIMUM. EXPOSED SURFACES WITH (BY OTHERS) TO THE A # 0) TO BE PLACED WITH (BY OTHERS TOTCH) TOWARD END ANCHOR. (BY OTHERS TO SUBJECT TO POST FOUNDATION SIZES ARE DETERMINED BY SOIL CLASSIFICATION INFORME AND POST (DIT HAND POST (DIT HAND POST [A11R] (BY OTHERS) (DIT OTHERS) (UNCLAR DETAILS. WITH THE TOP DOWN TRAIT AGAINST TOP OF SOCKET. SOCKET SHOULD WITH THE TOP OF THE FOUNDATION. (BY OTHERS) TO BE 3,500 PSI MIMIMUM. EXPOSED SURFACES TO TROWELD. (BY OTHERS) TO BE 3,500 PSI MIMIMUM. EXPOSED SURFACES TO CUT (RELEF NOTCH) TOWARD END ANCHOR. (BY OTHERS) TO HE 3,500 PSI MIMIMUM. EXPOSED SURFACES WITH (BY OTHERS) TO THE A # 0) TO BE PLACED WITH (BY OTHERS TOTCH) TOWARD END ANCHOR. (BY OTHERS TO SUBJECT TO POST FOUNDATION SIZES ARE DETERMINED BY SOIL CLASSIFICATION INFORME AND POST (DIT HAND POST (DIT HAND POST [A11R] (BY OTHERS) (DIT OTHERS) (G HOLES ARE PRE-DRILLED SO THAT RUPES MAY BE PLACED ON EITHER OST DEPENDING ON ROPE WEAVE PATTERN.
WITH THE TOP OF THE FOUNDATION. (BY OTHERS) TO BE 3,500 PSI MINIMUM. EXPOSED SURFACES TO TROVELD: A MCHOP TERMINAL POSTS (TYPE A & 0) TO EE PLACED WITH COUNCE AND POST FOUNDATION SIZES AND OPENEMMED BY SOIL CLASSIFICATION BRITELY USA REPRESENTATIVE FOR TECHNICAL ASSISTANCE. INTATION RECHT HAND POST [A11R]	WITH THE TOP OF THE FOUNDATION. (BY OTHERS) TO BE 3,500 PSI MINIMUM. EXPOSED SURFACES TO TROVELD: A MCHOP TERMINAL POSTS (TYPE A & 0) TO EE PLACED WITH COUNCE AND POST FOUNDATION SIZES AND OPENEMMED BY SOIL CLASSIFICATION BRITELY USA REPRESENTATIVE FOR TECHNICAL ASSISTANCE. INTATION RECHT HAND POST [A11R]	REFLECTIVE SHEETING (ADHESIVE BACK) WHEN SPECIFIED SHALL BE FIELD SPECIFY COLOR, POST INTERVAL, AND SINGLE OR DOUBLE SIDED. SEE FOR CAP DETAILS.
REVELD A AICHOR TERMINAL POSTS (TYPE A & B) TO BE PLACED WITH OUT (BELEF NOTCH) TOWARD END ANCHOR. IDRAGE MUD POST FOUNDATION SIZES ARE DETERMINED BY SOL CLASSIFICATION IRRED USA REPRESENTATIVE FOR TECHNICAL ASSISTANCE. PARTEN USA REPRESENTATIVE FOR TECHNICAL ASSISTANCE. REGIT HAND POST [A11R]	REVELD A AICHOR TERMINAL POSTS (TYPE A & B) TO BE PLACED WITH OUT (BELEF NOTCH) TOWARD END ANCHOR. IDRAGE MUD POST FOUNDATION SIZES ARE DETERMINED BY SOL CLASSIFICATION IRRED USA REPRESENTATIVE FOR TECHNICAL ASSISTANCE. PARTEN USA REPRESENTATIVE FOR TECHNICAL ASSISTANCE. REGIT HAND POST [A11R]	TO BE PUSHED DOWN TIGHT AGAINST TOP OF SOCKET. SOCKET SHOULD WITH THE TOP OF THE FOUNDATION,
CIU (RELIEF NOTER) TOWARD END ANCHOR. IORACE AND POST FOUNDATION SIZES ARE DETERMINED BY SOIL CLASSIFICATION INTON AS WELL AS TEMPERATURE EXTREMES. BRETH VAND POST ENTATION RICHT HAND POST [A11R]	CIU (RELIEF NOTER) TOWARD END ANCHOR. IORACE AND POST FOUNDATION SIZES ARE DETERMINED BY SOIL CLASSIFICATION INTON AS WELL AS TEMPERATURE EXTREMES. BRETH VAND POST ENTATION RICHT HAND POST [A11R]	(BY OTHERS) TO BE 3,500 PSI MINIMUM. EXPOSED SURFACES TO TROWELED.
THOM AS WELL AS TEMPERATURE EXTREMES. REFER TO PRODUCT MANUAL OR REPORT USA REPRESENTATIVE FOR TECHNICAL ASSISTANCE. (INTATION RICHT HAND POST ENTATION RICHT HAND POST [A11R] $M_{L} = \frac{1}{2}$ SIDE VIEW PLAN VIEW REINFORCING RING DETAIL [A43] (9' OTHERS) (9' OTHERS) (9' OTHERS) DOLE DENSITY POLYTCHYLENE $M_{L} = \frac{1}{2}$ LOCATING PEG [A42] 2] RIFEEN × USA INC. NOTE SOCKETED POST DETAIL (T-3, 4-ROPE SHOWN) 21.05 DOLE BY 21.05 DOLE Drawn BY Scole 5.17.05 Monito Workmon None VERSION 8.8	THOM AS WELL AS TEMPERATURE EXTREMES. REFER TO PRODUCT MANUAL OR REPORT USA REPRESENTATIVE FOR TECHNICAL ASSISTANCE. (INTATION RICHT HAND POST ENTATION RICHT HAND POST [A11R] $M_{L} = \frac{1}{2}$ SIDE VIEW PLAN VIEW REINFORCING RING DETAIL [A43] (9' OTHERS) (9' OTHERS) (9' OTHERS) DOLE DENSITY POLYTCHYLENE $M_{L} = \frac{1}{2}$ LOCATING PEG [A42] 2] RIFEEN × USA INC. NOTE SOCKETED POST DETAIL (T-3, 4-ROPE SHOWN) 21.05 DOLE BY 21.05 DOLE Drawn BY Scole 5.17.05 Monito Workmon None VERSION 8.8	ANCHOR TERMINAL POSTS (TYPE A & B) TO BE PLACED WITH S CUT (RELIEF NOTCH) TOWARD END ANCHOR.
$\begin{tabular}{ c c c c c c c c c c c c c c c c c c c$	$\begin{tabular}{ c c c c c c c c c c c c c c c c c c c$	ITION AS WELL AS TEMPERATURE EXTREMES. REFER TO PRODUCT MANUAL OR
CHIT HAND POST ENTATION RIGHT HAND POST [A11R] SIDE VIEW PLAN VIEW REINFORCING RING DETAIL [A43] (BY OTHERS) MATERIAL: LOW DENSITY POLITETHYLENE (BY OTHERS) LOCATING PEG [A42] 2] RIFEN \star USA INC. SOCKETED POST DETAIL (TL-3, 4-ROPE SHOWN) 21.05 Date By 21.05 Date Drawn By Scale 5.17.05 Manita Warkman None VERSION 8.8	CHIT HAND POST ENTATION RIGHT HAND POST [A11R] SIDE VIEW PLAN VIEW REINFORCING RING DETAIL [A43] (BY OTHERS) MATERIAL: LOW DENSITY POLITETHYLENE (BY OTHERS) LOCATING PEG [A42] 2] RIFEN \star USA INC. SOCKETED POST DETAIL (TL-3, 4-ROPE SHOWN) 21.05 Date By 21.05 Date Drawn By Scale 5.17.05 Manita Warkman None VERSION 8.8	
CHIT HAND POST ENTATION RIGHT HAND POST [A11R] SIDE VIEW PLAN VIEW REINFORCING RING DETAIL [A43] (BY OTHERS) MATERIAL: LOW DENSITY POLITETHYLENE (BY OTHERS) LOCATING PEG [A42] 2] RIFEN × USA INC. SOCKETED POST DETAIL (TL-3, 4-ROPE SHOWN) 21.05 01.05 MW OUTON MW VERSION 8.8	CHIT HAND POST ENTATION RIGHT HAND POST [A11R] SIDE VIEW PLAN VIEW REINFORCING RING DETAIL [A43] (BY OTHERS) MATERIAL: LOW DENSITY POLITETHYLENE (BY OTHERS) LOCATING PEG [A42] 2] RIFEN × USA INC. SOCKETED POST DETAIL (TL-3, 4-ROPE SHOWN) 21.05 01.05 MW OUTON MW VERSION 8.8	
Intation REBAR Intation Image: Side view plan view Side view plan view Side view plan view REINFORCING RING DETAIL [A43] Image: Side view plan view Image: Side view plan view REINFORCING RING DETAIL [A43] Image: Side view plan view Image: Side view Image: Side view plan view Image: Side view </td <td>Intation REBAR Intation Image: Side view plan view Side view plan view Side view plan view REINFORCING RING DETAIL [A43] Image: Side view plan view Image: Side view plan view REINFORCING RING DETAIL [A43] Image: Side view plan view Image: Side view Image: Side view plan view Image: Side view <!--</td--><td></td></td>	Intation REBAR Intation Image: Side view plan view Side view plan view Side view plan view REINFORCING RING DETAIL [A43] Image: Side view plan view Image: Side view plan view REINFORCING RING DETAIL [A43] Image: Side view plan view Image: Side view Image: Side view plan view Image: Side view </td <td></td>	
CHIT HAND POST ENTATION RIGHT HAND POST [A11R] SIDE VIEW PLAN VIEW SIDE VIEW PLAN VIEW REINFORCING RING DETAIL [A43] (BY OTHERS) POLICITIYLENE (BY OTHERS) Image: Side of the state stat	CHIT HAND POST ENTATION RIGHT HAND POST [A11R] SIDE VIEW PLAN VIEW SIDE VIEW PLAN VIEW REINFORCING RING DETAIL [A43] (BY OTHERS) POLICITIYLENE (BY OTHERS) Image: Side of the state stat	
ISHT HAND POST INTATION RICHT HAND POST [A11R] SIDE VIEW PLAN VIEW REINFORCING RING DETAIL [A4.3] (BY OTHERS) MATERIAL: LOW DENSITY POLYETHYLENE SIDE VIEW PLAN VIEW REINFORCING RING DETAIL [A4.3] (BY OTHERS) LOCATING PEG [A42] 2] RIFENXED SOCKETED POST DETAIL (TL-3, 4-ROPE SHOWN) 21.05 MW VERSION 8.8	ISHT HAND POST INTATION RICHT HAND POST [A11R] SIDE VIEW PLAN VIEW REINFORCING RING DETAIL [A4.3] (BY OTHERS) MATERIAL: LOW DENSITY POLYETHYLENE SIDE VIEW PLAN VIEW REINFORCING RING DETAIL [A4.3] (BY OTHERS) LOCATING PEG [A42] 2] RIFENXED SOCKETED POST DETAIL (TL-3, 4-ROPE SHOWN) 21.05 MW VERSION 8.8	#3 DEFORMED
ENTATION RIGHT HAND POST [A11R] SIDE VIEW PLAN VIEW REINFORCING RING DETAIL [A4.3] (OF OTHERS) MATERIAL: LOW DENSITY POLYETHYLENE COCATING PEG [A42] 2] RIFEN * USSA INC. SOCKETED POST DETAIL (TL-3, 4-ROPE SHOWN) 21.05 Date By 21.05 Date Drawn By Scale 5.17.05 Manita Warkman None VERSION 8.8	ENTATION RIGHT HAND POST [A11R] SIDE VIEW PLAN VIEW REINFORCING RING DETAIL [A4.3] (OF OTHERS) MATERIAL: LOW DENSITY POLYETHYLENE COCATING PEG [A42] 2] RIFEN * USSA INC. SOCKETED POST DETAIL (TL-3, 4-ROPE SHOWN) 21.05 Date By 21.05 Date Drawn By Scale 5.17.05 Manita Warkman None VERSION 8.8	
SIDE_VIEW_PLAN_VIEW REINFORCING_RING_DETAIL [A4.3] (BY OTHERS) POLYETHYLENE Image: Stress of the str	SIDE_VIEW_PLAN_VIEW REINFORCING_RING_DETAIL [A4.3] (BY OTHERS) POLYETHYLENE Image: Stress of the str	ENTATION RIGHT HAND POST [A11R]
MATERIAL: LOW DENSITY POLYETHYLENE Image: Second stress Image: Second stress <	MATERIAL: LOW DENSITY POLYETHYLENE Image: Second stress Image: Second stress <	
ANTERIAL: LOW DENSITY POLIFITHENE	ANTERIAL: LOW DENSITY POLIFITHENE	
2] RIFEN + USA INC. Visions SockETED POST DETAIL (TL-3, 4-ROPE SHOWN) 21.05 Date By 21.05 Date Drawn By 5.17.05 Monito Workmon VERSION 8.8	2] RIFEN + USA INC. Visions SockETED POST DETAIL (TL-3, 4-ROPE SHOWN) 21.05 Date By 21.05 Date Drawn By 5.17.05 Monito Workmon VERSION 8.8	MATERIAL: LOW DENSITY
2] RIFEN★USA INC. Visions Date By 21.05 01.05 MW 04.05 MW UERSION 8.8	2] RIFEN★USA INC. Visions Date By 21.05 01.05 MW 04.05 MW UERSION 8.8	
2] RIFEN★USA INC. Visions Date By 21.05 01.05 MW 04.05 MW UERSION 8.8	2] RIFEN★USA INC. Visions Date By 21.05 01.05 MW 04.05 MW UERSION 8.8	
Visions SOCKETED POST DETAIL Date By (TL-3, 4-ROPE SHOWN) .21.05 Date Drawn By Scale 01.05 MW 5.17.05 Monita Workman None 04.05 MW VERSION 8.8	Visions SOCKETED POST DETAIL Date By (TL-3, 4-ROPE SHOWN) .21.05 Date Drawn By Scale 01.05 MW 5.17.05 Monita Workman None 04.05 MW VERSION 8.8	
Visions SOCKETED POST DETAIL Date By (TL-3, 4-ROPE SHOWN) .21.05 Date Drawn By Scale 01.05 MW 5.17.05 Manita Warkman None 04.05 MW VERSION 8.8	Visions SOCKETED POST DETAIL Date By (TL-3, 4-ROPE SHOWN) .21.05 Date Drawn By Scale 01.05 MW 5.17.05 Manita Warkman None 04.05 MW VERSION 8.8	
Visions SOCKETED POST DETAIL Date By (TL-3, 4-ROPE SHOWN) .21.05 Date Drawn By Scale 01.05 MW 5.17.05 Manita Warkman None 04.05 MW VERSION 8.8	Visions SOCKETED POST DETAIL Date By (TL-3, 4-ROPE SHOWN) .21.05 Date Drawn By Scale 01.05 MW 5.17.05 Manita Warkman None 04.05 MW VERSION 8.8	
SockETED POST DETAIL Date By .21.05 Date .01.05 MW .04.05 MW .10.05 MW	SockETED POST DETAIL Date By .21.05 Date .01.05 MW .04.05 MW .10.05 MW	RIFEN * USA INC.
Date By (TL-3, 4-ROPE SHOWN) .21.05 Date Drawn By Scale .01.05 MW 5.17.05 Manita Workman None .01.05 MW VERSION 8.8 VERSION 8.8 VERSION 8.8	Date By (TL-3, 4-ROPE SHOWN) .21.05 Date Drawn By Scale .01.05 MW 5.17.05 Manita Workman None .01.05 MW VERSION 8.8 VERSION 8.8 VERSION 8.8	
.01.05 MW Date Drawn By Scole .04.05 MW 5.17.05 Manita Warkman None .10.05 MW VERSION 8.8 Image: Contemportance Image: Contemportance	.01.05 MW Date Drawn By Scole .04.05 MW 5.17.05 Manita Warkman None .10.05 MW VERSION 8.8 Image: Contemportance Image: Contemportance	Date By (TL-3, 4-ROPE SHOWN)
04.05 MW 5.17.05 Manita Warkman None .10.05 MW VERSION 8.8	04.05 MW 5.17.05 Manita Warkman None .10.05 MW VERSION 8.8	Date Drawn By Scole
.10.05 MW VERSION 8.8	.10.05 MW VERSION 8.8	5.17.05 Manita Warkman None
.16.05 MW Dwg. No. WRSF-05-2050	.16.05 MW Dwg. No. WRSF-05-205a	VERSION 8.8
		.16.05 MW Dwg. No. WRSF-05-2050



FILE NAME =	USER NAME = pyrzanowskirb	DESIGNED -	REVISED -		CABLE BARRIER REPAIR	F.A. SECTION	COUNTY TOTAL SHEET
pw:\\IL084EBIDINTEG.1llinois.gov:PWIDOT\Do	cuments\IDOT Offices\District 1\Projects\D144	61 8R0AWIN ata\Design\D144616-sht-plan.dgn	REVISED -	STATE OF ILLINOIS	AT VARIOUS EXPRESSWAY MEDIANS	VAR. 2017-029GRR	VARIOUS 11 7
	PLOT SCALE = 100.0000 '/ in.	CHECKED -	REVISED -	DEPARTMENT OF TRANSPORTATION	HIGH TENSION GUARDRAIL DETAILS (GIBRALTAR)		CONTRACT NO. 62F47
	PLOT DATE = 6/28/2017	DATE -	REVISED -		SCALE: SHEET NO. OF SHEETS STA. TO STA.	FED. ROAD DIST. NO. 1 ILLINOIS FED. A	ID PROJECT

			-		
DATE:	09/13/0	07	APPROVER	RV	
GENER		ES			
information	n contact	Gibrattar, Inc	at 1-800-4	95-8957,	
anufacture					
shall be mir	imum 2500	PSI.			
st for bi-d	irectional	traffic flow.			
or traffic					
on traffic	. side or	pus (s.			
		installed on			
		es of 61 or			
TL-4 svst	en perfor	reper than 6:1 ms as a TL-3	and		
t be conta	cted for	various guideli	nes	· .	
acement					
	m is accep	oted by the F	HWA		
4					
D for prop	er Barrie	er" delineation			
/here solid	rock is er	ncountered:			
eted post.	continue (digging 12' dia ed plan depth	meter, 15'		
rst.					
n post, com	re drill a ouired ola	41 diameter h n depth, which	ole 18' deep		
	-		•		
		iging 24° diame n depth, which		'P	-
. of the fe	dou co pia				
r cable bar	rier syste	en shall be in:	stalled in NC	HRP	
		soil. Soil must			
inent to be	galvanize	ci.		· . · ·	
		Cable	Tension		
		-10F	8000		
		0	7600	•	
		10	7200		
		20	6800		
		30	6400		
		50	<u>6000</u> 5600		
•		60	5200		
		70	4800	•	
		80	4400		
		90	4000		
		100	3600		
		Allowable			
			art +/-		
	Г				
	ŀ	Deflection 9/3*	30.FT	ucing	
			28.FT		
1	-	8'	20.FT		
÷	. [7:	12.FT		
	. L	6'8*	10.FT		
			· · · · · ·		
				Anny - Marine and a strain of	- Page - Sadd
LIAR	\cap	hle Ra	rrier.Sv	stem	
and Road xas 78611	1			<u></u>	
8957	1		Pa	tent Pendi	ing
	000				
L-4	SCALE: N	TS DRAFTERS	EJ&TJ DA	TE: 09/13/	07
		•			



FILE NAME =	USER NAME = pyrzanowskirb	DESIGNED -	REVISED -			CABLE BARRIER REPAIR	F.A.	SECTION	COUNTY TOTAL SHEET
pw:\\IL084EBIDINTEG.1111no1s.gov:PWIDOT\Do	uments\IDOT_Offices\District_l\Projects\D144		REVISED -	STATE OF ILLINOIS		AT VARIOUS EXPRESSWAY MEDIANS	VAR.	2017-029GRR	VARIOUS 11 8
	PLOT SCALE = 100.0000 ' / in.	CHECKED -	REVISED -	DEPARTMENT OF TRANSPORTATION	HIGH	I TENSION GUARDRAIL DETAILS (TRINITY)			CONTRACT NO. 62F47
	PLOT DATE = 6/28/2017	DATE -	REVISED -		SCALE:	SHEET NO. OF SHEETS STA. TO STA.	FED. ROAD D	DIST. NO. 1 ILLINOIS FED. AID	D PROJECT

1. CASS-TL4 HAS BEEN SUCCESSFULLY TESTED TO NATIONAL COOPERATIVE HIGHWAY RESEARCH PROGRAM REPORT 350 TEST LEVEL 4 (NCHRP 350 TL4) AND ACCEPTED BY FHWA FOR VARIOUS POST SPACINGS. CASS CABLE TERMINAL (CCT) HAS BEEN SUCCESSFULLY TESTED AND APPROVED TO NCHRP TL3.

2. AN NCHRP 350 TL3 APPROVED TERMINAL (CCT) OR CASS-TL4 TRANSITION (VARIOUS) SHALL BE USED ON APPROACH AND DEPARTURE TERMINATIONS WHEN CASS-TL4 IS INSTALLED ON THE NATIONAL HIGHWAY SYSTEM (INHS). IF THE TERMINATION POINT IS LOCATED OUTSIDE THE CLEAR ZONE AND/OR PROTECTED BY OTHER MEANS (CRASHWORTHY DARIBLE, TERMINALS, ETC.), A NON-NCHRP 350 TL3 ANCHOR (CCA) MAY BE USED ON APPROACH AND DEPARTURE TERMINATION CASA MAY BE USED ON APPROACH AND DEPARTURE TERMINATIONS.

3. CASS-TL4 SHALL BE INSTALLED ON SHOULDERS OR MEDIANS WITH SLOPES OF B1 OR FLATTER WITHOUT OBSTRUCTIONS, DEPRESSIONS, ETC. THAT MAY SIGNIFICANTLY AFFECT THE STABLITY OF AN ERRANT VEHICLE (BRADNA OF BITE AND/OR APPROPRIATE FILL MATERIALS MAY BE RECURRED. THE DESIGNIFICANTSTALLER SHALL "FLATTER" OF YAE ON WATCH OF COOGRAPHICAL INCOMSISTENCIES THAT COLLD INTERFERE WITH THE ABILITY OF THE INSTALLER NO CONSISTENTLY MAINTAIN THE DESIGN MEIGHT (IN RELATION TO THE ERRAND) OF THE CABLES. PLEASE CONSULT THE CASS MANUAL(S) FOR INSTALLATIONS IN "DITCH SECTIONS". "DITCH SECTIONS"

4. CASS-TL4 POST SPACING MAY BE MODIFIED TO AVOID OBSTACLES THAT CONFLICT WITH THE INSTALLATION OF CASS-TL4 LINE POSTS. NO POST SPACE CAN EXCEED THE MAXIMUM POST SPACE LINIT OR 32-0° OR MAXIMUM POST SPACING ALLOWED BY PROJECT ENGINEER - WHICHEVER IS LESS REDUCING OR INCREASING POST SPACING AFFECTS DEFLECTION. CASS-TL4 MAY BE LATERALLY TRANSFERRED AT A RATE NOT TO EXCEED 30.1.

5. POST FOUNDATIONS MAY BE DRILLED THROUGH EXISTING PAVEMENT. TRINITY MAY ALLOW THE USE OF ALTERNATE LINE POST FOOTINOS IF SYSTEM IS INSTALLED WITH AN ACCEPTABLE MOWSTRIP APPLICATION - PLEASE CONTACT TRINITY.

6. FOR AESTHETIC PURPOSES TRINITY RECOMMENDS ALL SLEEVES, DRIVEN POSTS, AND LOWER CABLE RELEASE POSTS TO BE INSTALLED REASONABLY PLUMB (APPROXIMATELY '16' PER FOOT).

7. ALL CONCRETE SHALL HAVE A MINIMUM COMPRESSIVE STRENGTH OF 3,000 P.SL. PRIOR TO TENSIONING THE SYSTEM. TRINITY RECOMMENDS THE CONCRETE TO BE VIBRATED IN ACCORDANCE WITH THE LATEST APPLICABLE AGENCY SPECIFICATION.

8. CASS-TL4 SHALL BE INSTALLED IN WELL-DRAINED, COMPACTED, NCHRP REPORT 350 STANDARD SOLIS. IF SOIL DOESN'T MEET THIS CLASSIFICATION, IF SOLID ROCKOONORTE IS ENCOUNTERED BELOW BRADE OR IF SOIL 13 SUSCEPTABLE TO BEVERE FREEZETHAW CYCLES, PLEASE CONTACT TRINITY ABOUT ALTERNATE FROITING DESIGNING TRINITY SUGGESTS THE USE OF 'MOW STRIPS' FOR EROSION PREVENTION AND EASE OF MAINTENANCE / INSTALLATION.

9. PLEASE SEE SPECIFYING AGENCY (OR MUTCD) FOR PROPER "BARRIER" DELINEATION.

10. PLEASE CONTACT TRINITY OR CONSULT THE DESIGN, INSTALLATION, OR REPAIR MANUAL(S) FOR ADDITIONAL INFORMATION.

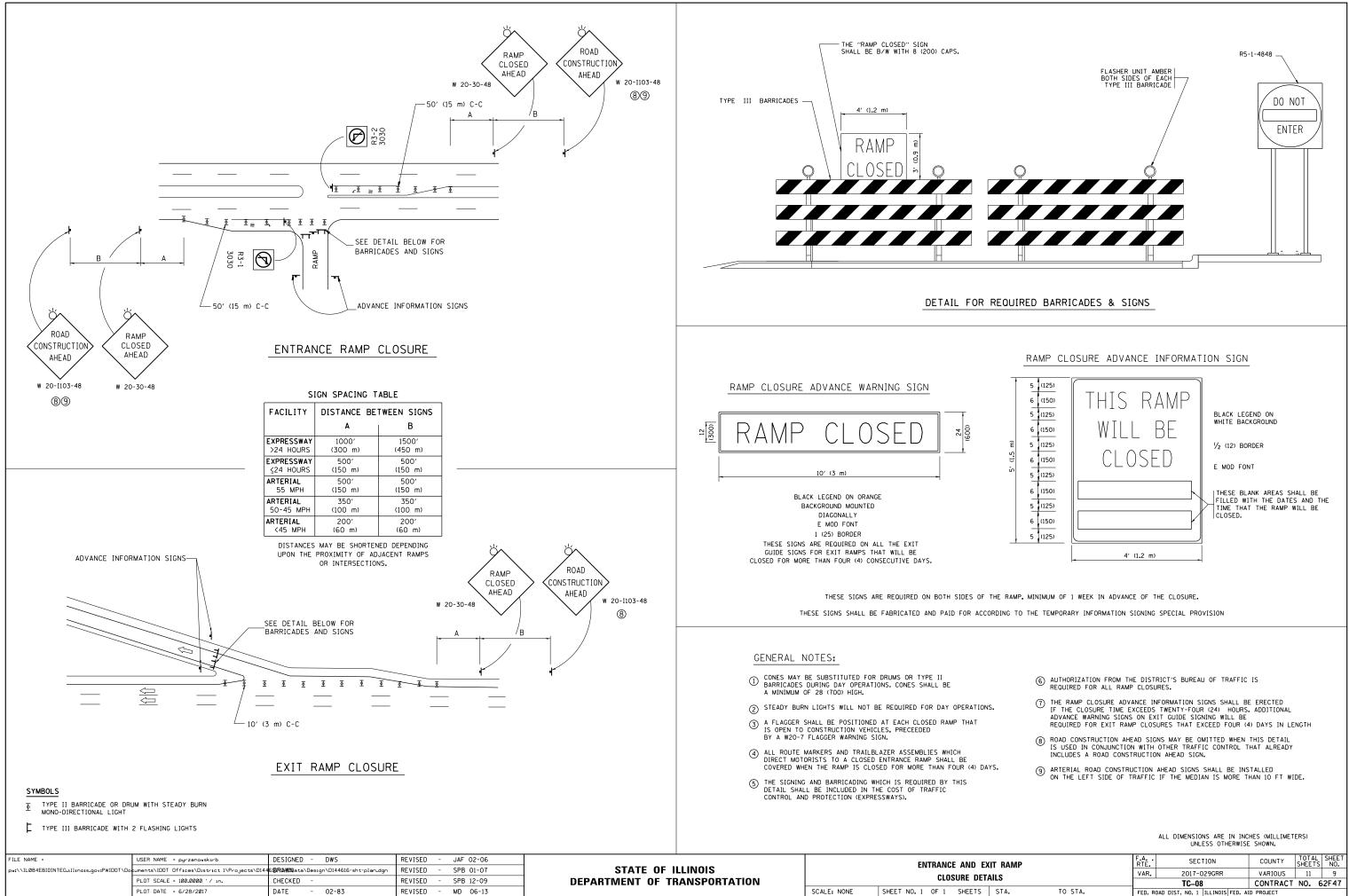
TRINITY HIGHWAY PRODUCTS, LLC. EMAIL: 2525 STEMMONS FREEWAY PRODUCT.INFO@TRIN.NET DALLAS, TX 75207 PHONE: (800) 644-7976

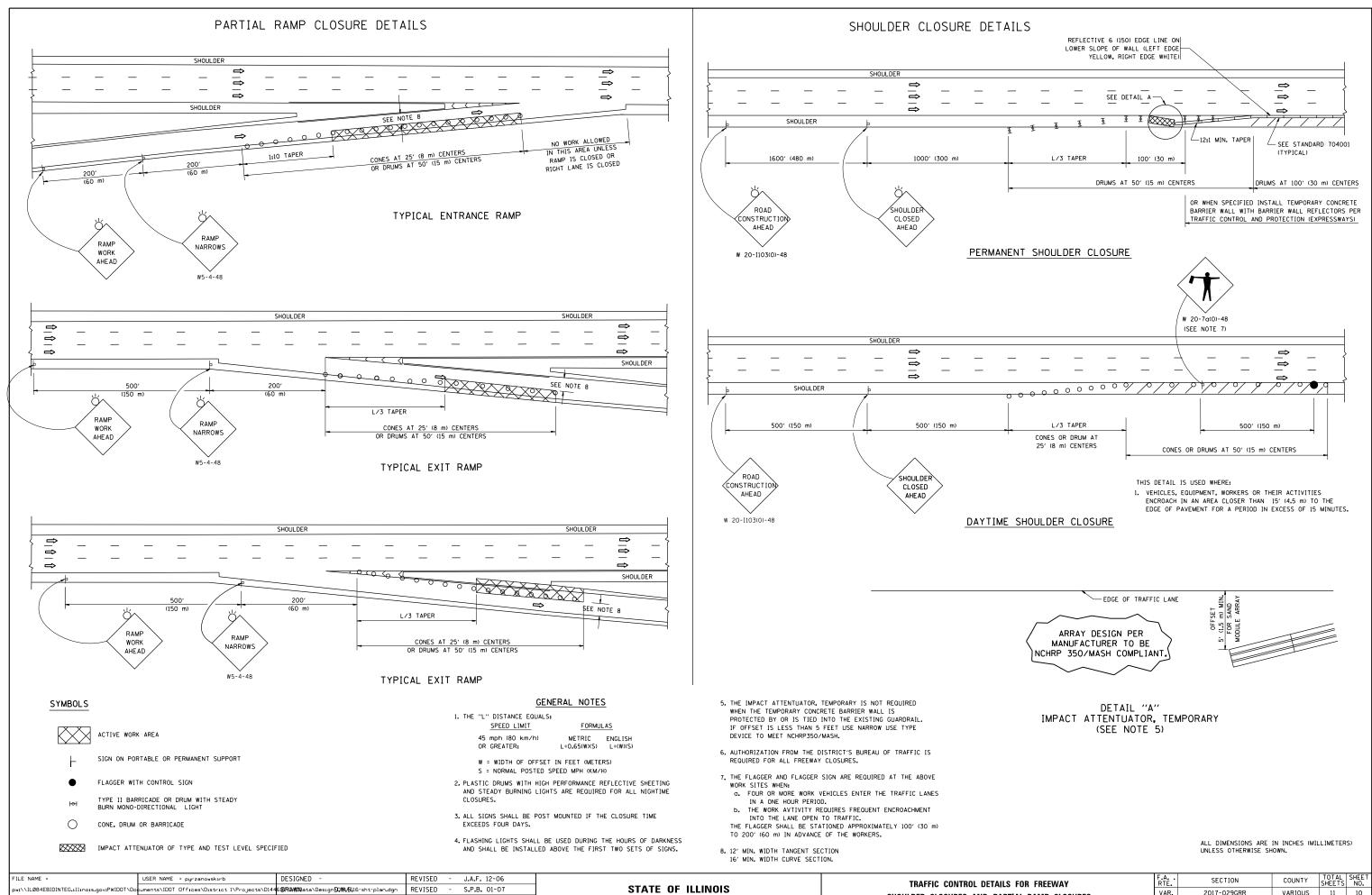
l.	HART	ETE FOOTING G	CONCR	AIL	V STRIP DET	MO
ľ	REBAR RING	TUBE SLEEVE	FOOTING	WIDTH	DEPTH	MOW STRIP
	YES	27" MIN,	30* MIN			NONE
ł	NO	15" MIN.	27" MIN	3' MIN.	6" MIN.	HMA
	NO	15" MIN.	24" MIN	3' MIN.	8° MIN.	HMA
Ł	NO	15" MIN	24" 54101	2' MIN	3" AAINI	RC

CHART DOES NOT APPLY TO <u>TERMINAL POSTS 1 THRU 8</u> * MOW STRIP OR PAVEMENT HMA = HOT MIX ASPHALT (<u>NOT</u> RECYCLED ASPHALT PAVEMENT) RC = REINFORCED CONCRETE (3,000 P.S.I. MINIMUM)

No.	CASS-TL4 POST OPTIONS
1	CCT - TERMINAL POST 1 - 9 - IN CONCRETE
2	CCT - TERMINAL POST 1 - 9 - WITH SOIL PLATE
	CASS-TL4 POST - IN CONCRETE
	CASS-TL4 POST - DRIVEN
	CASS-TL4 POST - BASE-PLATED
6	CASS-TL4 POST - IN DRIVEN SLEEVE
	6A - DRIVEN SLEEVE - WITH NOTCH
	6B - DRIVEN SLEEVE - WITH SOIL PLATE

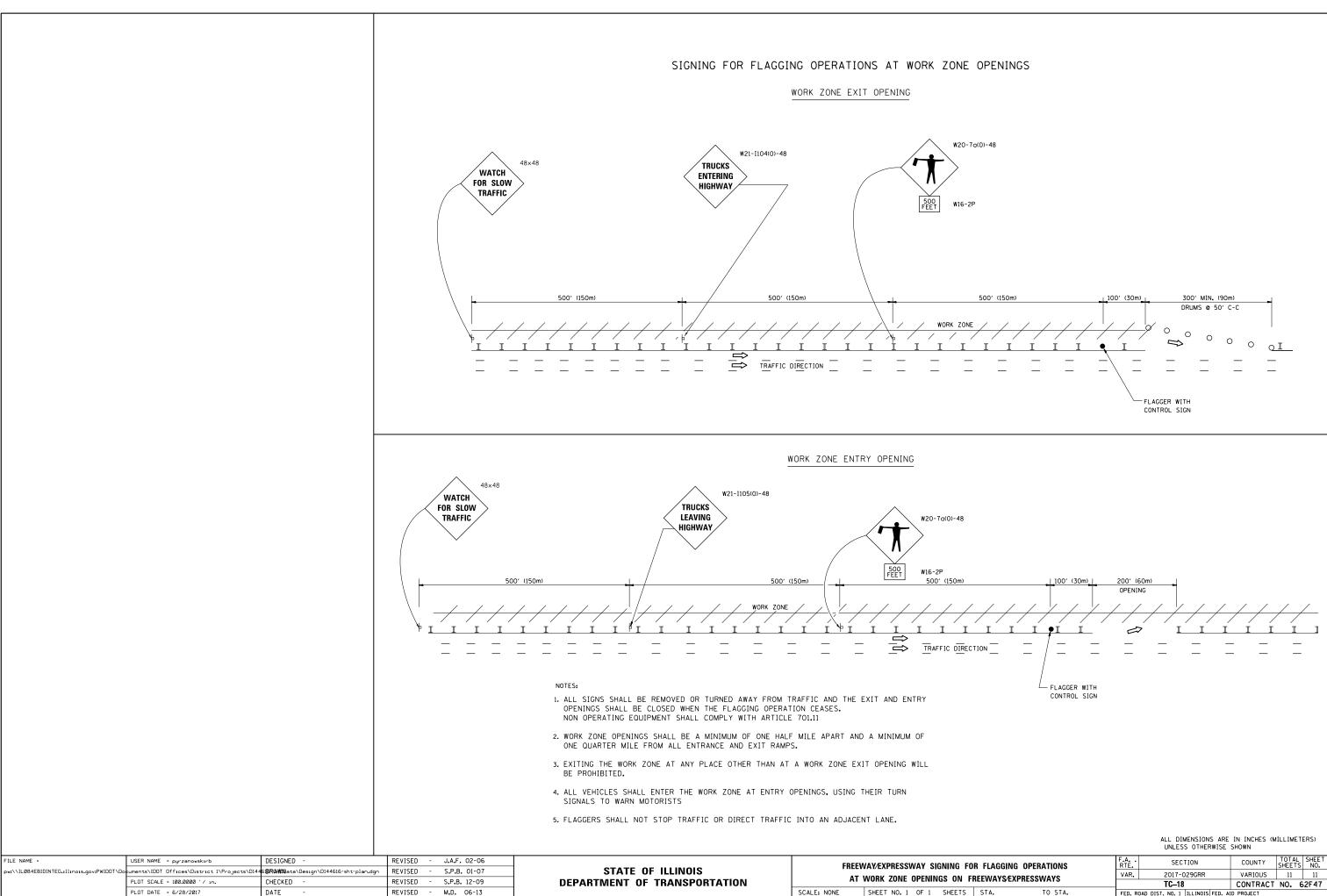
-	CASS-TL4 3-CABLE GUARDRAIL SAFETY SYSTEM	GALV SPEC: SHIPPING WT: DRW: E.A.S. 4/11/2 CPIK: G.N. 4/11/2 SHT: 1 OF 5 SIZE:	2003
S-TL4	TRINITY HIGHWAY		REV 3





FILE NAME =	USER NAME = pyrzanowskirb	DESIGNED -	REVISED - J.A.F. 12-06			TRAFFIC CONTROL DETAILS
pw:\\ILØ84EBIDINTEG.1111no1s.gov:PWIDOT\Do	cuments\IDOT_Offices\District_l\Projects\D144	618R0AW1N)ata\Design D0WA-9616-sht-plan.dgn	REVISED - S.P.B. 01-07	STATE OF ILLINOIS		
	PLOT SCALE = 100.0000 ' / in.	CHECKED -	REVISED - S.P.B. 12-09	DEPARTMENT OF TRANSPORTATION	SH	IOULDER CLOSURES AND PART
	PLOT DATE = 6/28/2017	DATE - 11-96	REVISED - M.D. 06-13		SCALE: NONE	SHEET NO. 1 OF 1 SHEETS

TIAL RAMP CLOSURES		VAR. 2017-029GRR			VARIOUS	11		10					
		TC-17			CONTRACT NO. 62F4			2F47	Í				
STA.	TO STA.	FED.	ROAD	DIST.	NO. 1	ILLIN	OIS FED.	. AI	D PROJECT				ĺ
													Î



			UNLESS OTHERWISE	SHOWN				
FOR FLAGGING OPERATIONS FREEWAYS/EXPRESSWAYS		F.A RTE.	SECTION	COUNTY	COUNTY TOTAL SHEETS			
		VAR.	2017-029GRR	VARIOUS	11	11		
TREEWATSEAFRESSWATS			TC-18 CONTRA			NO. 62F47		
	STA. TO STA.	FED. R	DAD DIST. NO. 1 ILLINOIS FED. A	ID PROJECT				