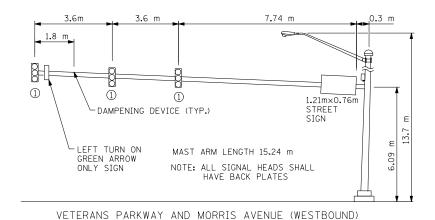
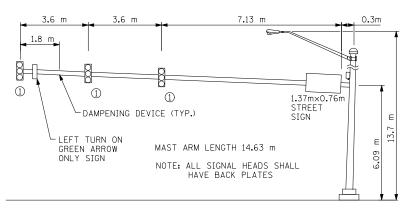


VETERANS PARKWAY AND MORRIS AVENUE (SOUTHBOUND)



MIN. DEPTH



VETERANS PARKWAY AND GREENWOOD AVENUE (WESTBOUND)



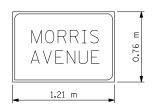


20mm BORDER 200mm BURDER 200mm D SERIES LETTERS 2 SIGNS REQUIRED= 0.81 SQ M EACH = 1.62 SQ M

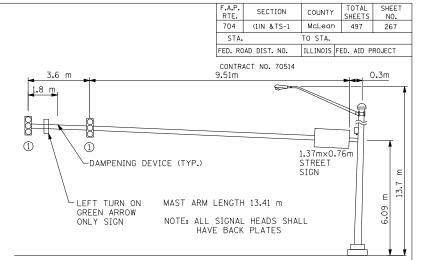


20mm BORDER 200mm D SERIES LETTERS 2 SIGNS REQUIRED= 1.04 SQ M EACH = 2.08 SQ M

NOTE: REFER TO I.D.O.T. STANDARD

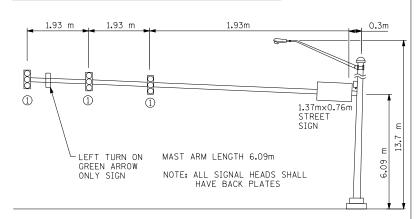


20mm BORDER 200mm D SERIES LETTERS 2 SIGNS REQUIRED= 0.91 SQ M EACH = 1.81 SQ M



F.A.P. RTE.

SIX POINTS ROAD MORRIS AVENUE (SOUTHBOUND)



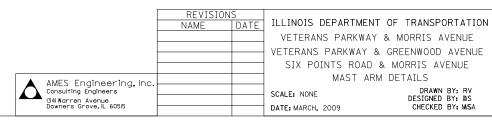
SIX POINTS ROAD MORRIS AVENUE (EASTBOUND)

LEFT TURN ON GREEN ARROW ONLY

R10-5L (0.6mX0.7m) 8 SIGNS REQUIRED - 0.45 SQ.M EACH - 0.45 SQ.M EACH

TYPE A SHEETING REQUIRED THIS SIGN SHALL BR LOCATEDO.15m TO O.3M TO THE RIGHT OF EACH 3 SECTION MAST ARM MOUNTED LEFT TURN SIGNAL. PLUS ADJACENT TO EACH POST MOUNTED 3-SECTION LEFT TURN LANE

TS-18



	MORRIS	LENGTH	DIAMETER	DEPTH	BED ROCK	
	N.E.	12 . 19m	750mm	4.6m	0.0	
	N.W.	15.24m	750mm	5.2m	0.0	
	S.E.	14.02m	750mm	4.6m	0.0	
	S.W.	15.24m	750mm	5.2m	0.0	
	VETERANS PARWAY GREENWOOD	/				
	N.E.	14.63m	750mm	4.6m	0.0	
	N.W.	14 . 63m	750mm	4.6m	0.0	
φ.	S.E.	8.53m	750mm	4.6m	0.0	
\$ I IME	SIX POINTS ROAD/ MORRIS					
او	N.E.	13.41m	750mm	4.6m	0.0	
[8]	N.W.	11 . 58m	750mm	4.6m	0.0	
4/2010	S.E.	6.09m	750mm	4.6m	0.0	
[2	S.W.	12 . 8m	750mm	4.6m	0.0	

FOUNDATION FOUNDATION

VETERANS PARWAY/MAST ARM