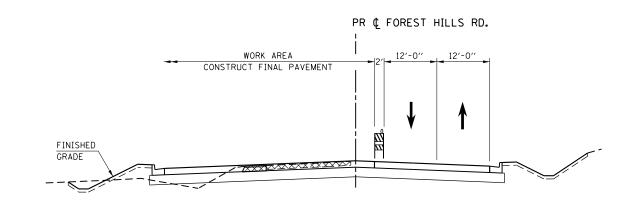
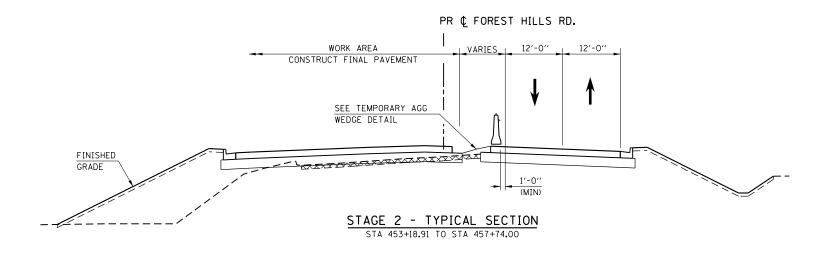
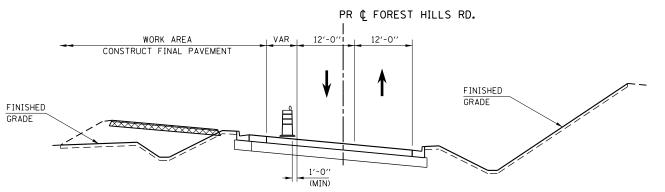


STAGE 2 - TYPICAL SECTION
STA 450+00.00 TO STA 453+18.91

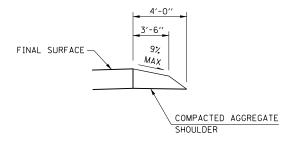


STAGE 2 - TYPICAL SECTION
STA 457+74.00 TO STA 462+78.00





STAGE 2 - TYPICAL SECTION
STA 462+78.00 TO STA 466+17.00



TEMPORARY AGG WEDGE DETAIL

LEGEND

SOR∄

TYPE II BARRICADE OR DRUM WITH
STEADY BURN BI-DIRECTIONAL LIGHT

 \square

TEMPORARY CONCRETE BARRIER

E E

EX PAVEMENT, EX SHOULDER, OR TEMPORARY PAVEMENT REMOVAL



	USER NAME = rgoertz	DESIGNED	-	RG	REVISED	-
		DRAWN	-	TRF	REVISED	-
	PLOT SCALE = 20.0000 '/ in.	CHECKED	-	CMS	REVISED	-
IG INC	PLOT DATE = 7/26/2013	DATE	-	APRIL 30, 2013	REVISED	-