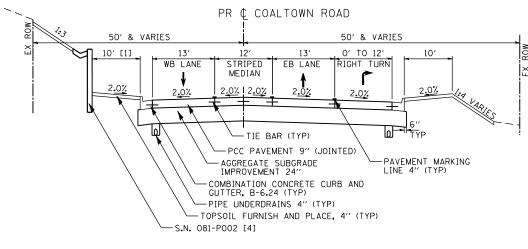
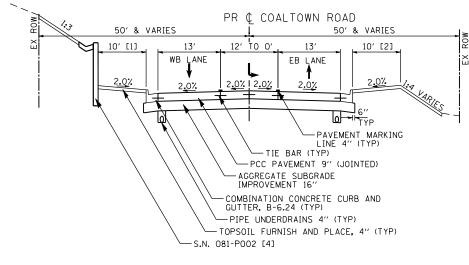


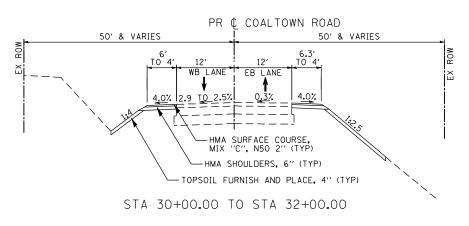
STA 16+50.00 TO STA 18+16.85



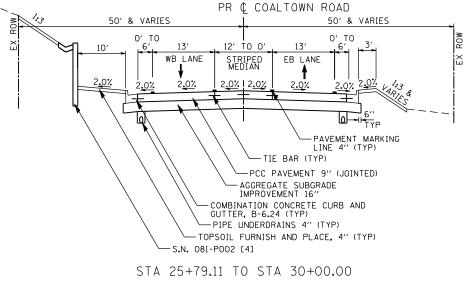
STA 18+16.85 TO STA 22+07.13







("(")	CIOIDA GIOUD, IIIC. CONSULTING ENGINEERS 5507 North Cumberland Avenue, Suite 402 Chicago, Illingia 80656	USER NAME = ntumbev	DESIGNED -	REVISED - ADDENDUM 1 8/15/2013	3 STATE OF ILLINOIS DEPARTMENT OF TRANSPORTATION	FAP 595 (JOHN DEERE ROAD) PROPOSED TYPICAL SECTIONS		F.A.P.	SECTION	COUNTY TOTAL SHEET
			DRAWN -	REVISED -				595	(142-1)R & 142-1HB	ROCK ISLAND 507 34
		PLOT SCALE = 20.0000 ' / IN.	CHECKED -	REVISED -						CONTRACT NO. 64B84
		PLOT DATE = 8/14/2013	DATE - 8/14/2013	REVISED -		SCALE:	SHEET NO. OF SHEETS STA. TO STA.	ILLINOIS FED. AID PROJECT		AID PROJECT



[1] 8' SHELF FROM STA 12+50 TO STA 18+25

- [2] 3' SHELF FROM STA 24+50 TO STA 25+79.11
- [3] CURB AND GUTTER SHALL BE MONOLITHIC WITH THE PCC BASE COURSE WIDENING FROM STA 10+00 LT TO STA 11+34 LT

CURB AND GUTTER SHALL BE MONOLITHIC WITH THE PCC CONCRETE PAVEMENT FROM STA 10+00 RT TO STA 11+09 RT

[4] S.N. 081-P002 FROM STA 18+89.06 TO STA 27+37.02