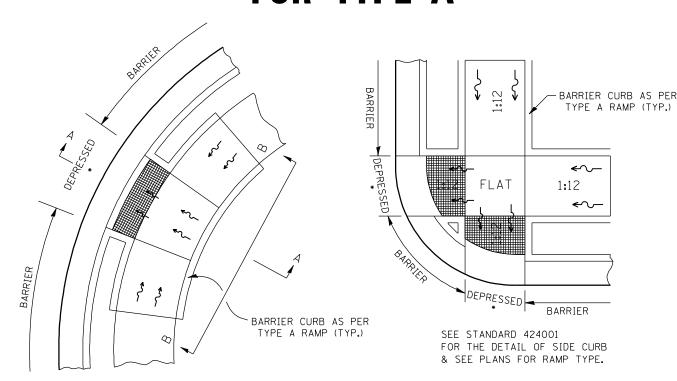
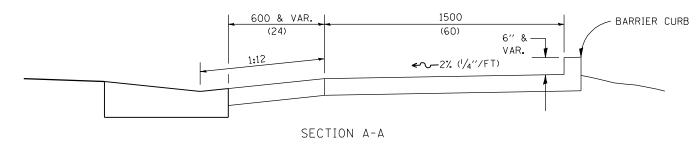

DISABLED RAMP DETAIL FOR TYPE A



ALL DIMENSIONS ARE IN MILLIMETERS (INCHES) UNLESS OTHERWISE NOTED.

* SEE NOTE BELOW





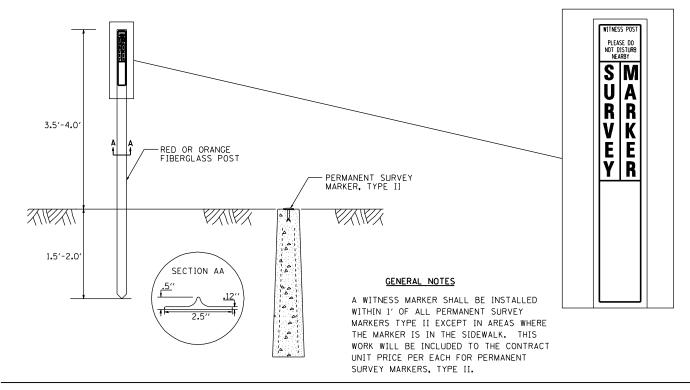
SECTION B-B

NOTES: THIS DETAIL TO BE USED IN CONJUNCTION WITH STATE STANDARD 424001. THE MAXIMUM ALLOWABLE CROSS SLOPE FOR SIDEWALK IS 2% ($^{1}\!/_{\!4}$ "/FT). THE MAXIMUM ALLOWABLE SIDEWALK GRADE IS $8\% (\frac{1}{12}"/FT)$. IF SPACE LIMITATIONS PROHIBIT THE USE OF THE 1:12 SLOPE, THEN SLOPES BETWEEN 1:10 ARE 1:12 ARE PERMITTED FOR A MAXIMUM RISE OF 150 (6). SLOPES 1:8 AND 1:10 ARE ALLOWED FOR A MAXIMUM RISE OF 75 (3). SLOPES STEEPER THAN 1:8 ARE

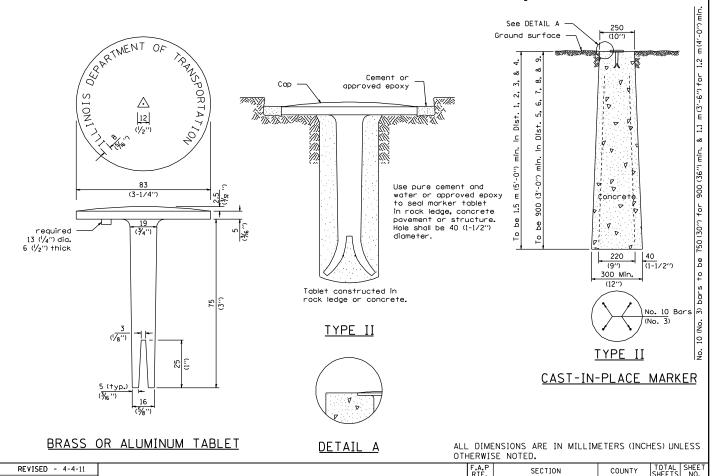
THE DEPRESSED CURB IS NOT STANDARD. THE RISE IS $13(\frac{1}{2})$ INSTEAD OF $40(\frac{1}{2})$.

REVISED - 10-15-10

WITNESS MARKER FOR PERMANENT SURVEY MARKERS, TYPE II



PERMANENT SURVEY MARKERS, TYPE II



REGION 2 / DISTRICT 2 STANDARD

SCALE: 40.0000 '/ IN SHEET NO. OF SHEETS STA.

REVISED

REVISED

TO STA.

595

(142-1)R & 142-1HB

ROCK ISLAND 507 374 CONTRACT NO. 64B84