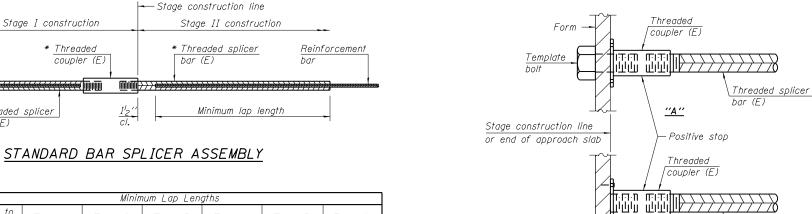
PART "B" SHEET 88 OF 136



INSTALLATION AND SETTING METHODS

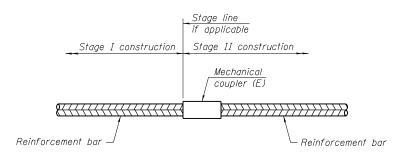
<u>"B"</u>

Form

Threaded splicer

bar (E)

"A": Set bar splicer assembly by means of a template bolt. "B" : Set bar splicer assembly by nailing to wood forms or cementing to steel forms. (E): Indicates epoxy coating.



STANDARD MECHANICAL SPLICER

Location	Bar size	No. assemblies required

Bar size to Table 1 Table 2 Table 3 Table 4 Table 5 Table 6 be spliced 2'-7" .3′-.3′ 3′-8′′ 1'-9' 2'-5' 2'-11' 2'-1" 2'-11'' 3'-1'' 3′-6′′ 3′-10′′ 4'-5" 2'-9" 3'-10' 4'-2" 4'-8'' 5'-2" 5'-10''

5′-5′

6'-10''

6'-2'

7′-9′

6'-9'

7'-8"

9′-8′′

Table 1: Black bar, 0.8 Class C

* Threaded_splicer

bar (E)

Reinforcement

Table 2: Black bar, Top bar lap, 0.8 Class C

Table 3: Epoxy bar, 0.8 Class C

3′-8′′

4'-7''

Table 4: Epoxy bar, Top bar lap, 0.8 Class C

Table 5: Epoxy bar, Class C

Table 6: Epoxy bar, Top bar top, Class C

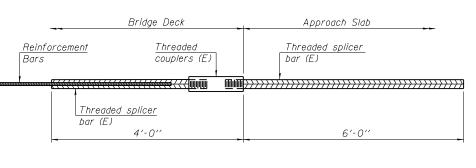
Threaded splicer bar length = min. lap length + $1\frac{1}{2}$ " + thread length

5'-1"

6'-5'

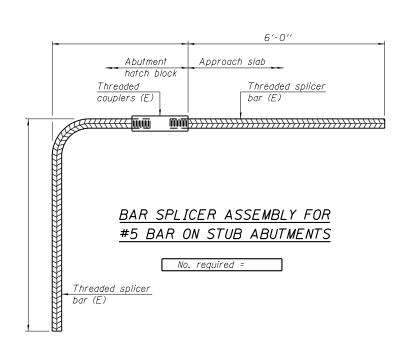
* Epoxy not required on Bar Splicer Assembly components used in conjunction with black bars.

l ocation	Bar	No. assemblies	Table for minimum	
Locarion	size	required	lap length	
N. Abut.	#5	10	3	
S. Abut.	#5	10	3	



BAR SPLICER ASSEMBLY FOR #5 BAR ON INTEGRAL OR SEMI-INTEGRAL ABUTMENTS

No. required =



NOTES

Splicer bars shall be deformed with threaded ends and have a minimum 60 ksi yield strength.

All reinforcement shall be lapped and tied to the splicer bars. Bar splicer assemblies shall be epoxy coated according to the requirements for reinforcement bars. See Section 508 of the Standard Specifications.

See approved list of bar splicer assemblies and mechanical splicers for alternatives.

BSD-1

1-27-12

FILE NAME = Oak Crest Rd. over I-72.dgn	USER NAME =	DESIGNED - SAL	REVISED -
		CHECKED - MTH	REVISED -
	PLOT SCALE =	DRAWN - TJW	REVISED -
	PLOT DATE =	CHECKED - MTH	REVISED -

STATE OF ILLINOIS **DEPARTMENT OF TRANSPORTATION** BAR SPLICER ASSEMBLY AND MECHANICAL SPLICER DETAILS OAK CREST RD. (TR-171) OVER F.AI.-72 - S.N. 084-0151 SHEET NO. 7 OF 8 SHEETS

F.A.I. RTE.				COUNTY	TOTAL SHEETS	SHEET NO.
72	•		SANGAMON	194	146	
• (84-10-1RS-3, 84-10-2RS-R)BR,I				CONTRACT	NO. 7	2090
FED. RC	AD DIST. NO. 6	ILLINOIS	FED. AI	D PROJECT		