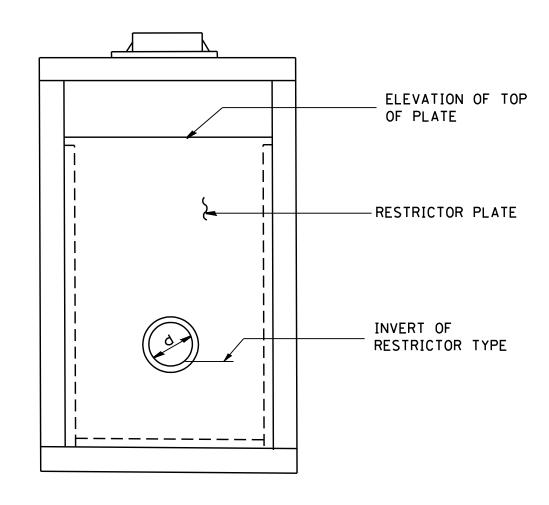
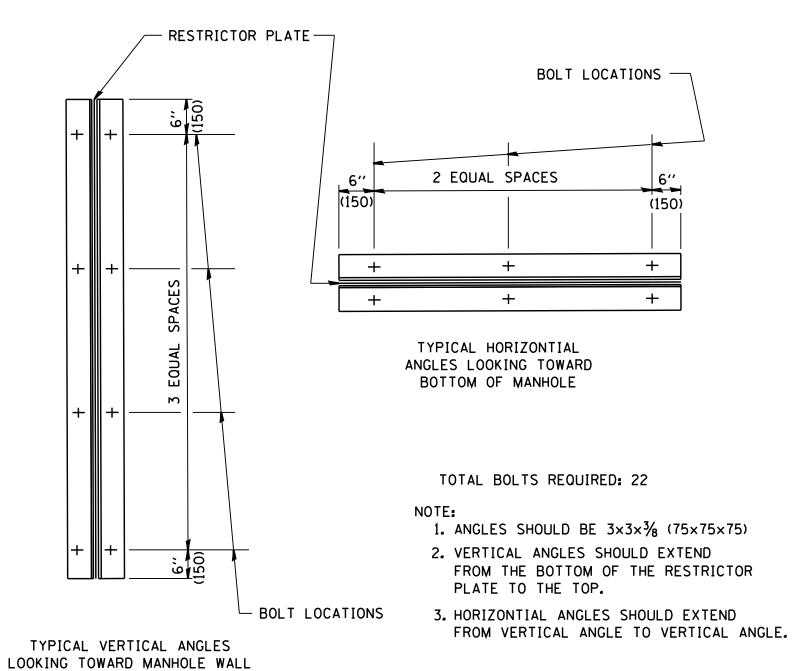
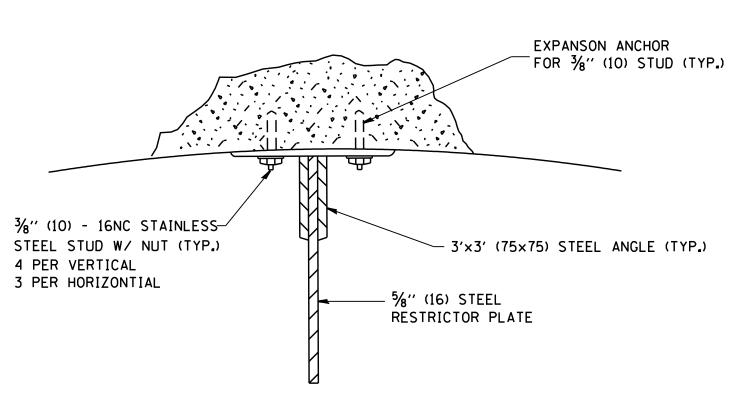


SECTION B-B



SECTION C-C

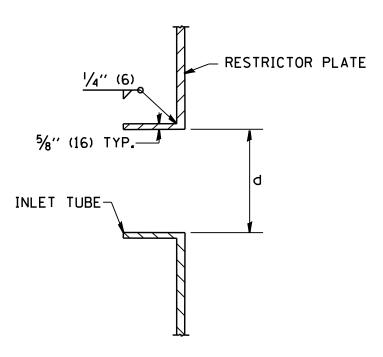




ANGLE FASTENER DETAIL

NOTES:

- 1. ALL STEEL ANGLES AND PLATES TO BE
- GALVANIZED AFTER FABRICATION.
- 2. ALL RESTRICTOR PLATES, ANGLES AND HARDWARE TO BE INCLUDED IN THE COST OF THE MANHOLE.
- 3. BASIS OF PAYMENT: "MANHOLES TYPE A, 6 FT. (1.8 m)-DIAMETER, TYPE 1 FRAME, CLOSED LID, RESTRICTOR PLATE" EACH



INLET TUBE DETAIL

RESTRICTOR TYPE							
1	2	3	4	5	6		
RE-ENTRANT TUBE	SHARP EDGED	SOUARE EDGED	RE-ENTRANT TUBE	SQUARE EDGED	ROUNDED		
LENGTH: 1/2 TO 1 DIA.		STREAM CLEARS SIDES	LENGTH: 2-1/2 DIA.	LENGTH: 2-1/2 DIA.			
C= . 52	C= . 61	C=.61	C=.73	C= . 82	C=.98		

VALUES OF "C" FOR CIRCULAR AND SQUARE ORIFICES

STEEL ANGLE BOLTING DETAILS

ALL DIMENSIONS ARE IN INCHES (MILLIMETERS) UNLESS OTHERWISE SHOWN.

FILE NAME =	USER NAME = gaglianobt	DESIGNED - R. SHAH	REVISED -	R. SHAH 10-25-94
W:\diststd\22x34\bd12.dgn		DRAWN -	REVISED -	E. GOMEZ 08-28-00
	PLOT SCALE = 50.000 '/ IN.	CHECKED -	REVISED -	M. GOMEZ 01-08-01
	PLOT DATE = 1/4/2008	DATF - 09-09-94	REVISED -	

STATE OF ILLINOIS				
DEPARTMENT OF TRANSPORTATION				

MANHOLE WITH RESTRICTOR PLATE				F.A RTE.	SEC1	TION	COUNTY	TOTAL SHEETS		
				В	D600-04	(BD-12)	CONTRACT	NO.		
	SCALE: NONE	SHEET NO. 1 OF 1	SHEETS	STA.	TO STA.	FED. R	ROAD DIST. NO. 1 ILLINOIS FED. AID PROJECT			