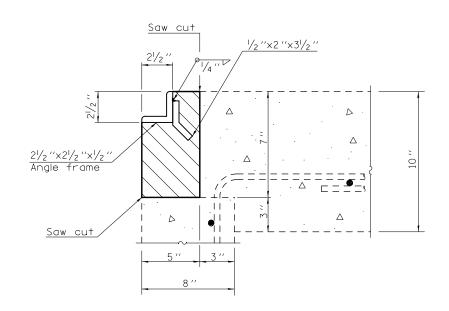
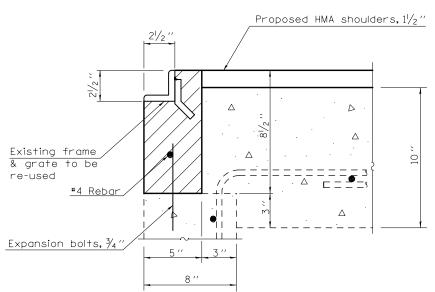
DETAIL FOR INLET BOXES TO BE ADJUSTED (SPECIAL)

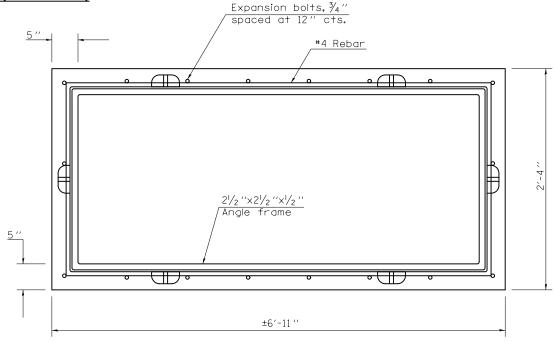
S.N. 057-0132



DETAIL "A" – **EXISTING**

Concrete Removal



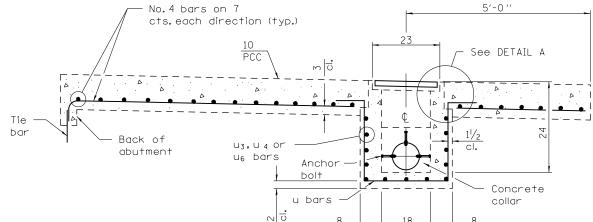


DETAIL "A" - PROPOSED

Class S.I. Concrete

<u>PLAN - PROPOSED</u> (GRATING OMITTED FOR CLARITY)

No.4 bars on 7



PROFILE BRIDGE APPROACH SHOULDER PAVEMENT AND DRAIN

NOTES:

EXPANSION BOLTS SHALL EXTEND A MINIMUM OF 4" INTO THE PROPOSED CONCRETE.

ALL WORK AND MATERIALS SHALL BE IN ACCORDANCE WITH APPLICABLE PORTIONS OF SECTION 602.

THIS WORK WILL BE PAID FOR AT THE CONTRACT UNIT
PRICE EACH FOR "INLET BOXES TO BE ADJUSTED (SPECIAL)"
WHICH SHALL INCLUDE ALL LABOR, EQUIPMENT AND MATERIAL
NECESSARY TO COMPLETE THE WORK.

ESTIMATED QUANTITIES:

(PER EACH INLET BOXES TO BE ADJUSTED (SPECIAL)

CONCRETE REMOVAL = 0.15 CU YD
CLASS S.I. CONCRETE = 0.18 CU YD
REINFORCEMENT BARS = 11.4 LBS
EXPANSION BOLTS, 3/4" = 18.0 EACH

FILE NAME =	USER NAME = piersonbr	DESIGNED	-	GAE	REVISED	-	
c:\pw_work\pwidot\piersonbr\d0184863\D5	0648-sht-details.dgn	DRAWN	-	BBP	REVISED	-	
	PLOT SCALE = 40.0000 '/ in.	CHECKED	-		REVISED	-	
	PLOT DATE = 8/26/2011	DATE	-	08/03/11	REVISED	-	

STATE OF ILLINOIS									
DEPARTMENT OF TRANSPORTATION									

SCALE: NONE

DETAIL FOR INLET BOXES	F.A.I. RTE.	SECTION	COUNTY	TOTAL SHEETS	SHEET NO.
TO BE ADJUSTED (SPECIAL)	74	(57-23,57-24)RS-1	MCLEAN	175	101
TO BE ADDOOTED (OF EDIAL)	CONTRACT NO. 7064				
SHEET NO 1 OF 1 SHEETS STA TO STA	EED DO	AD DICT NO. THE THOTE SED AT	DDO ICCT		