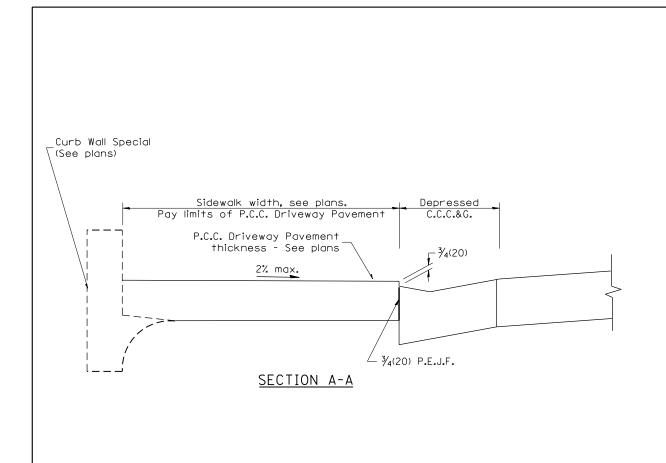


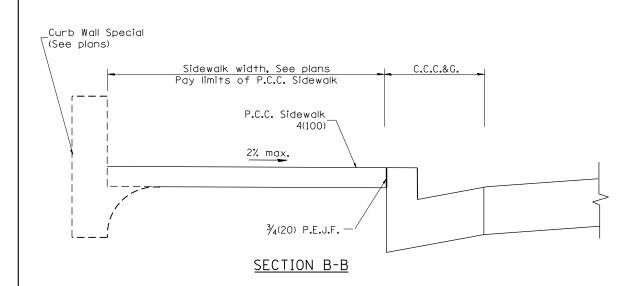
<u>PLAN</u>

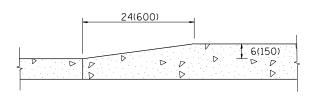
- 1. The sidewalk area located within the pay limits of P.C.C. Driveway Pavement will be of the same thickness and construction as the P.C.C. Driveway Pavement.
- 2. Combination Concrete Curb & Gutter shall be depressed in accordance with Standard 606001.
- 3. Exceptions to the radius flare/property line relationship are as shown in the plans for common entrances, with jointly executed access permits.
- 4. Refer to State Standard 424026 for detectable warnings at busy commercial entrances.

All dimensions are in inches (millimeters) unless otherwise noted.

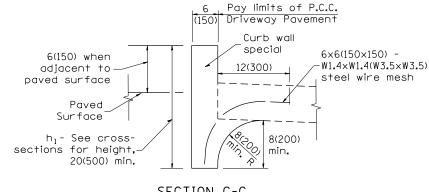
01-01-97 RENUM. C-103.07, NEW REVISION BOX T.P. SECTION COUNTY URBAN ENTRANCES, SPECIAL DESIGN FOR CLOSELY SPACED ENTRANCES REFERENCES STATE OF ILLINOIS 02-01-99 CORRECT SHEET 2 TITLE J.A. (WITH PAVEMENT EDGE CURB BETWEEN ENTRANCES) 10-16-06 REVISED TO 2007 SPEC.
03-15-12 REMOVED HATCHING ON RAMPS M.A. **DEPARTMENT OF TRANSPORTATION** CANDESS SHT. 1 OF 2 CONTR.
CADD STD. 423116-D4 FED. ROAD DIST. NO. | ILLINOIS FED. AID PROJECT CONTRACT NO. NOT TO SCALE



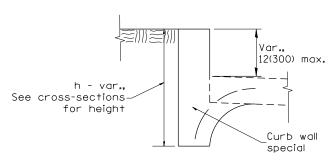




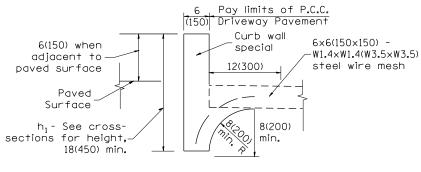
<u>DETAIL 'A'</u> Curb Height Taper Detail



SECTION C-C TYPICAL APPLICATION BETWEEN DRIVEWAYS



ALTERNATE TREATMENT WITH TURF BORDER



SECTION D-D TYPICAL APPLICATION BETWEEN DRIVEWAYS

CURB WALL - SPECIAL

Measurement formula: $h_1 \times length$ constructed = Payment area in square feet(square meters)

GENERAL NOTES

- The Curb Wall, Special, shall be poured monolithically with the adjacent P.C.C. Driveway Pavement or P.C.C. Sidewalk.
- 2. All provisions of Sections 424 and 606 of the Standard Specifications shall apply unless otherwise shown.

All dimensions are in inches (millimeters) unless otherwise noted.

STATE OF ILLINOIS
DEPARTMENT OF TRANSPORTATION

URBAN ENTRANCES, SPECIAL DESIGN FOR CLOSELY SPACED ENTRANCES

(WITH PAVEMENT EDGE CURB BETWEEN ENTRANCES)

NOT TO SCALE

OUNTY STALL SHEETS NO.

SHT. 2 OF 2

CONTRACT NO.

F.A. RTE. SECTION COUNTY SHEETS NO.

COUNTY SHEETS NO.

COUNTY SHEETS NO.

F.A. RTE. SECTION COUNTY SHEETS NO.

COUNTY SHEETS NO.

COUNTY SHEETS NO.

COUNTY SHEETS NO.

F.A. RTE. SECTION COUNTY SHEETS NO.

COUNTY SHEETS NO.