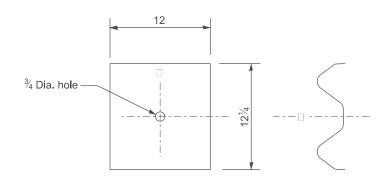
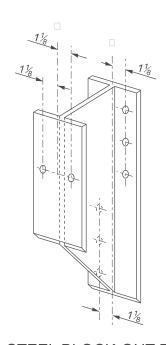


STEEL POST CONSTRUCTION

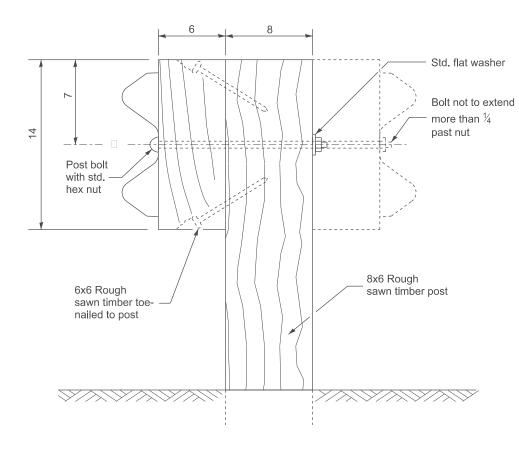


NOTE

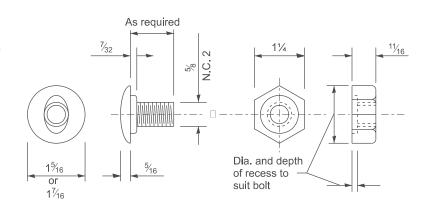
Plate A shall be placed between rail element and block-out at non-splice mounting points only when steel block-outs are used.



STEEL BLOCK-OUT DETAIL



WOOD POST CONSTRUCTION



POST OR SPLICE BOLT & NUT

PLATE A

All dimensions are in inches unless otherwise noted.

	USER NAME = thomas.cox	DESIGNED -	REVISED -	STATE OF ILLINOIS DEPARTMENT OF TRANSPORTATION	STEEL PLATE BEAM GUARDRAIL, TYPE A, 6.75 FOOT POSTS		SECTION	COUNTY	TOTAL SHEET
		DRAWN -	REVISED -						0
		CHECKED -	REVISED -				DISTRICT 4 DETAIL NO. 630011 CC		T NO.
	PLOT DATE = 11/11/2024	DATE -	REVISED -		SCALE: NOT TO SCALE SHEET 0002 OF 4 SHEETS STA. TO STA.		ILLINOIS FED. AID PROJECT		

FILE NAME: c:\pw_work\pwidot\illinois.gov_thc