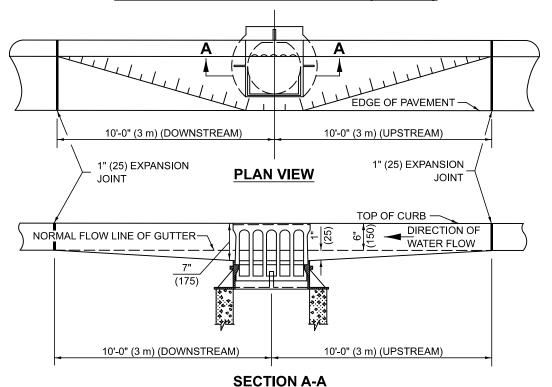
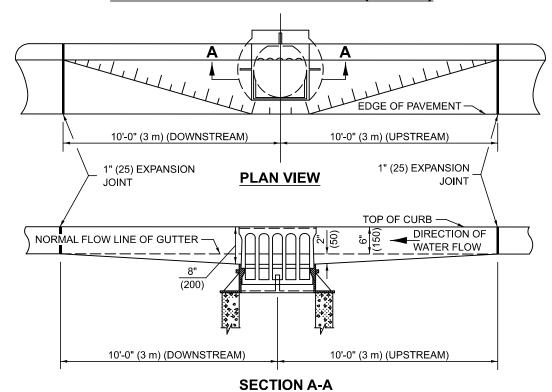
# **GUTTER DEPRESSION 1" (25mm)**



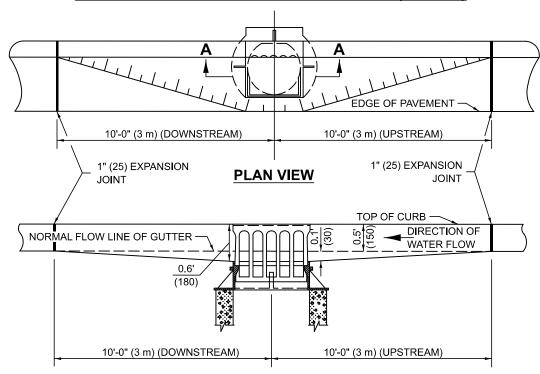
# **GUTTER DEPRESSION 2" (50mm)**



# **GENERAL NOTES**

- 1. THE TWO EXPANSION JOINTS SHALL BE PLACED AS SHOWN IN STANDARD 606001.
- 2. THE GUTTER GRADE SHALL BE DEPRESSED AT ALL INLETS, CATCH BASINS AND MANHOLES UNLESS OTHERWISE SPECIFIED IN THE PLANS.
- 3. THE COST OF THIS WORK SHALL BE INCLUDED IN THE COST OF THE VARIOUS PAY ITEMS OF WORK INVOLVED.

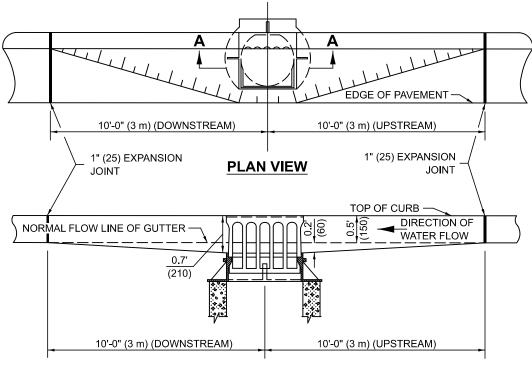
### **GUTTER DEPRESSION 0.1 FOOT (30mm)**



#### \_\_\_\_

### **GUTTER DEPRESSION 0.2 FOOT (60mm)**

**SECTION A-A** 



#### **SECTION A-A**

Note: All dimensions are in INCHES (millimeters) unless otherwise shown.

DISTRICT 5 DETAIL NO. 606AAAAA							
F.A. RTE	RTE. SECTION		COUNTY	TOTAL SHEETS	SHEET NO.		
			CONTRACT NO.				
THE POST OF THE PO							

= Eric.Thomas	DESIGNED -	REVISED _ 11/06	
	DRAWN -	REVISED -	STATE OF ILLINOIS
E = \$SCALE\$	CHECKED -	REVISED -	DEPARTMENT OF TRANSPORTATION
- 12/7/2022	DATE	DEVICED	1

USER NAME

PLOT SCALE