
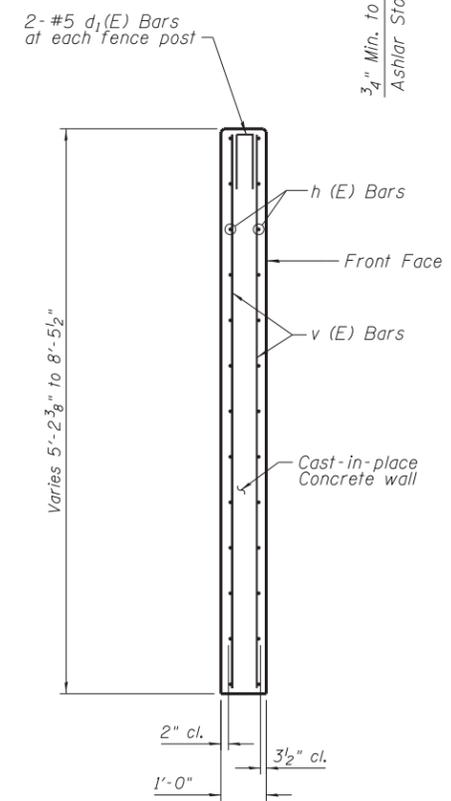


ELEVATION

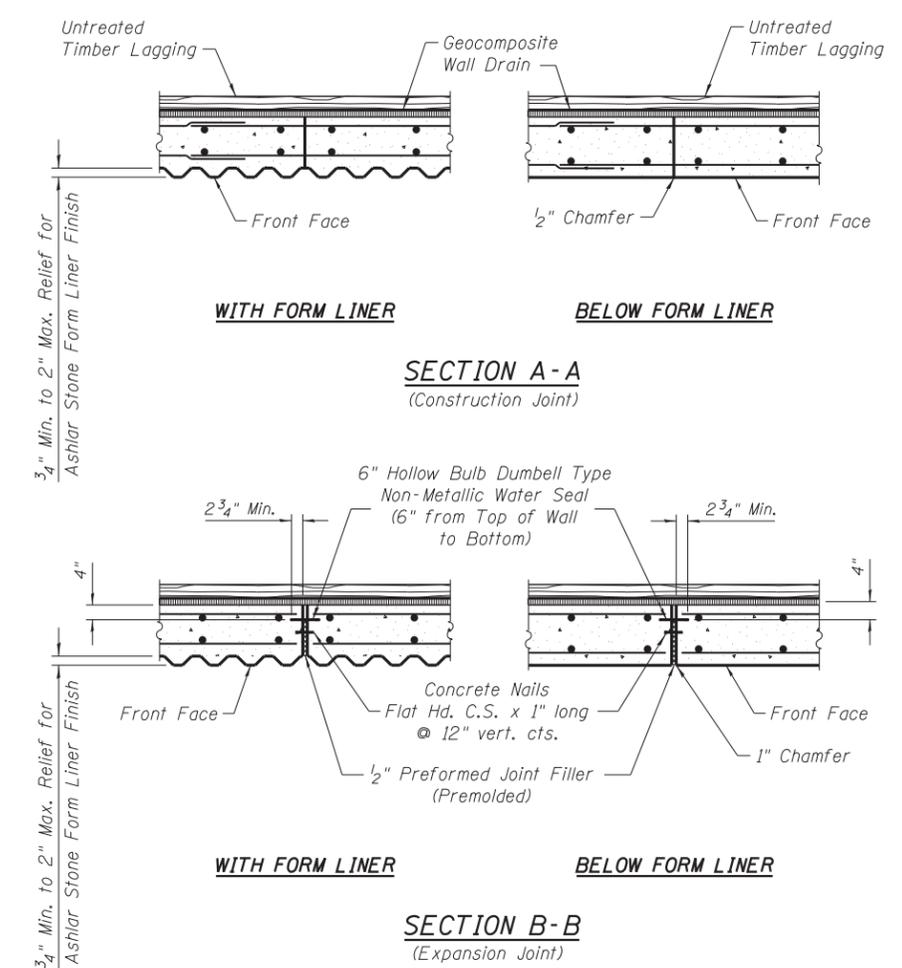
Minimum lap for #5 h bars shall be 2'-7".



PLAN



TYPICAL WALL REINFORCING SECTION



SECTION B-B (Expansion Joint)

Cost of Preformed Joint Filler, Water Seal and Concrete Nails shall be included in cost for Concrete Structures.

NOTES:
See Sheet 1 of 10 for Station and Offset Locations of Front Face of Wall.

C:\caddlib\pw\ssstegman\pwwgcreat_lakes\dms47849\016-Z010-60P35-05-P&E_03.dgn

	USER NAME =	DESIGNED - SEA	REVISED	STATE OF ILLINOIS DEPARTMENT OF TRANSPORTATION	PLAN AND ELEVATION STRUCTURE NO. 016-Z010	F.A.P. RTE. 330	SECTION 0105-WRS	COUNTY COOK	TOTAL SHEETS 537	SHEET NO. 314
	PLOT SCALE =	DRAWN - SCS	REVISED			CONTRACT NO. 60P35				
	PLOT DATE = 10/19/2012	CHECKED - SEA	REVISED			ILLINOIS FED. AID PROJECT				
	SHEET NO. 5 OF 10 SHEETS									