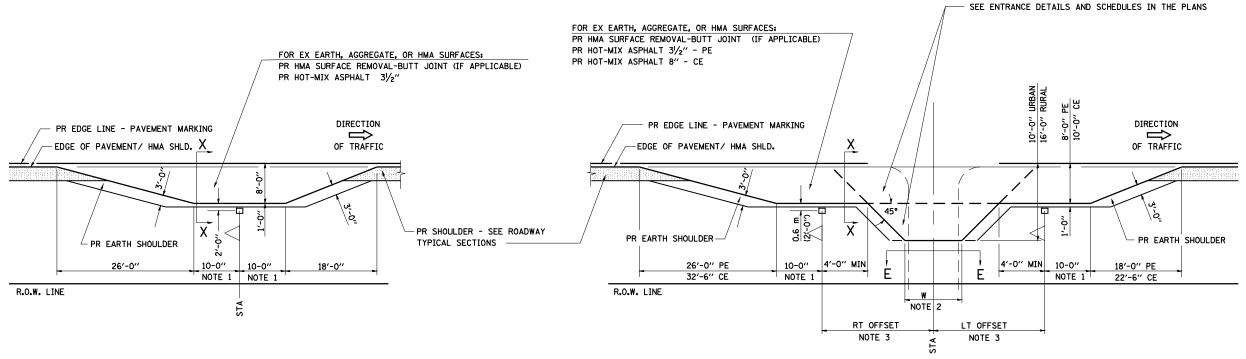
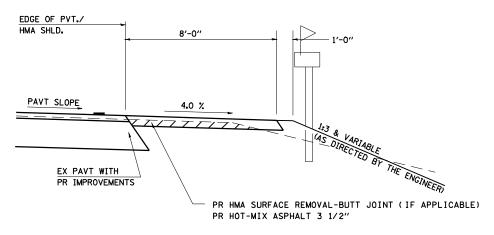
## **DETAILS OF MAILBOX TURNOUTS**



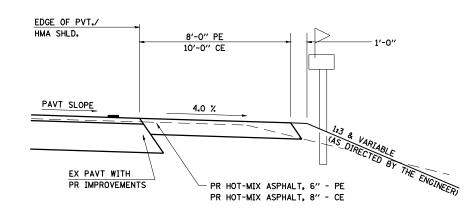
### **PLAN - MAILBOX TURNOUTS**

### PLAN - COMBINED MAILBOX TURNOUT WITH TRAILING OR LEADING ENTRANCE



#### SECTION X-X THRU MAILBOX TURNOUT ALSO APPLIES TO MAILBOX TURNOUTS COMBINED WITH EX EARTH, AGGREGATE, OR HMA PE & FE

( DETAIL APPLIES WHEN M.B. TURNOUT DOES NOT EXIST. IF EXISTING, TREAT SAME AS ENTRANCE.)



# **SECTION X-X THRU MAILBOX TURNOUT**

( DETAIL APPLIES WHEN M.B. TURNOUT DOES NOT EXIST.

COMBINED WITH EX HOT-MIX ASPHALT & PC CONC PE & CE

NOTE 1 IF MORE THAN ONE MAILBOX IS PRESENT, DIMENSION FROM CENTER OF END MAILBOX.

NOTE 2 FOR ENTRANCE LAYOUT DIMENSIONS AND SECTIONS A-A & E-E REFER TO THE SCHEDULES IN THE PLANS.

NOTE 3 BOTH LT OR RT OFFSETS FOR MAILBOX SHOWN USE OFFSET DIMENSION PER SCHEDULE AND REFER TO LAYOUT SHOWN ON THE PLAN.

FILE NAME =	USER NAME = coxte	DESIGNED	-		REVISED	-	2/19/03	JCN
c;\pw_work\PWIDOT\COXTE\dms25312\D672A6	DRAWN	-	CADD	REVISED	-	4/01/04	JCN	
ENT PPP.DGN	PLOT SCALE = 100.0000 '/ IN.	CHECKED	-	JCN	REVISED	-		
LINI FFF.DGIN	PLOT DATE = Mar-23-2010 03:23:30PM	DATE	-	FEBRUARY 23, 1999	REVISED	-		

IF EXISTING, TREAT SAME AS ENTRANCE.)

DIST. 6 DETAILS FOR RURAL/URBAN ENT., MAILBOX TURNOUT & SIDEROADS W/O CONC. GUTTER (3P-PROJ.)					F.A.I. RTE.	SECTION	COUNTY	TOTAL SHEETS	SHEET NO.		
					55	59RS-2, BR	MACOUPIN	100	65		
i Oillito	JI W	OIDLI	IUADU	100 00	NO. GOTTLII	(31 -1 1100.)			CONTRACT	NO. 7	72A60
	SHEET	NO.	OF	SHFFTS	STA.	TO STA.		TI I INOTE EED AT	ID DOO IECT		

STATE OF ILLINOIS **DEPARTMENT OF TRANSPORTATION**