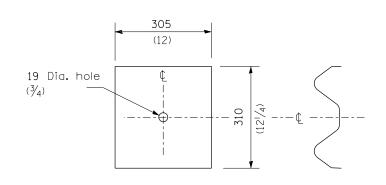


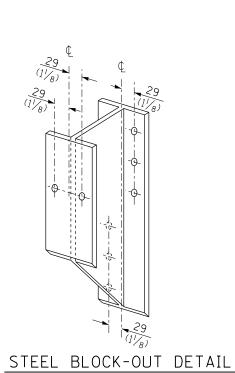
STEEL POST CONSTRUCTION

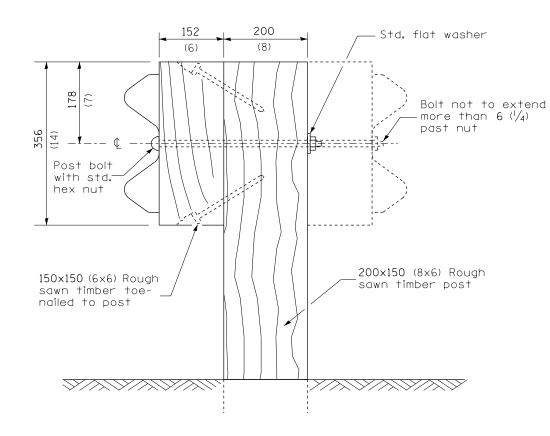


NOTE

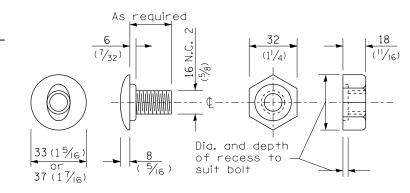
Plate A shall be placed between rail element and block-out at nonsplice mounting points only when steel block-outs are used.

PLATE A





WOOD POST CONSTRUCTION



POST OR SPLICE BOLT & NUT

FILE NAME =	USER NAME = sparksgw	DESIGNED -	REVISED -		PI	PRE-MGS HIGHWAY STANDARD 630	0001-06	F.A.	SECTION	COUNTY TOTAL SHEET
		REVISED -	STATE OF ILLINOIS	STEEL PLATE BEAM GUARDRAIL			VAR	•	VAR 18 8	
	PLOT SCALE = 0:26.000 m: / in.	CHECKED -	REVISED -	DEPARTMENT OF TRANSPORTATION	EFFECTIVE 4–1–06 (SHEET 2 OF 4)				CONTRACT NO. 72F22	
	PLOT DATE = Aug-15-2012 11:58:16AM DATE - REVISED -			SCALE:	SHEET NO. OF SHEETS STA.	TO STA.	ILLINOIS FED. AID PROJECT		D PROJECT	