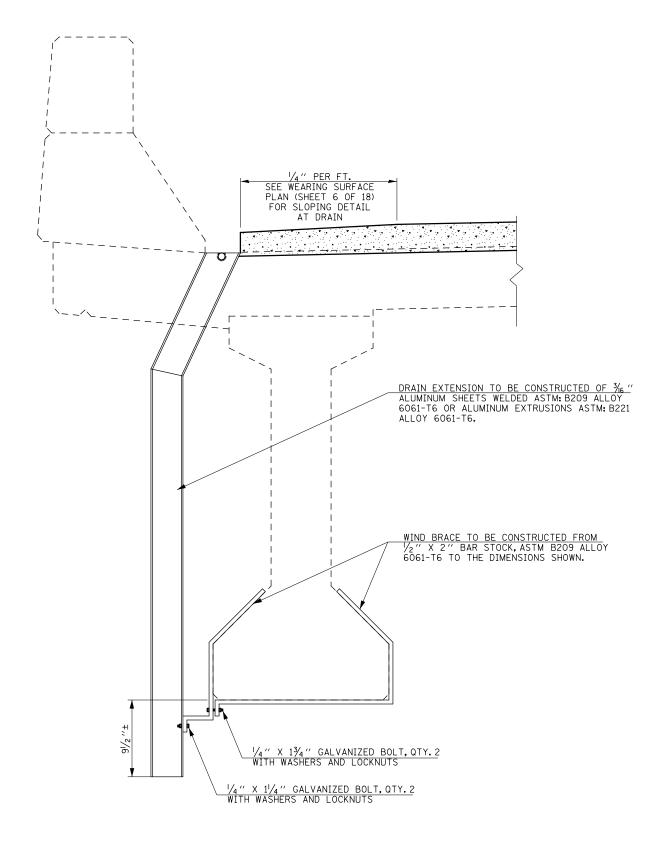
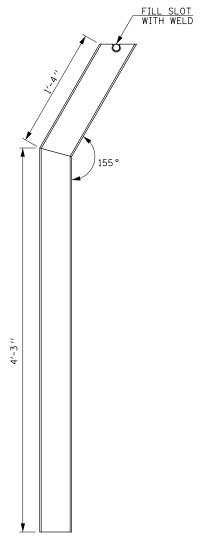
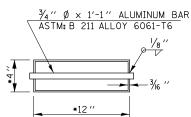
## FLOOR DRAIN DETAILS S.N. 092-0144

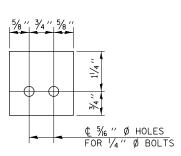




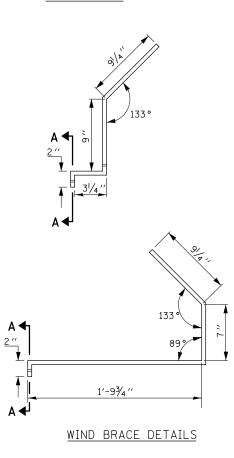


\* OUTSIDE DIMENSIONS ARE SHOWN

DRAIN DETAILS



## SECTION A-A



## NOTES:

ALL DIMENSIONS SHALL BE FIELD VERIFIED BY THE CONTRACTOR PRIOR TO ORDERING OF MATERIALS.

## BILL OF MATERIALS

ITEM	UNIT	TOTAL
FLOOR DRAINS	EACH	8.0

COST OF REMOVAL OF EXISTING DRAINS AND EXTENSIONS IS INCLUDED IN DECK SLAB REPAIR (FULL DEPTH, TYPE I). SEE SHEET 7 OF 18.

FILE NAME =	USER NAME = simsgm	DESIGNED - GMS	REVISED -	STATE OF ILLINOIS		FLOOR DRAIN DETAILS		F.A.P.	SECTION	COUNTY	TOTAL SHEET SHEETS NO.
c:\pw_work\pwidot\simsgm\d0132144\D57059	6-sht-Strucure Repair Plans.dgn	DRAWN - GMS	REVISED -		S.N. 092–0144			729	38BR-1	VERMILION	25 11
	PLOT SCALE = 40.0001 ' / 10.	CHECKED -	REVISED -	DEPARTMENT OF TRANSPORTATION							NO. 70596
	PLOT DATE = 6/14/2011	DATE -	REVISED -		SCALE: SHEET NO. 8 OF 18 SHEETS STA. TO STA.		TO STA.	FED. ROAD DIST.	NO. ILLINOIS FED. A		