PLUG EXISTING DECK DRAINS

Plug drain with concrete

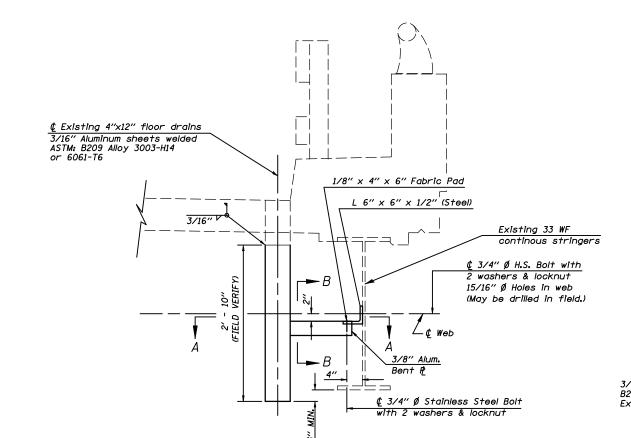
Field Drill 3/8" Ø hole for 1/4" Ø Threaded rod 13" long with— nuts and washers.

FLOOR DRAIN EXTENSION

MUTE IN.	-	*****			T	Sheet 4
FAI 74		MCLEAN		160	96	of 4 Sheets
PER MAN MITE PA		BLD400	ML 40 MMET-			

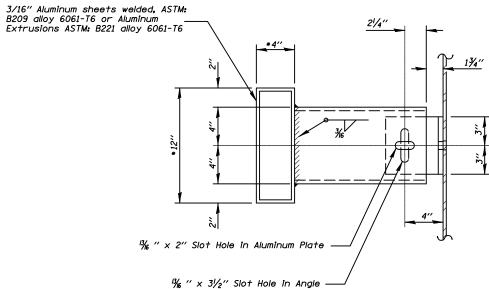
* 57-20(1) & (57-4,5,6)RS-3

CONTRACT NO. 70505



1/8" Fabric Pad 1/6" x 31/2" Slot Hole

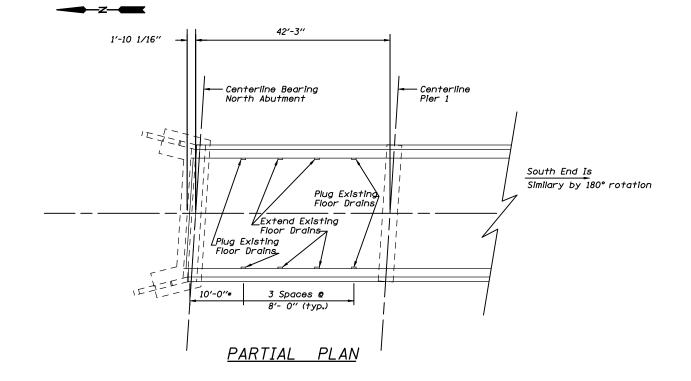
SECTION B-B





* Field Verify to match existing

SECTION AT DRAIN



DESIGNED JDA
CHECKED JKC
DRAWN JMM
CHECKED JDA

FLOOR DRAIN DETAILS
TR 210 (MORRIS AVE.) OVER F.A.I. ROUTE 74
SECTION 57-20(1) & (57-4,5,6)RS-3
MCLEAN COUNTY
SN 057-0116
STA. 679+59.01