CONSTRUCTION PLANS

REHABILITATION OF AIRPORT ENTRANCE ROAD AND PARKING LOT

VANDALIA PARK DISTRICT
VANDALIA MUNICIPAL AIRPORT (VLA)
VANDALIA, FAYETTE COUNTY, ILLINOIS

IL. PROJECT NO.: VLA-4737

FED. PROJECT NO.: 3-17-SBGP-120/133/139

Vandalia Municipal

Airport

Vandalia

Vandali

VICINITY MAP

DATE OF PLANS:

FEBRUARY 28. 2020

VICINITY MAP

LOCATION MAP

NOTICE TO CONTRACTORS AND BIDDERS

THESE CONSTRUCTION PLANS RELY UPON THE SPECIAL PROVISIONS AND THE SPECIFICATIONS TO PROVIDE FOR A COMPLETE DESCRIPTION OF THE WORK AND CONSTRUCTION REQUIREMENTS. THE PLANS SHALL ONLY BE USED IN COMBINATION WITH ALL CONTRACT DOCUMENTS.

et/c					
:\She					
Virport					
I:\19jobs\1940104\19A0104D\CAD\Airport\Sheet\C					
104D					
1940					
104					
\19A(
gqo[6					
<u>-</u>	No.	Issue/Description	Sheets Changed	Date	Ву

PREPARED BY:


CONTRACTHANSON

HANSON PROFESSIONAL SERVICES INC. 1525 South Sixth Street Springfield, Illinois 62703-2886 Telephone: 217.788.2450 Fax: 217.788.2503 KYLE B.
SCHWEIZER
062-064386

OF ILL
Kyle Schweizer, P.E.
Project Engineer

February 28, 2020

Date



LOCATION MAP

MERCER

MENRY

MERCER

MANOCOCION

MEDONOLOGI

FILTON

TAZENELL

MOCLEAN

FORD

MANOCOCION

	INDEX TO SHEETS				
SHEET NO.	SHEET TITLE				
1	COVER SHEET				
2	SUMMARY OF QUANTITIES, INDEX TO SHEETS, AND GENERAL NOTES				
3	SCOPE OF WORK AND SAFETY PLAN				
4	IDOT TRAFFIC CONTROL STANDARD 701006-05				
5	IDOT TRAFFIC CONTROL STANDARD 701326-04				
6	TYPICAL SECTIONS AND DETAILS				
7	REMOVAL PLAN				
8	CONSTRUCTION PLAN				
9	PLAN AND PROFILE				
10	GRADING AND DRAINAGE PLAN				
11	PARKING DETAILS				
12	CROSS SECTIONS - SHEET 1				
13	CROSS SECTIONS - SHEET 2				
14	CROSS SECTIONS - SHEET 3				

ITEM NO.	DESCRIPTION	UNIT	TOTAL QUANTITY	AS-BUILT QUANTITY
AR150510	ENGINEER'S FIELD OFFICE	L.S.	1	
AR150520	MOBILIZATION	L.S.	1	
AR152410	UNCLASSIFIED EXCAVATION	C.Y.	950	
AR152511	SUBGRADE REPAIR	S.Y.	250	
AR152540	SOIL STABILIZATION FABRIC	S.Y.	2,480	
AR156520	INLET PROTECTION	EACH	4	
AR156530	TEMPORARY SEEDING	ACRE	0.5	
AR156531	EROSION CONTROL BLANKET	S.Y.	1,450	
AR156543	RIPRAP-GRADATION NO. 3	S.Y.	15	
AR209610	CRUSHED AGG. BASE COURSE-10"	S.Y.	2,480	
AR401613	BIT. SURF. CSEMETHOD I, SUPERPAVE	TON	475	
AR602510	BITUMINOUS PRIME COAT	GAL.	750	
AR603510	BITUMINOUS TACK COAT	GAL.	230	
AR620520	PAVEMENT MARKING-WATERBORNE	S.F.	160	
AR701512	12" RCP, CLASS IV	L.F.	22	
AR701515	15" RCP, CLASS IV	L.F.	58	
AR701713	RCEP SPAN 30 RISE 19	L.F.	54	
AR701900	REMOVE PIPE	L.F.	135	
AR751411	INLET-TYPE A	EACH	1	
AR751412	INLET-TYPE B	EACH	1	
AR751940	ADJUST INLET	EACH	1	
AR752415	PRECAST REINFORCED CONC. FES 15"	EACH	2	
AR752724	PR CONC. FES EQ. ROUND SIZE 24"	EACH	2	
AR901510	SEEDING	ACRE	0.5	
AR910200	ROADWAY SIGN	EACH	2	
AR910410	PARKING BLOCK	EACH	17	

GENERAL NOTES

- 1. THE PROJECT PAY ITEMS ARE INTENDED TO BE INCLUSIVE OF ALL WORK TO BE PERFORMED AS SHOWN IN THESE PLANS. ALL INCIDENTAL WORK REQUIRED TO COMPLETE THE PROJECT TO THE SATISFACTION OF THE RESIDENT ENGINEER IS TO BE INCLUDED IN THE COSTS OF PERFORMING THESE ITEMS. THE CONTRACTOR SHALL FURNISH ALL LABOR, MATERIAL, EQUIPMENT, AND TRANSPORTATION NECESSARY TO CONSTRUCT ALL ELEMENTS OF THE PROJECT AS DESCRIBED IN THE CONSTRUCTION PLANS AND SPECIFICATIONS.
- THE RULES, REGULATIONS, AND SPECIFICATIONS ENUMERATED HEREIN SHALL BE CONSIDERED AS MINIMUM REQUIREMENTS. THEY SHALL NOT PROHIBIT THE CONTRACTOR FROM FURNISHING AND INSTALLING HIGHER GRADES OF MATERIAL THAN ARE SPECIFIED HEREIN, IF APPROVED BY THE ENGINEER.
- 3. ACCESS TO THE SITE SHALL BE RESTRICTED EXCLUSIVELY TO THE DESIGNATED CONSTRUCTION ENTRANCE, STAGING AREA, AND HAUL ROUTE. NO EQUIPMENT OR PERSONNEL SHALL BE PERMITTED OUTSIDE THE GENERAL PROJECT AREA.
- 4. IT SHALL BE THE RESPONSIBILITY OF THE CONTRACTOR TO PROTECT AND KEEP CLEAN OF DEBRIS ALL EXISTING AIRFIELD AND ROADWAY PAVEMENTS AT ALL TIMES. ANY DAMAGE TO EXISTING ELECTRICAL, DRAINAGE, AND PAVEMENT STRUCTURES SHALL BE IMMEDIATELY REPAIRED AT NO ADDITIONAL COST TO THE CONTRACT.
- 5. CONTRACTOR IS REQUIRED TO PROVIDE THEIR OWN RESTROOM FACILITIES.
- THE LOCATION OF THE ENGINEER'S FIELD OFFICE WILL BE DETERMINED AT THE PRE-CONSTRUCTION MEETING.
- 7. THE OWNER SHALL HAVE THE RIGHT OF FIRST REFUSAL FOR ALL SALVAGEABLE MATERIAL REMOVED ON THE PROJECT UNLESS OTHERWISE NOTED.
- I. THE CONTRACTOR SHALL BE RESPONSIBLE FOR OBTAINING PERMITS FOR HAULING ON PUBLIC ROADS, AS APPLICABLE. THE CONTRACTOR SHALL BE RESPONSIBLE FOR CORRECTING ANY DAMAGES TO ANY PAVEMENTS (PUBLIC OR PRIVATE) CAUSED BY HIS/HER CONSTRUCTION EQUIPMENT OR PERSONNEL.
- 9. THE CONTRACTOR SHALL PROVIDE ONE SET OF PRELIMINARY REDLINED RECORD DRAWINGS TO THE RESIDENT ENGINEER AT THE COMPLETION OF THE PROJECT FOR INCORPORATION INTO THE OFFICIAL RECORD DRAWINGS HE WILL PREPARE.
- 10. APPROXIMATE LOCATIONS OF UNDERGROUND UTILITIES ARE SHOWN THROUGHOUT THESE PLANS. THE CONTRACTOR SHALL DETERMINE EXACT LOCATIONS AND PROTECT THESE UTILITIES DURING CONSTRUCTION. ANY UTILITIES DAMAGED DURING CONSTRUCTION SHALL BE REPLAIRED AT THE CONTRACTOR'S EXPENSE. CONTRACTOR SHALL COORDINATE WITH THE PROPER AUTHORITIES FOR THE PURPOSE OF LOCATING AND PROTECTING EXISTING UNDERGROUND UTILITIES.
- 11. <u>NPDES PERMIT</u> THIS PROJECT WILL <u>NOT</u> DISTURB MORE THAN 1 ACRE, THEREFORE A NPDES PERMIT <u>NOT</u> IS REQUIRED.
- 12. MATERIAL CERTIFICATIONS MATERIALS CANNOT BE INSTALLED UNTIL ALL THE MATERIAL CERTIFICATIONS FOR THAT ITEM HAVE BEEN RECEIVED, REVIEWED AND ACCEPTED BY THE RESIDENT ENGINEER. MATERIALS INSTALLED WITHOUT APPROVAL ARE SUBJECT TO REMOVAL AND REPLACEMENT AT THE CONTRACTOR'S EXPENSE.
- 13. <u>CERTIFIED PAYROLLS</u> THE RESIDENT ENGINEER <u>CANNOT</u> FORWARD A CONSTRUCTION REPORT FOR PAYMENT TO THE IDOT—DIVISION OF AERONAUTICS FOR PROCESSING UNTIL <u>ALL</u> CERTIFIED PAYROLLS FOR THAT PERIOD HAVE BEEN RECEIVED.

UTILITY NOTE

THE LOCATION, SIZE, AND TYPE OF MATERIAL OF EXISTING UNDERGROUND AND/OR ABOVEGROUND UTILITIES INDICATED ON THE PLANS ARE NOT REPRESENTED AS BEING ACCURATE, SUFFICIENT OR COMPLETE. NEITHER THE OWNER NOR THE ENGINEER ASSUMES ANY RESPONSIBILITY WHATEVER IN RESPECT TO THE ACCURACY, COMPLETENESS, OR SUFFICIENCY OF THE INFORMATION. THERE IS NO GUARANTEE, EITHER EXPRESSED OR IMPLIED, THAT THE LOCATIONS, SIZE AND TYPE OF MATERIAL OF EXISTING UNDERGROUND UTILITIES INDICATED ARE REPRESENTATIVE OF THOSE TO BE ENCOUNTERED IN THE CONSTRUCTION. IT SHALL BE THE CONTRACTOR'S RESPONSIBILITY TO DETERMINE THE ACTUAL LOCATION OF ALL SUCH FACILITIES. INCLUDING SERVICE CONNECTIONS TO UNDERGROUND UTILITIES. PRIOR TO CONSTRUCTION, THE CONTRACTOR SHALL NOTIFY THE UTILITY COMPANIES OF HIS OPERATIONAL PLANS AND SHALL OBTAIN FROM THE RESPECTIVE UTILITY COMPANIES DETAILED INFORMATION AND ASSISTANCE RELATIVE TO THE LOCATION OF THEIR FACILITIES AND THE WORKING SCHEDULE OF THE COMPANIES FOR REMOVAL OR ADJUSTMENT WHERE REQUIRED. IN THE EVENT AN UNEXPECTED UTILITY INTERFERENCE IS ENCOUNTERED DURING CONSTRUCTION, THE CONTRACTOR SHALL IMMEDIATELY NOTIFY THE UTILITY COMPANY OF JURISDICTION. THE OWNER'S REPRESENTATIVE AND/OR THE RESIDENT ENGINEER SHALL ALSO BE IMMEDIATELY NOTIFIED. ANY DAMAGE TO SUCH MAINS AND SERVICES SHALL BE RESTORED TO SERVICE AT ONCE AND PAID FOR BY THE CONTRACTOR AT NO ADDITIONAL COST TO THE CONTRACT. ALL UTILITY CABLES AND LINES SHALL BE LOCATED BY THE RESPECTIVE UTILITY. CONTACT JULIE (JOINT UTILITY LOCATION INFORMATION FOR EXCAVATORS) FOR UTILITY INFORMATION, PHONE: 1-800-892-0123. CONTACT THE FAA (FEDERAL AVIATION ADMINISTRATION) FOR ASSISTANCE IN LOCATING FAA CABLES AND UTILITIES. LOCATION OF FAA POWER, CONTROL, AND COMMUNICATION CABLES SHALL BE COORDINATED WITH AND/OR LOCATED BY THE FAA. ALSO CONTACT AIRPORT DIRECTOR/MANAGER AND AIRPORT PERSONNEL FOR ASSISTANCE IN LOCATING UNDERGROUND AIRPORT CABLES AND/OR UTILITIES. ALSO COORDINATE WORK WITH ALL ABOVEGROUND

J.U.L.I.E. INFORMATION

COUNTY_____FAYETTE
CITY_____VANDALIA
TOWNSHIP____BEAR GROVE
SECTION NO.___2

VANDALIA MUNICIPAL AIRPORT 457 E. 1700 AVE. VANDALIA, ILLINOIS 62471 HANSON Engineering | Planning | Alled Servi

Offices Nationwide www.hanson-inc.com

Hanson Professional Services Inc. 1525 S. 6th Street Springfield, IL. 62703 phone: 217-788-2450 fax: 217-788-2503

Illinois Licensed Professional Service Corporation #184-001084

Vandalia Park District 900 North Locust Street Vandalia, Illinois 62471

REHABILITATION OF AIRPORT ENTRANCE ROAD AND PARKING LOT

IDA No: VLA-4737 SBG No: 3-17-SBGP-120/133/139

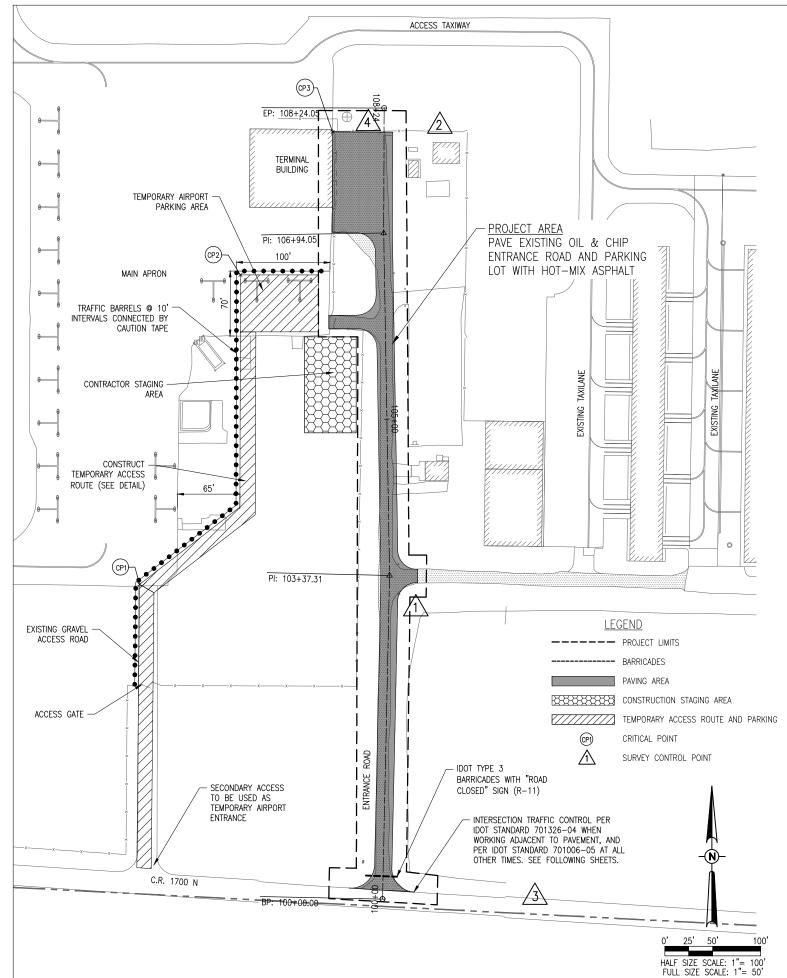
Contract No: VA021

NO.	DATE	DESCRIPTION		
INO.	DATE	DES	DWN	REV
ISSUE:	02/28/20)20 (F	OR BID))
PROJEC	CT NO: 1	9A010	4	
CAD FIL	E: C-002	2-SOQ	.DWG	
DESIGN	IRY: KR	S 1/1	5/2020	

DRAWN BY: HLE 1/15/2020 REVIEWED BY: KBS

SHEET TITLE

SUMMARY OF QUANTITIES, INDEX TO SHEETS, AND GENERAL NOTES



CONSTRUCTION SAFETY PLAN AND NOTES

- CONSTRUCTION SAFETY PLAN THE VANDALIA MUNICPAL AIRPORT IS COMPRISED OF TWO PAVED RUNWAYS. THE PROPOSED T-HANGAR PAVING PROJECT WILL NOT REQUIRE RUNWAY CLOSURE, HOWEVER A PORTION OF THE MAIN RAMP AREA WILL BE CLOSED TO PROVIDE TEMPORARY PARKING AND ACCESS TO AIRPORT USERS DURING CONSTRUCTION. THE ENTRANCE ROAD WILL BE CLOSED FOR THE DURATION OF THE PROJECT.
- ALL PROVISIONS OF FAA ADVISORY CIRCULAR AC 150/5370-2 (CURRENT EDITION), "OPERATIONAL SAFETY ON AIRPORTS DURING CONSTRUCTION" APPLY TO THIS CONTRACT, EXCEPT AS MODIFIED BY THIS SAFETY PLAN, BY THE AIRPORT MANAGER, OR THROUGH THE RESIDENT ENGINEER/TECHNICIAN AT THE PRECONSTRUCTION CONFERENCE OR DURING THE COURSE OF THE CONTRACT.
- 3. ALL COSTS ASSOCIATED WITH THE WORK AND MATERIALS INVOLVING CONSTRUCTION SAFETY & PHASING AS SHOWN OR DESCRIBED IN THE CONTRACT DOCUMENTS, OR AS OTHERWISE DIRECTED BY THE RESIDENT ENGINEER/TECHNICIAN OR AIRPORT MANAGER THROUGHOUT THE PROJECT, SHALL BE INCIDENTAL TO THE CONSTRUCTION CONTRACT.
- . <u>AIRFIELD SAFETY ASSURANCE</u> AIRFIELD SAFETY SHALL BE HELD PARAMOUNT AT ALL TIMES. ANY INDIVIDUALS RESPONSIBLE FOR INCURSIONS OR POTENTIAL INCURSIONS WITH AIR TRAFFIC DUE TO NON-COMPLIANCE WITH REQUIREMENTS SET FOR IN THESE PLANS, SPECIFICATIONS, SPECIAL PROVISIONS, AND FAA ADVISORY CIRCULAR 150/5370—2F WILL BE SUBJECT TO AN IMMEDIATE SUSPENSION OF DRIVING PRIVILEGES ON THE AIRPORT OR A COMPLETE RESTRICTION FROM ENTERING THE AIR OPERATIONS AREA ALTOGETHER. THE AIRPORT MANAGER OR RESIDENT ENGINEER/TECHNICIAN MAY STOP THE WORK AT ANY TIME THEY BELIEVE AIRFIELD SAFETY IS BEING COMPROMISED.
- 5. ALL CONSTRUCTION EQUIPMENT OPERATING IN THE PRESCRIBED CONSTRUCTION AREA IS REQUIRED TO DISPLAY A CHECKERBOARD FLAG PROPERLY LOCATED OR A ROTATING BEACON (STROBE) AS SPECIFIED IN AC 150/5210-5, "PAINTING, MARKING, AND LIGHTING OF VEHICLES USED ON AN AIRPORT" (CURRENT EDITION).
- THE MAXIMUM ANTICIPATED HEIGHT OF THE CONSTRUCTION EQUIPMENT IS <u>25 FEET</u> OR AS SHOWN FOR A PARTICULAR LOCATION.
 EQUIPMENT WITH HEIGHTS GREATER THAN THAT SHOWN WILL NOT BE ALLOWED ONSITE UNLESS ADDITIONAL AIR SPACE APPROVAL IS
 ACQUIRED.
- 7. CLOSED AIRFIELD PHASING AREAS, OPEN TRENCHES, AND OTHER HAZARDOUS AREAS AT THE CONSTRUCTION SITE SHALL BE PROMINENTLY MARKED WITH LIGHTED BARRICADES WITH STEADY BURNING OR FLASHING RED LIGHTS AS SPECIFIED IN 150/5370-2, "OPERATIONAL SAFETY ON AIRPORT DURING CONSTRUCTION", LATEST EDITION. LIGHTED BARRICADES MUST BE NO TALLER THAN 18" (EXCLUSIVE OF SUPPLEMENTARY LIGHTS AND FLAGS) ON THE TAXIWAYS. CONTRACTOR SHALL NIGHT CHECK BARRICADES DAILY FOR PROPER OPERATION.
- 8. NO PAVEMENT EDGE DROP-OFFS GREATER THAN 3" ARE ALLOWED TO REMAIN ON ANY ACTIVE AIRFIELD PAVEMENT AREA. TEMPORARY EARTH OR SHOULDERS SHALL BE PLACED IF AN INCOMPLETE AREA IS TO BE REOPENED TO AIRCRAFT TRAFFIC.
- 9. SOIL, DEBRIS, AND LOOSE MATERIAL DROPPED OR TRUCKED ONTO AIRPORT ROADS, TAXIWAYS, AND SOD SURFACES, OR WHICH CAN BE BLOWN ONTO SUCH SURFACES, SHALL BE IMMEDIATELY SWEPT, PICKED UP AND REMOVED, OR PLACED INTO CLOSED CONTAINERS. ANY DAMAGE TO AIRPORT PROPERTY SHALL BE REPAIRED IMMEDIATELY AT NO COST TO THE OWNER.
- 10. EACH CONTRACTOR SHALL BE RESPONSIBLE FOR LOCATING AND MAINTAINING AIRPORT LIGHTING AND NAVIGATIONAL ELECTRICAL SYSTEMS DURING CONSTRUCTION. A CONTACT PERSON AND TELEPHONE NUMBER FOR 24 HOUR EMERGENCY IMMEDIATE REPAIR SHALL BE SUBMITTED TO THE AIRPORT MANAGER AND ENGINEER. HAUL ROUTES CROSSING PAVEMENT, DRAINAGE, MISCELLANEOUS STRUCTURES AND/OR AIRFIELD CABLES SHALL BE PROTECTED FROM DAMAGE.
- 11. ALL AIRCRAFT AND AIRPORT OPERATIONS HAVE THE RIGHT-OF-WAY. CONTRACTOR TO YIELD TO VEHICLES AND REMAIN CLEAR AT ALL TIMES.
- 12. THE CONTRACTOR SHALL UTILIZE WATER AND/OR CHEMICALS APPROVED BY THE RESIDENT ENGINEER AS NECESSARY TO CONTROL DUST.
- 13. RADIO CONTROL THE CONTRACTOR WILL BE REQUIRED TO PROVIDE AN AIRBAND RADIO AND MAINTAIN TWO-WAY RADIO CONTACT WITH THE VANDALIA MUNICIPAL AIRPORT UNICOM (122.8 MHz) WHILE HE HAS PERSONNEL OR EQUIPMENT ON THE AIRFIELD.

	SURVEY CONTROL POINTS				
NO.	DESCRIPTION	NORTHING	EASTING	ELEV.	
\triangle	5/8" REBAR	846,373.73	747,929.26		
⋬	5/8" REBAR	845,867.59	748,319.51		
Ճ	NGS "Y 256" DISK IN CULVERT HEADWALL	845,571	748,030	531.89	
4	CHISELED SQUARE	846,376	747,855	532.61	

	CRITICAL POINTS					
POINT #	DESCRIPTION	LATITUDE	LONGITUDE	GRND. ELEV. (MSL)	HEIGHT (AGL)	
1	EQUIPMENT	N038* 59' 12.12"	W089' 09' 56.94"	531.0	25'	
2	EQUIPMENT	N038° 59' 15.29"	W089' 09' 56.26"	532.0	25'	
3	EQUIPMENT	N038* 59' 16.77"	W089' 09' 54.42"	533.0	25'	

ENTRANCE ROA	AD AND PARKING LOT AI	LIGNMENT DATA
STATION	NORTHING	EASTING
100+00	845,567.44	747,870.09
103+37.31	845,904.67	747,877.40
106+94.05	846,261.36	747,871.32
108+24.05	846,391.36	747,871.76

SURVEY NOTES

- ALL COORDINATE VALUES SHOWN IN TABLE ARE BASED ON ILLINOIS STATE PLANE COORDINATE SYSTEM, EAST ZONE, NAD-83 (2011). ALL ELEVATIONS ARE REFERENCED TO NAVD 88.
- 2. THE CONTRACTOR SHALL BE RESPONSIBLE FOR ALL CONSTRUCTION LAYOUT AND ANY EXTENSION OF THE CONTROL NETWORK NEEDED TO PROPERLY COMPLETE THE WORK.

NOTES:

- TEMPORARY ACCESS ROUTE TO BE REMOVED AND RESTORED TO ORIGINAL CONDITION AT COMPLETION OF PROJECT.
- 2. RESIDENT ENGINEER/TECHNICIAN WILL CONFIRM TEMPORARY ACCESS ROUTE LIMITS/LOCATION PRIOR TO INSTALLATION.
- ALL WORK AND MATERIALS INVOLVING TEMPORARY ACCESS ROUTE SHALL BE INCLUDED UNDER PAY ITEM AR150520 "MOBILIZATION" — PER LUMP SUM.

HANSON Engineering I Blief Service

Offices Nationwide www.hanson-inc.com

Hanson Professional Services Inc. 1525 S. 6th Street Springfield, IL 62703 phone: 217-788-2450 fax: 217-788-2503

Illinois Licensed
Professional Service Corporation
#184-001084

Vandalia Park District 900 North Locust Street Vandalia, Illinois 62471

REHABILITATION OF AIRPORT ENTRANCE ROAD AND PARKING LOT

IDA No: VLA-4737 SBG No: 3-17-SBGP-120/133/139

Contract No: VA021

NO.	DATE	DES	CRIPT	ION
INO.	DAIL	DES	DWN	REV
ISSUE:	02/28/20)20 (F	OR BIE))
PROJEC	CT NO: 1	9A010	4	
CAD FIL	F: C-004	1-SFY	DWG	

PROJECT NO: 19A0104

CAD FILE: C-004-SFY.DWG

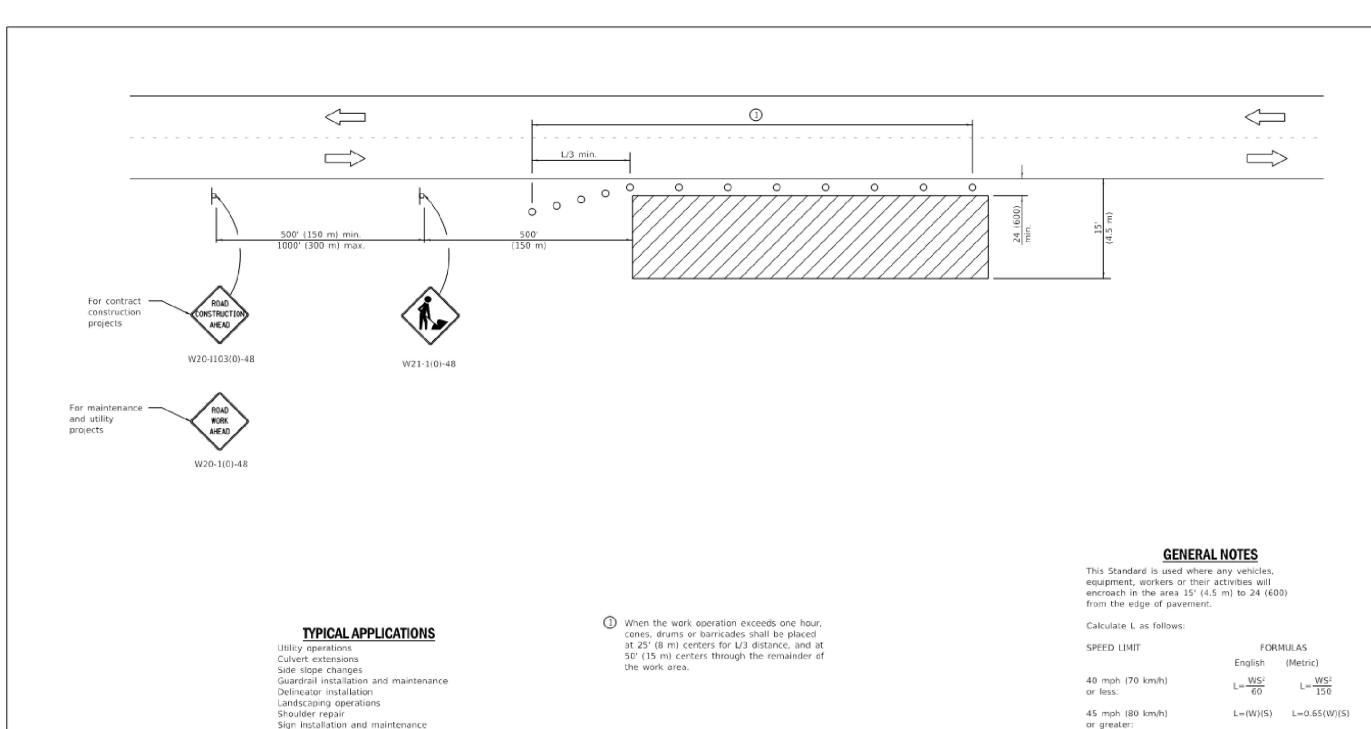
DESIGN BY: KBS 1/15/2020

DRAWN BY: HLE 1/15/2020

REVIEWED BY: KBS 2/27/2020

SHEET TITLE

SCOPE OF WORK AND SAFETY PLAN



Sign installation and maintenance

SYMBOLS



O Cone, drum or barricade

REVISIONS Revised workers sign 1-1-14 number to agree with current MUTCD. Omitted text 'WORKERS' 1-1-13 sign.

OFF-RD OPERATIONS, 2L, 2W, 15' (4.5 m) TO 24" (600 mm) FROM PAVEMENT EDGE

www.hanson-inc.com

Hanson Professional Services Inc. 1525 S. 6th Street Springfield, IL 62703 phone: 217-788-2450 fax: 217-788-2503

Professional Service Corporation #184-001084

Vandalia Park District 900 North Locust Street Vandalia, Illinois 62471

REHABILITATION OF AIRPORT ENTRANCE **ROAD AND PARKING** LOT

IDA No: VLA-4737 SBG No: 3-17-SBGP-120/133/139

Contract No: VA021



DESIGN BY: KBS 1/15/2020 DRAWN BY: HLE 1/15/2020

REVIEWED BY: KBS

SHEET TITLE

701006-05

IDOT TRAFFIC CONTROL STANDARD

Illinois Department of Transportation

STANDARD 701006-05

W = Width of offset

in feet (meters).

S = Normal posted speed

All dimensions are in inches (millimeters)

mph (km/h).

unless otherwise shown.

Corrected sign No.'s.

www.hanson-inc.com

Hanson Professional Services Inc. 1525 S. 6th Street Springfield, IL 62703 phone: 217-788-2450 fax: 217-788-2503


Illinois Licensed Professional Service Corporation #184-001084

Vandalia Park District 900 North Locust Street Vandalia, Illinois 62471

REHABILITATION OF AIRPORT ENTRANCE **ROAD AND PARKING** LOT

IDA No: VLA-4737 SBG No: 3-17-SBGP-120/133/139

Contract No: VA021



CAD FILE: C-004-SFY.DWG DESIGN BY: KBS 1/15/2020 DRAWN BY: HLE 1/15/2020

SHEET TITLE

IDOT TRAFFIC CONTROL STANDARD 701326-04

UNCLASSIFIED EXCAVATION TO PROPOSED SUBGRADE ELEVATION ADDITIONAL 12" UNDERCUT AND BACKFILL WITH IDOT CA-1 OR RR1 SOIL STABILIZATION FABRIC SUBGRADE REPAIR DETAIL

Offices Nationwide
www.hanson-inc.com

Hanson Professional Services Inc.

Hanson Professional Services 1525 S. 6th Street Springfield, IL 62703 phone: 217-788-2450 fax: 217-788-2503

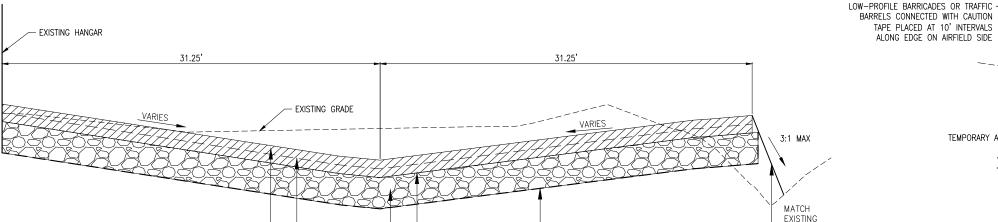
Illinois Licensed Professional Service Corporation #184-001084

Vandalia Park District 900 North Locust Street Vandalia, Illinois 62471

TYPICAL SECTION "A-A" - ENTRANCE ROAD

TYPICAL SECTION "B-B" - PARKING LOT

NOT TO SCALE



TEMPORARY AGGREGATE OR MILLINGS —

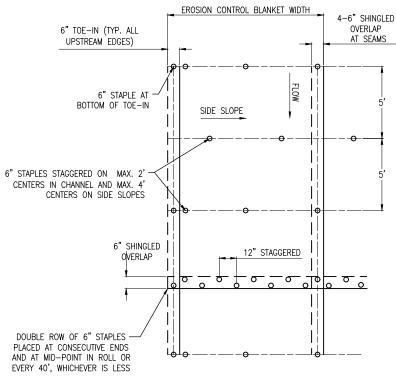
TEMPORARY ACCESS ROUTE DETAIL

N.T.S.

SEPARATION FABRIC

12' MINIMUM

MAINTAIN DRAINAGE

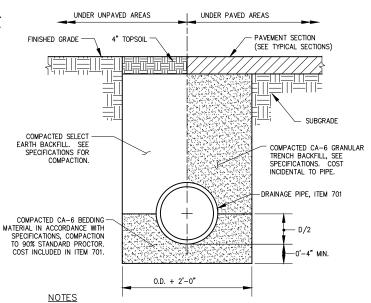


LEGEND FOR TYPICAL SECTIONS A-A AND B-B

- 1 PROPOSED 3.5 INCH BITUMINOUS SURFACE COURSE, PLACED IN TWO LIFTS (ITEM 401)
- 2 PROPOSED BITUMINOUS TACK COAT (ITEM 603)
- 3 PROPOSED BITUMINOUS PRIME COAT (ITEM 602)
- 4 PROPOSED 10.0 INCH CRUSHED AGGREGATE BASE COURSE (ITEM 209)
- 5 PROPOSED SOIL STABILIZATION FABRIC (ITEM 152460)
- 6 PROPOSED SEEDING (ITEM 901) & EROSION CONTROL BLANKET (ITEM 156531)

HOT-MIX ASPHALT MIXTURE REQUIREMENTS					
ITEM	MIXTURE TYPE	AIR VOIDS (%) @ Ndes			
ITEM 401 BIT. SURF. CSEMETHOD I, SUPERPAVE	POLYMERIZED HMA SURFACE COURSE, MIX "C", N50 (IL 9.5 MM), - 3.5" (2 LIFTS)	4% @ 30 GYR			

- 1. THE UNIT WEIGHT USED TO CALCULATE ALL HMA SURFACE QUANTITIES IS 112 LBS/SQ YD/IN. (0.056 TONS/SQ YD/IN.)
- 2. THE "AC TYPE" FOR POLYMERIZED HMA MIXES SHALL BE "SBS/SBR PG 76-22" AND "PG 64-22" FOR NON POLYMERIZED HMA.
- SECTION 406 OF THE "STANDARD SPECIFICATIONS FOR ROAD AND BRIDGE CONSTRUCTION," ADOPTED APRIL 1, 2016 SHALL GOVERN ALL MATERIAL REQUIREMENTS FOR THIS ITEM.



UNSUITABLE MATERIAL ENCOUNTERED DURING PLACEMENT OF BEDDING SHALL BE REMOVED AND REPLACED.

- 2. WITHIN 3 FEET OF PAVED AREA, GRANULAR BACKFILL IS TO BE USED INSTEAD OF EARTH BACKFILL.
- AT CONTRACTOR'S OPTION IDOT CONTROLLED LOW STRENGTH MATERIAL WITH A HIGH EARLY 3. STRENGTH, "FLASH FILL", MAY BE USED INSTEAD OF GRANULAR TRENCH BACKFILL UNDER PAYMENTS.

PIPE TRENCH N.T.S.

STAPLE PATTERN

EROSION CONTROL BLANKET DETAIL


NOT TO SCALE

AIRPORT ENTRANCE ROAD AND PARKING LOT

IDA No: VLA-4737 SBG No: 3-17-SBGP-120/133/139

REHABILITATION OF

Contract No: VA021



SHEET TITLE

TYPICAL SECTIONS AND DETAILS

REVIEWED BY: KBS 2/27/2020

REMOVAL NOTES

- LIMITS SHOWN DEPICT PROPOSED EDGE OF PAVEMENT, HOWEVER AGGREGATE BASE COURSE LIMITS EXTEND ONE FOOT PAST EACH SIDE OF PAVEMENT EDGE. REFER TO TYPICAL SECTIONS FOR DETAIL.
- THE AR152410 "UNCLASSIFIED EXCAVATION" PAY ITEM SHALL INCLUDE REMOVAL OF ALL MATERIALS DOWN TO PROPOSED SUBGRADE ELEVATION WITHIN THE LIMITS SHOWN, INCLUDING OIL & CHIP, AGGREGATE, MILLINGS, PATCHES, OR ANY OTHER MATERIALS. REMOVAL OF PARKING BLOCKS, TEMPORARY RELOCATION OF ONSITE DUMPSTER AND OTHER ITEMS SHALL BE INCIDENTAL.
- EARTHWORK SUMMARY:

CUT - 950 CUBIC YARDS FILL - 70 CUBIC YARDS

- 4. ALL EXCAVATED MATERIAL SHALL BE HAULED OFF AND DISPOSED OF OFFSITE, TOPSOIL MATERIAL SHALL BE REUSED IN THE TURF SHOULDERS.
- 5. SAWCUTS SHALL BE MADE PRIOR TO REMOVAL ALONG EXISTING PAVEMENT EDGES TO REMAIN.
- 6. A NOMINAL QUANTITY OF "SUBGRADE REPAIR" PAY ITEM HAS BEEN INCLUDED FOR USE IN UNDERCUTTING ANY SOFT AREAS ENCOUNTERED DURING EXCAVATION. QUANTITY WILL BE USED AT THE DISCRETION OF THE RESIDENT ENGINEER.

EXISTING	EXISTING LEGEND		
	ENTRANCE ROAD (OIL AND CHIP)		
	AIRPORT PROPERTY LINE		
x	AIRPORT FENCE (AIRFIELD)		
UGE	UNDERGROUND ELECTRIC LINE (PRIMARY)		
E	ELECTRIC LINE		
SS	STORM SEWER		
G	GAS LINE		
0	MANHOLE		
-0- ¤	LIGHTING		

HANSON Engineering | Planning | Allied Servic

Offices Nationwide www.hanson-inc.com

Hanson Professional Services Inc. 1525 S. 6th Street Springfield, IL 62703 phone: 217-788-2450 fax: 217-788-2503

Illinois Licensed Professional Service Corporation #184-001084

Vandalia Park District 900 North Locust Street Vandalia, Illinois 62471

REHABILITATION OF AIRPORT ENTRANCE ROAD AND PARKING LOT

IDA No: VLA-4737 SBG No: 3-17-SBGP-120/133/139

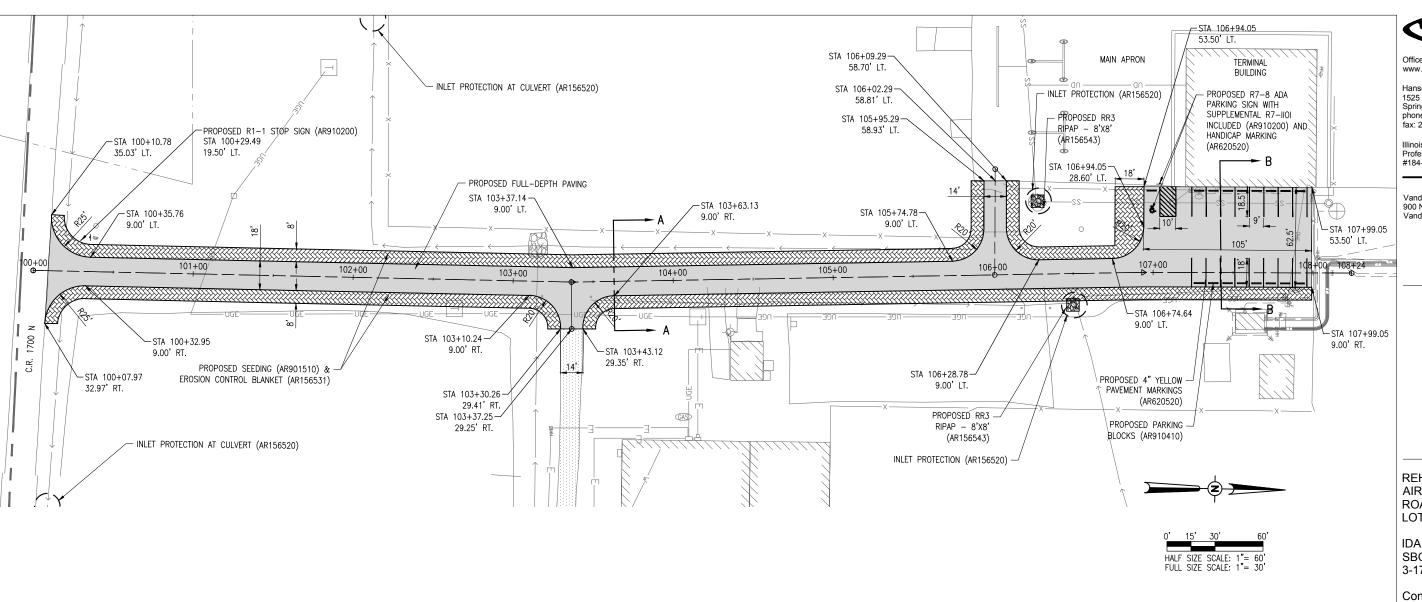
Contract No: VA021

NO.	DATE	DES	CRIPT	ION
110.	DAIL	DES	DWN	REV
ISSUE:	02/28/20	020 (F	OR BID))
PROJEC	CT NO: 1	9A010	4	
CAD FIL	E: C-006	6-REM	.DWG	
DESIGN	I BY: KB	S 1/1	5/2020	

CAD FILE: C-006-REM.DWG
DESIGN BY: KBS 1/15/2020
DRAWN BY: HLE 1/15/2020
REVIEWED BY: KBS 2/27/2020

SHEET TITLE

REMOVAL PLAN



EXISTING	PROPOSED	LEGEND
		AR401613 - BIT. SURFACE COURSE
		AR901510 - SEEDING & AR156531 - EROSION CONTROL BLANKET
		AIRPORT PROPERTY LINE
x		AIRPORT FENCE
UGE		UNDERGROUND ELECTRIC LINE (PRIMARY)
——Е——		ELECTRIC LINE
SS		STORM SEWER
G		GAS LINE
0		MANHOLE
-O- ¤		LIGHTING

HANSON Engineering | Planning | Allied Ser

> Offices Nationwide www.hanson-inc.com

Hanson Professional Services Inc. 1525 S. 6th Street Springfield, IL 62703 phone: 217-788-2450 fax: 217-788-2503


Illinois Licensed Professional Service Corporation #184-001084

Vandalia Park District 900 North Locust Street Vandalia, Illinois 62471

REHABILITATION OF AIRPORT ENTRANCE ROAD AND PARKING LOT

IDA No: VLA-4737 SBG No: 3-17-SBGP-120/133/139

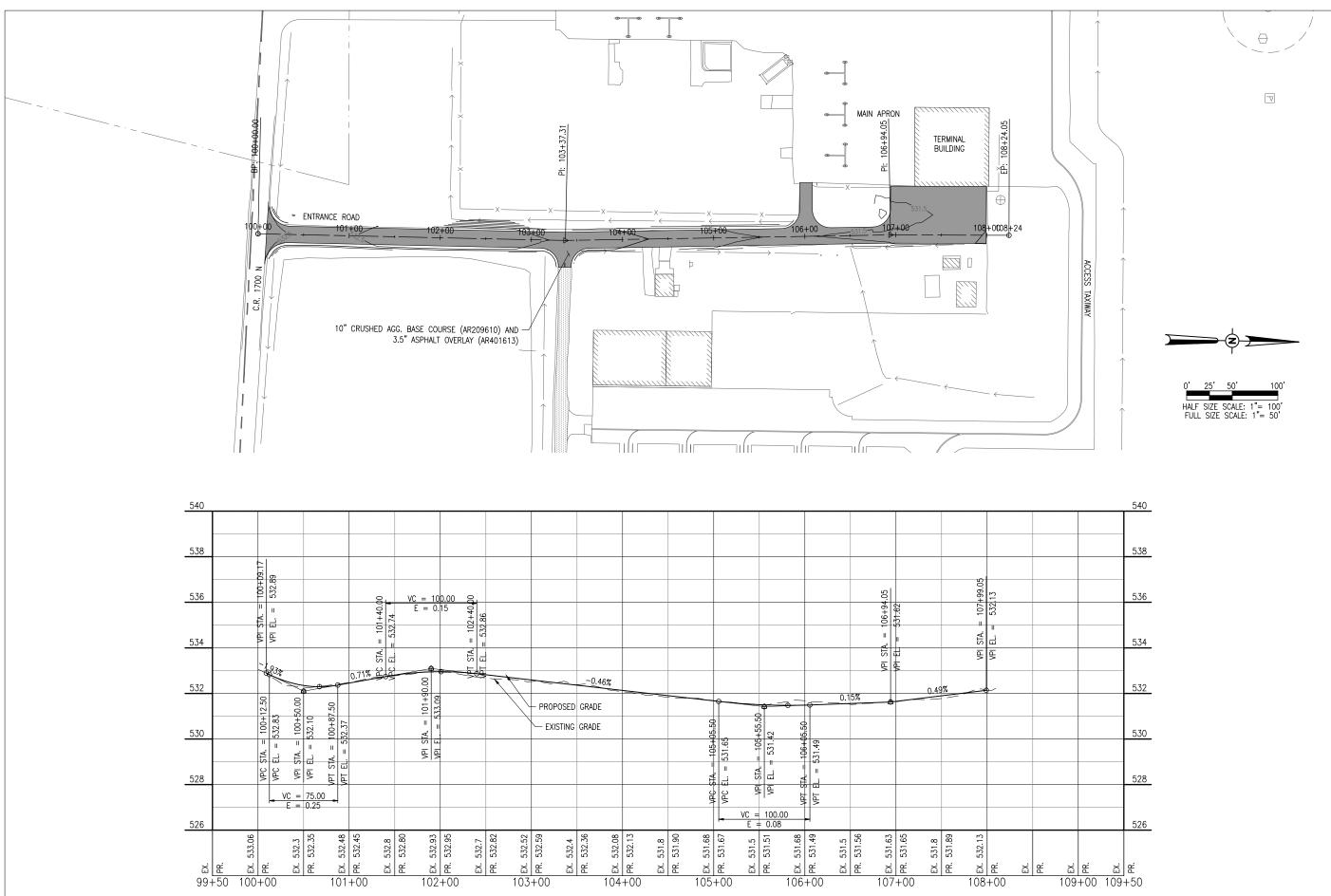
Contract No: VA021



REVIEWED BY: KBS 2/27/2020

SHEET TITLE

CONSTRUCTION PLAN





www.hanson-inc.com

Hanson Professional Services Inc. 1525 S. 6th Street Springfield, IL 62703 phone: 217-788-2450 fax: 217-788-2503


Illinois Licensed Professional Service Corporation #184-001084

Vandalia Park District 900 North Locust Street Vandalia, Illinois 62471

REHABILITATION OF AIRPORT ENTRANCE **ROAD AND PARKING** LOT

IDA No: VLA-4737 SBG No: 3-17-SBGP-120/133/139

Contract No: VA021



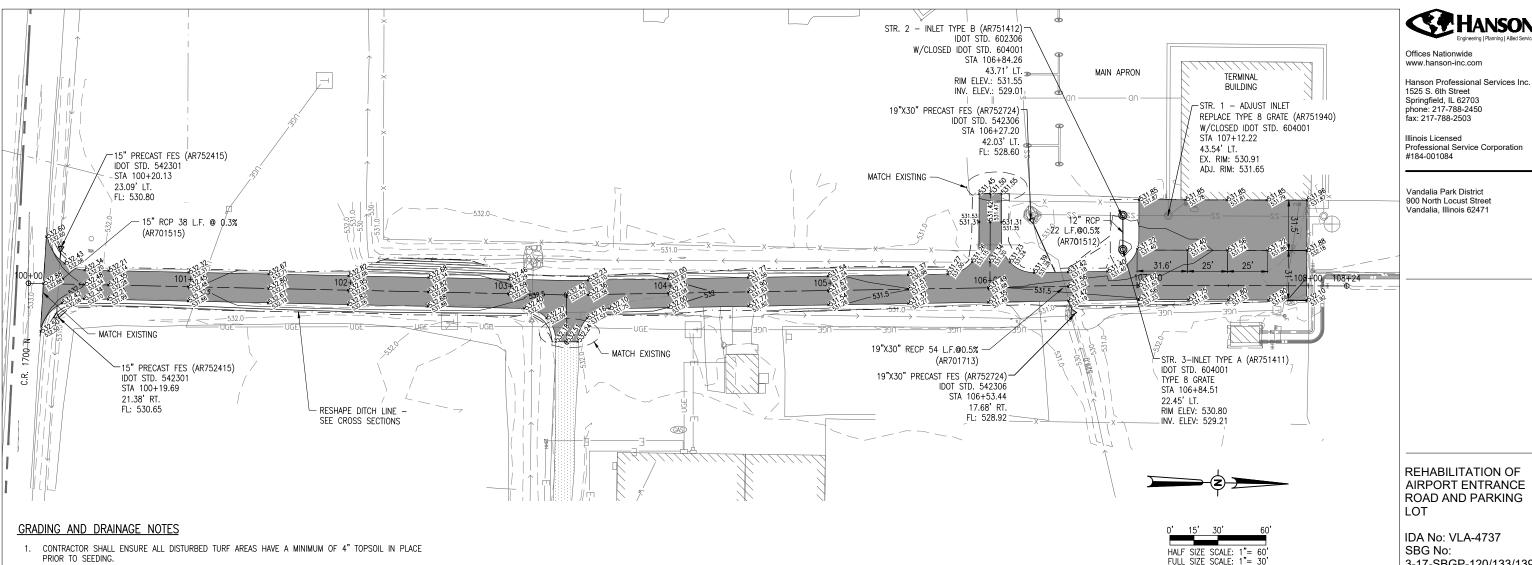
CAD FILE: C-008-PNP.DWG

DESIGN BY: KBS 1/15/2020 DRAWN BY: HLE 1/15/2020

REVIEWED BY: KBS 2/27/2020

SHEET TITLE

PLAN AND PROFILE



Professional Service Corporation #184-001084 Vandalia Park District 900 North Locust Street Vandalia, Illinois 62471

REHABILITATION OF AIRPORT ENTRANCE **ROAD AND PARKING** LOT

IDA No: VLA-4737 SBG No: 3-17-SBGP-120/133/139

Contract No: VA021

		NO.	DATE	DESCRIPTION			
				DES	DWN	REV	
	l	ISSUE: 02/28/2020 (FOR BID)					
	Ì	PROJECT NO: 19A0104					

CAD FILE: C-009-GRD.DWG DESIGN BY: KBS 1/15/2020

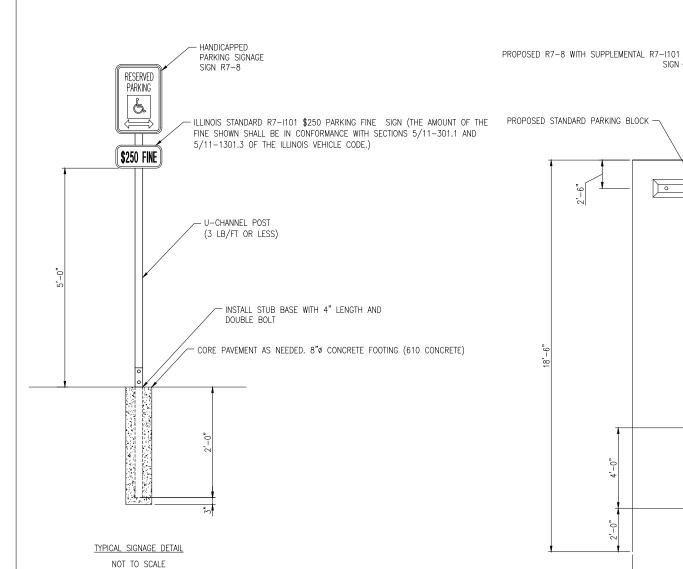
DRAWN BY: HLE 1/15/2020 REVIEWED BY: KBS 2/27/2020

SHEET TITLE

GRADING AND DRAINAGE PLAN

EXISTING PROPOSED LEGEND BITUMINOUS PAVEMENT 1-FOOT CONTOURS ×113.75 ×1^{13,15} ELEVATION

2. REFER TO NOTED IDOT HIGHWAYS STANDARDS FOR DRAINAGE STRUCTURE DETAILS.



POSED STANDARD PARKING BLOCK

YELLOW PAINT TYP.

YELLOW PAINT TYP.

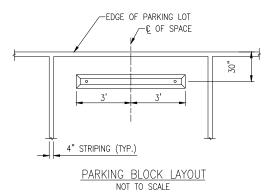
YELLOW PAINT TYP.

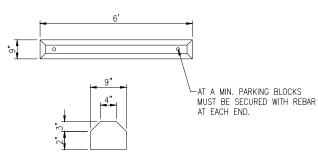
YELLOW PAINT TYP.

TYPICAL HANDICAPPED PARKING SPACE PAINT STRIPING

SCALE: NONE

NOTE: CENTER SYMBOL AND PARKING BLOCK HORIZONTALLY IN STALL.





STANDARD PRE-CAST PARKING BLOCK
NOT TO SCALE

NOTES: A FUNCTIONAL EQUIVALENT OF THE STANDARD PARKING BLOCK MAY BE USED IF APPROVED BY THE ENGINEER AND AIRPORT MANAGER PRIOR TO INSTALLATION.

THE PARKING BLOCK SHALL BE INSTALLED WITH A MIN OF TWO PINS AT EACH END WITH A MIN EMBEDMENT OF 15" AND BE PAINTED YELLOW.

HANSON Engineering | Planning | Allied Service

Offices Nationwide www.hanson-inc.com

Hanson Professional Services Inc. 1525 S. 6th Street Springfield, IL 62703 phone: 217-788-2450 fax: 217-788-2503


Illinois Licensed
Professional Service Corporation
#184-001084

Vandalia Park District 900 North Locust Street Vandalia, Illinois 62471

REHABILITATION OF AIRPORT ENTRANCE ROAD AND PARKING LOT

IDA No: VLA-4737 SBG No: 3-17-SBGP-120/133/139

Contract No: VA021



SHEET TITLE

PARKING DETAILS



Offices Nationwide www.hanson-inc.com

Hanson Professional Services Inc. 1525 S. 6th Street Springfield, IL 62703 phone: 217-788-2450 fax: 217-788-2503


Illinois Licensed Professional Service Corporation #184-001084

Vandalia Park District 900 North Locust Street Vandalia, Illinois 62471

REHABILITATION OF AIRPORT ENTRANCE ROAD AND PARKING LOT

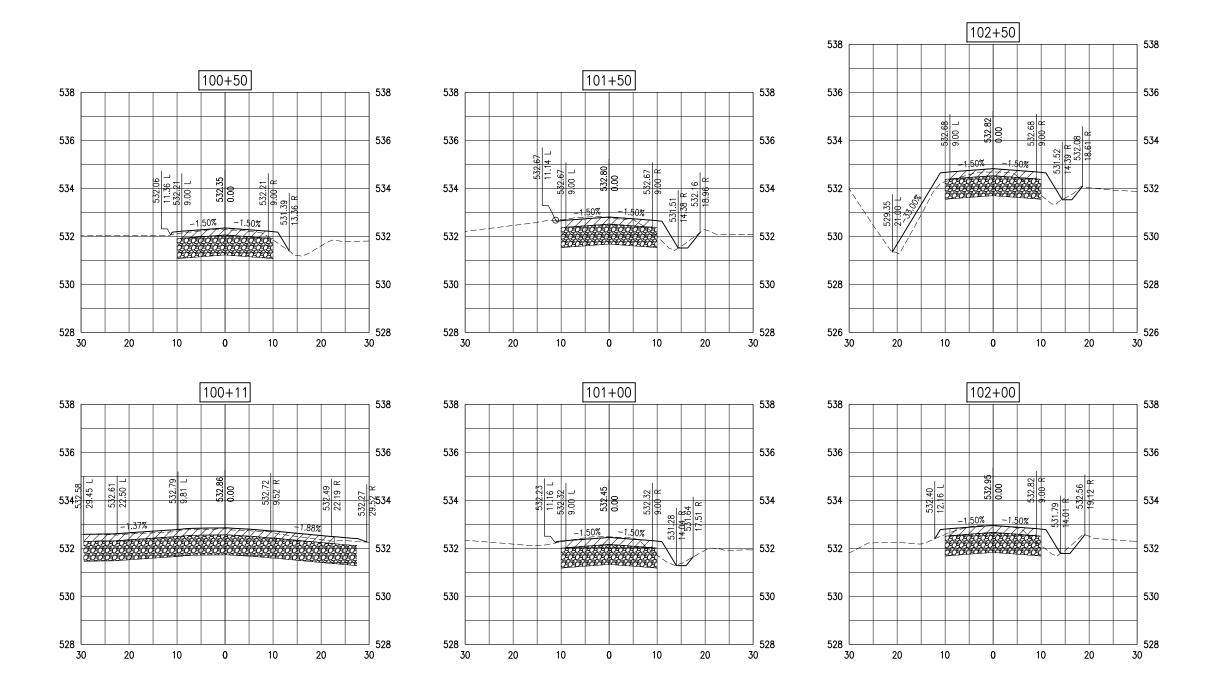
IDA No: VLA-4737 SBG No: 3-17-SBGP-120/133/139

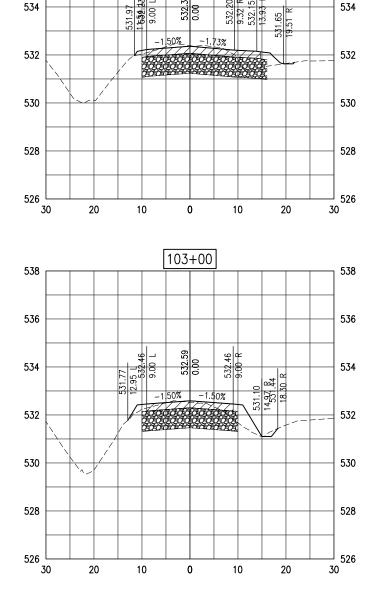
Contract No: VA021



SHEET TITLE

CROSS SECTIONS -SHEET 1





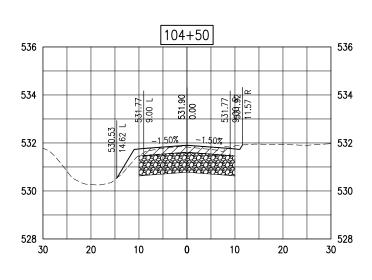
103+50

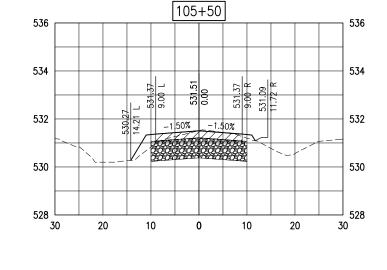
538

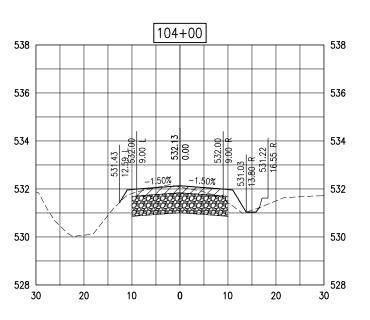
536

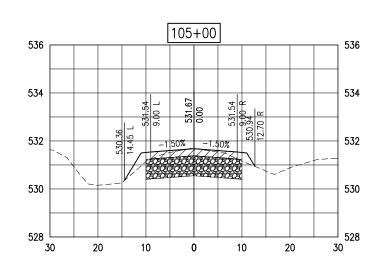
538

536









HANSON Engineering | Planning | Allied Services

Offices Nationwide www.hanson-inc.com

Hanson Professional Services Inc. 1525 S. 6th Street Springfield, IL 62703 phone: 217-788-2450 fax: 217-788-2503


Illinois Licensed Professional Service Corporation #184-001084

Vandalia Park District 900 North Locust Street Vandalia, Illinois 62471

REHABILITATION OF AIRPORT ENTRANCE ROAD AND PARKING LOT

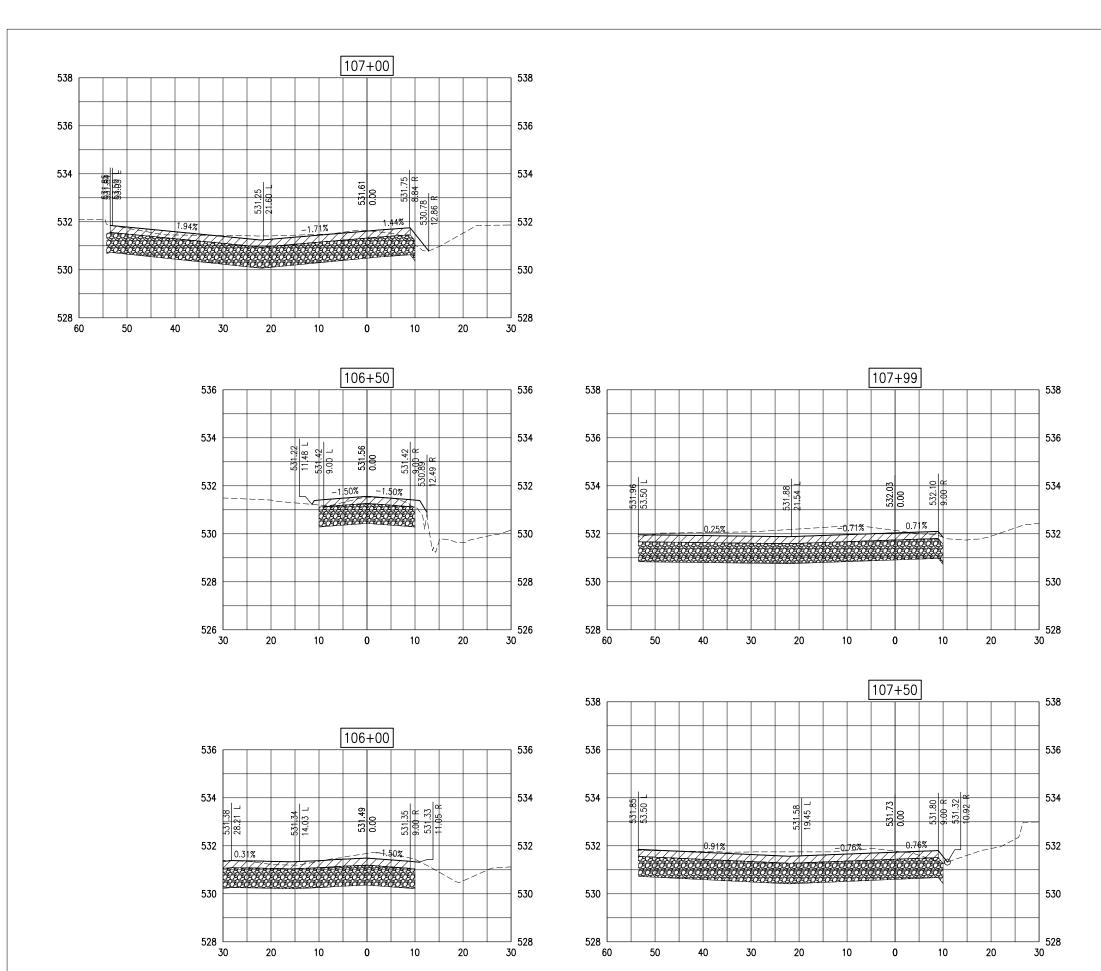
IDA No: VLA-4737 SBG No: 3-17-SBGP-120/133/139

Contract No: VA021



CROSS SECTIONS -SHEET 2

SHEET TITLE





Offices Nationwide www.hanson-inc.com

Hanson Professional Services Inc. 1525 S. 6th Street Springfield, IL 62703 phone: 217-788-2450 fax: 217-788-2503


Illinois Licensed Professional Service Corporation #184-001084

Vandalia Park District 900 North Locust Street Vandalia, Illinois 62471

REHABILITATION OF AIRPORT ENTRANCE ROAD AND PARKING LOT

IDA No: VLA-4737 SBG No: 3-17-SBGP-120/133/139

Contract No: VA021



SHEET TITLE

CROSS SECTIONS -SHEET 3