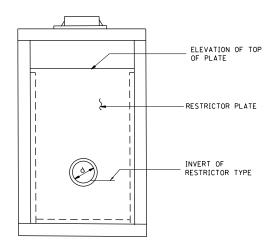
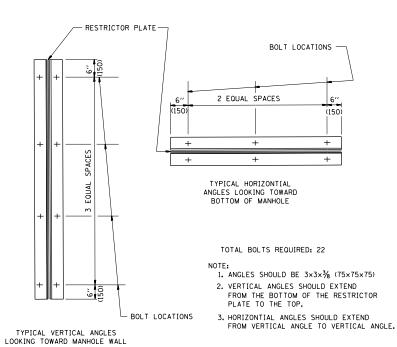
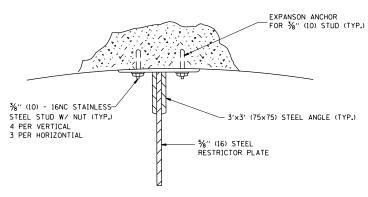


SECTION B-B



SECTION C-C

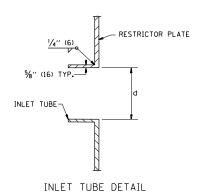




## ANGLE FASTENER DETAIL

## NOTES:

- 1. ALL STEEL ANGLES AND PLATES TO BE GALVANIZED AFTER FABRICATION.
- 2. ALL RESTRICTOR PLATES, ANGLES AND HARDWARE TO BE INCLUDED IN THE COST OF THE MANHOLE.
- 3. BASIS OF PAYMENT: "MANHOLES TYPE A, 6 FT. (1.8 m)-DIAMETER, TYPE 1 FRAME, CLOSED LID, RESTRICTOR PLATE" EACH



RESTRICTOR TYPE RE-ENTRANT RE-ENTRANT SHARP EDGED SQUARE EDGED SQUARE EDGED ROUNDED TUBE TUBE <del>-</del> ENGTH: 2-1/2 DI LENGTH: 1/2 TO 1 DI C=.98

VALUES OF "C" FOR CIRCULAR AND SQUARE ORIFICES

C=.61

## STEEL ANGLE BOLTING DETAILS

ALL DIMENSIONS ARE IN INCHES (MILLIMETERS) UNLESS OTHERWISE SHOWN.

FILE NAME =	USER NAME = Tariqfm	DESIGNED	-	R. SHAH	REVISED	-	R. SHAH 10-25-94
c:\pw_work\pwidot\tariqfm\d0315748\DistS	pw_work\pwidot\tariqfm\d03l5748\DistS <mark>t</mark> d.dgn		-		REVISED	-	E. GOMEZ 08-28-00
	PLOT SCALE = 100.0002 '/ in.	CHECKED	-		REVISED	-	M. GOMEZ 01-08-01
	PLOT DATE = 3/31/2014	DATE	-	09-09-94	REVISED	-	

STATE OF ILLINOIS							
DEPARTMENT OF TRANSPORTATION	N						

MANHOLE WITH						F.A.P. RTE.	SECTION	COUNTY	TOTAL SHEETS	SHEET NO.
RESTRICTOR PLATE					372	0303S-TS	COOK	87	70	
						BI	D600-04 (BD-12)	CONTRACT NO. 60X0		80X08
SCALE: NONE	OF 1	DF 1 SHEETS	STA.	TO STA.	FED. ROAD DIST. NO. 1 JULINOIS FED. AID PROJECT					