STATE OF ILLINOIS **DEPARTMENT OF TRANSPORTATION**

D-97-067-18



DEPARTMENT OF TRANSPORTATION

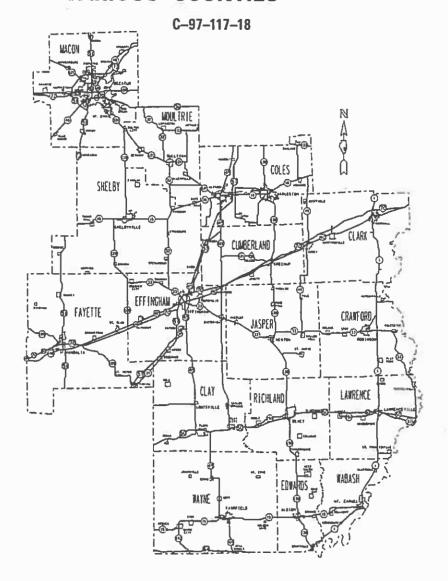
STATE OF ILLINOIS

PRINTED BY THE AUTHORITY OF THE STATE OF ILLINOIS

PROPOSED HIGHWAY PLANS

VARIOUS ROUTES SECTION D7 GUARDRAIL 2019-1

GUARDRAIL MAINTENANCE VARIOUS COUNTIES



FOR INDEX OF SHEETS, SEE SHEET NO. 2



ENGINEERING SCALES. REDUCED SIZED PLANS WILL NOT CONFORM TO STANDARD SCALES. IN MAKING MEASUREMENTS ON REDUCED PLANS, THE ABOVE SCALES MAY BE USED.

JOINT UTILITY LOCATION INFORMATION FOR EXCAVATORS 1-800-892-0123

PROJECT ENGINEER BRIAN LEWIS PROJECT MANAGER

CONTRACT NO. 74880

GENERAL NOTES

THIS PROJECT IS LOCATED ON VARIOUS ROUTES IN VARIOUS COUNTIES ALL LOCATED WITHIN REGION 4-DISTRICT 7. THE WORK INCLUDED IN THIS SECTION CONSISTS OF VARIOUS TYPES OF GUARDRAIL REPAIR AND ALL OTHER WORK NECESSARY TO COMPLETE THIS SECTION.

ALL WORK IS TO BE REPLACED IN KIND OR, AS INDICATED ON THE CONTRACT PLANS OR PROVISIONS.

THE LOCATIONS OF THE REPAIR AREAS WILL BE DETERMINED BY THE ENGINEER.

GUARDRAIL WORK SHALL INCLUDE ALIGNMENT AS NECESSARY TO RESTORE THE RAIL TO THE ORIGINAL CONDITIONS.

BEFORE ORDERING THE IMPACT ATTENUATORS, THE CONTRACTOR MUST CONTACT THE RESIDENT ENGINEER TO RECEIVE APPROVAL OF THE PROPOSED INSTALLATION.

REMOVAL OF DAMAGED MATERIALS SHALL INCLUDE DISMANTLING, LOADING, HAULING AND DISPOSAL. THE WORK SITE SHALL BE LEFT IN A SAFE AND ORDERLY CONDITION.

MATERIAL SHALL NOT BE LEFT ON OR WITHIN 18' OF THE ROADWAY DURING NON-WORKING HOURS.

TRAFFIC CONTROL SHALL BE INCLUDED IN THE BID PRICE FOR ITEMS IN THE SUMMARY OF QUANTITIES; APPROPRIATE STANDARDS ARE LISTED ON SHEET NO. 2.

THE LIMITS OF THE DAMAGED GUARDRAIL WILL BE MARKED WITH PAINT. THE REPLACEMENT PARTS AND THE QUANTITIES INDICATED ARE WITHIN THESE LIMITS AS MARKED.

REMOVED GUARDRAIL THAT IS NOT REPLACED ON THE SAME DAY MUST BE DELINEATED WITH LIGHTED BARRICADES. NO LOCATIONS SHALL BE LEFT WITHOUT EITHER LIGHTED BARRICADES OR RESTORED GUARDRAIL AT ANY TIME.

GUARDRAIL MARKERS SHALL NOT BE ATTACHED TO TERMINAL SECTIONS.

ILLINOIS STATE LAW REQUIRES A 48-HOUR NOTICE TO BE GIVEN TO UTILITIES BEFORE DIGGING. FIELD MARKING OF FACILITIES MAY BE OBTAINED BY CONTACTING J.U.L.I.E. (PH. 800-892-0123) OR FOR NON-MEMBER, THE UTILITY COMPANY DIRECTLY.

ANY WORK ORDER MAY BE CANCELLED AT THE ENGINEER'S DISCRETION.

SELF WEATHERING STEEL ITEMS (CORTEN) WILL BE PAID FOR THE SAME AS REGULAR ITEMS.

NO OVERNIGHT LANE CLOSURES WILL BE ALLOWED.

THE CONTRACTOR IS ADVISED THAT THE GUARDRAIL PAY ITEMS INCLUDED IN THE PLANS MAY BE USED TO REPLACE/REPAIR SPBGR AND TRAFFIC BARRIER TERMINALS FOR THE MIDWEST GUARDRAIL SYSTEM AS SHOWN IN THE HIGHWAY STANDARDS AS WELL AS SPBGR AND TRAFFIC BARRIER TERMINALS INSTALLED PRIOR TO JAN. 1, 2007. NO ADDITIONAL COMPENSATION WILL BE ALLOWED FOR UTILIZING THE CURRENT MIDWEST GUARDRAIL SYSTEM STANDARD.

INDEX OF SHEETS

- COVER SHEET
- INDEX OF SHEETS AND GENERAL NOTES
- SUMMARY OF QUANTITIES 3-5
- DETAIL OF IMPACT ATTENUATORS (NON-DIRECTIVE) TL 3

THE FOLLOWING STANDARDS ARE A PART OF THESE PLANS AND ARE INCLUDED AFTER SHEET NO. 6:

- 630001-12 STEEL PLATE BEAM GUARDRAIL
- 630101-10 STRONG POST GUARDRAIL ATTACHED TO CULVERT
- 630106-02 LONG-SPAN GUARDRAIL OVER CULVERT
- 630201-07 PCC/HMA STABILIZATION AT STEEL PLATE BEAM GUARDRAIL
- 630301-09 SHOULDER WIDENING FOR TYPE 1 (SPECIAL) GUARDRAIL TERMINALS
- 631006-08 TRAFFIC BARRIER TERMINAL, TYPE 1B
- 631011-10 TRAFFIC BARRIER TERMINAL, TYPE 2
- 631026-06 TRAFFIC BARRIER TERMINAL, TYPE 5
- 631031-15 TRAFFIC BARRIER TERMINAL, TYPE 6
- 631032-09 TRAFFIC BARRIER TERMINAL, TYPE 6A
- 631033-07 TRAFFIC BARRIER TERMINAL, TYPE 6B
- 636001-02 CABLE ROAD GUARD SINGLE STRAND
- 643001-02 SAND MODULE IMPACT ATTENUATORS
- 664001-02 CHAIN LINK FENCE
- 665001-02 WOVEN WIRE FENCE
- 701001-02 OFF-ROAD OPERATIONS, 2L, 2W, MORE THAN 15' AWAY 701006-05 OFF-ROAD OPERATIONS, 2L, 2W, 15' TO 24" FROM PAVEMENT EDGE
- 701011-04 OFF-ROAD MOVING OPERATION, 2L, 2W, DAY ONLY
- 701101-05 OFF-ROAD OPERATIONS, MULTILANE, 15' TO 24" FROM PAVEMENT EDGE
- 701106-02 OFF-ROAD OPERATIONS, MULTILANE, MORE THAN 15' AWAY
- 701201-05 LANE CLOSURE, 2L, 2W, DAY ONLY, FOR SPEEDS >/= 45 MPH
- 701301-04 LANE CLOSURE, 2L, 2W, SHORT TIME OPERATIONS
- 701400-09 APPROACH TO LANE CLOSURE, FREEWAY/EXPRESSWAY
- 701406-12 LANE CLOSURE, FREEWAY/EXPRESSWAY, DAY OPERATIONS ONLY
- 701421-08 LANE CLOSURE, MULTILANE, DAY OPERATIONS ONLY, FOR SPEEDS >/=45 MPH TO 55 MPH
- 701426-09 LANE CLOSURE, MULTILANE, INTERMITTENT OR MOVING OPERATION, FOR SPEEDS >/=45 MPH
- 701427-05 LANE CLOSURE, MULTILANE, INTERMITTENT OR MOVING OPERATION, FOR SPEEDS </=40 MPH
- 701428-01 TRAFFIC CONTROL, SETUP AND REMOVAL, FREEWAY/EXPRESSWAY
- 701456-05 PARTIAL EXIT RAMP CLOSURE FREEWAY/EXPRESSWAY
- 701501-06 URBAN LANE CLOSURE, 2L, 2W UNDIVIDED
- 701601-09 URBAN LANE CLOSURE, MULTILANE, 1W OR 2W WITH NONTRAVERSABLE MEDIAN
- 701606-10 URBAN SINGLE LANE CLOSURE MULTILANE, 2W WITH MOUNTABLE MEDIAN
- 701611-01 URBAN HALF ROAD CLOSURE, MULTILANE, 2W WITH MOUNTABLE MEDIAN
- 701701-10 URBAN LANE CLOSURE, MULTILANE INTERSECTION
- 701901-08 TRAFFIC CONTROL DEVICES
- 725001-01 OBJECT AND TERMINAL MARKERS
- 782006 GUARDRAIL AND BARRIER WALL REFLECTOR MOUNTING DETAILS

USER NAME = steffenmk	DESIGNED -	REVISED -
	DRAWN -	REVISED -
PLOT SCALE = 36000.0000 ' / in.	CHECKED -	REVISED -
PLOT DATE = 2/5/2019	DATE -	REVISED -

		GE	NERAL NO	TES &		F.A. RTE	SEC ⁻	ΓΙΟΝ		COUNTY	TOTAL SHEETS	SHEET NO.
		10	NDEX OF	CHEETC			D7 GUARDE	RAIL 201	9-1	VARIOUS	6	2
			ADEX OF	SIILLIS						CONTRACT	Γ NO. 7	4880
SCALE:	SHEET	OF	SHEETS	STA.	TO STA.			ILLINOIS	FED. A	ID PROJECT		

100% STATE 100% STATE

	SUMMARY OF QUANTITIES				ISTRUCTION TYPE	CODE	-	SUMMARY OF QUANTITIES		-		ISTRUCTION TYPE	CODE
CODE NO	ITEM	UNIT	TOTAL OUANTITIES	0021 MCHD	0021 Cont. Maint.		CODE NO	ITEM	UNIT	TOTAL QUANTITIES	0021 MCHD	0021 Cont. Maint.	
3000001	STEEL PLATE BEAM GUARDRAIL, TYPE A, 6 FOOT	FOOT	40	25	15		63100169	TRAFFIC BARRIER TERMINAL, TYPE 1 (SPECIAL)	EACH	1	1		
	POSTS							FLARED					
3000003	STEEL PLATE BEAM GUARDRAIL, TYPE A, 9 FOOT	FOOT	30	15	15		63301210	REMOVE AND REERECT STEEL PLATE BEAM	FOOT	63	50	13	
	POSTS							GUARDRAIL, TYPE A					
53000007	STEEL PLATE BEAM GUARDRAIL, TYPE B, 6 FOOT	FOOT	30	15	15		63301215	REMOVE AND REERECT STEEL PLATE BEAM	FOOT	38	25	13	
	POSTS							GUARDRAIL. TYPE B					
 63000009	STEEL PLATE BEAM GUARDRAIL, TYPE B, 9 FOOT	FOOT	30	15	15		63400105	GUARD POSTS	EACH	6	5	1	
	POSTS									-		-	
							63600105	CABLE ROAD GUARD, SINGLE STRAND	FOOT	25	25		
3000030	STRONG POST GUARDRAIL ATTACHED TO CULVERT	FOOT	20	15	5								
							64300260	IMPACT ATTENUATORS (FULLY REDIRECTIVE,	EACH	1	1		
63100045	TRAFFIC BARRIER TERMINAL, TYPE 2	EACH	1	1				NARROW), TEST LEVEL 3					
63100070	TRAFFIC BARRIER TERMINAL, TYPE 5	EACH	1	1			66500105	WOVEN WIRE FENCE, 4'	FOOT	650	600	50	
3100085	TRAFFIC BARRIER TERMINAL, TYPE 6	EACH	5	5			72501000	TERMINAL MARKER - DIRECT APPLIED	EACH	7	5	2	
53100087	TRAFFIC BARRIER TERMINAL. TYPE 6A	EACH	1	1			78200005	GUARDRAIL REFLECTORS, TYPE A	EACH	70	60	10	
53100089	TRAFFIC BARRIER TERMINAL, TYPE 6B	EACH	1	1			X0100002	GRADING AND SHAPING SPECIAL	SQ YD	250	200	50	
3100167	TRAFFIC BARRIER TERMINAL, TYPE 1 (SPECIAL)	EACH	23	16	7		X0325264	REPAIR IMPACT ATTENUATORS (FULLY REDIRECTIVE,	EACH	1	1		
	TANGENT							NARROW), TEST LEVEL 3					

MODEL: Default

USER NAME = steffenmk	DESIGNED -	REVISED -
	DRAWN -	REVISED -
PLOT SCALE = 100.0000 / in.	CHECKED -	REVISED -
PLOT DATE = 2/5/2019	DATE -	REVISED -

STATE C	F ILLINOIS
DEPARTMENT OF	TRANSPORTATION

SCALE:

	SUMMA	RY OF C	UANTITIE	S	F.A. RTE.	SECTION	ON		COUNTY	TOTAL SHEETS	SHEET NO.
						D7 GUARDRA	AIL 201	9-1	VARIOUS	6	3
									CONTRACT	NO. 7	1880
SHEET	OF	SHEETS	STA.	TO STA.		II	ILLINOIS	FED. AI	D PROJECT		

100% STATE 100% STATE

	SUMMARY OF QUANTITIES				ISTRUCTION TYPE CO	DDE	_	SUMMARY OF QUANTITIES		-		STRUCTION TYPE	CODE
CODE NO	ITEM	UNIT	TOTAL QUANTITIES	0021 MCHD	0021 Cont. Maint.		CODE NO	ITEM	UNIT	TOTAL QUANTITIES	0021 MCHD	0021 Cont. Maint.	
6300210	GUARDRAIL BLOCKS	EACH	225	175	50		X6640308	CHAIN LINK GATES (SPECIAL)	EACH	1	1		
6300215	RAIL ELEMENT PLATES	EACH	195	180	15		x6640502	CHAIN LINK FENCE POST	EACH	4	4		
	NATE ELEMENT TEATES	EAGII	133	100	13		70010302	CHAIN LINK LENGE 1 031	LACIT	'	'		
5300217	RAIL ELEMENT PLATES (RADIUS)	EACH	6	5	1		Z0008760	EMERGENCY WORK CALL OUT	EACH	35	25	10	
6300220	EXTRUDER HEAD	EACH	3	2	1		Z0012752	CONCRETE STRUCTURE REPAIR	CU FT	2	2		
6300225	SINGLE END SECTION	EACH	4	3	1		Z0020210	PULL POST ARRANGEMENT	EACH	1	1		
6300231	STEEL POST, ATTACHED TO STRUCTURES	EACH	5	4	1		Z0029658	REPAIR TRAFFIC BARRIER TERMINAL TYPE 1	EACH	4	3	1	
6300235	WOOD POSTS	EACH	4	3	1			SPECIAL - POST					
							Z0051400	REMOVING AND RESETTING POSTS	EACH	4	3	1	
6300236	STEEL POSTS 6'	EACH	150	125	25		Z0052410	REPAIR TRAFFIC BARRIER TERMINAL, TYPE 1	EACH	18	15	3	
6300239	STEEL POSTS 9'	EACH	2	1	1			SPECIAL (TANGENT)					
6330310	REMOVE AND REINSTALL EXTRUDER HEAD	EACH	4	3	1		Z0052415	REPAIR TRAFFIC BARRIER TERMINAL, TYPE 1	EACH	4	4		
6331110	STEEL POSTS, SPECIAL	EACH	2	1	1			SPECIAL (FLARED)					
							Z0052600	REPAIR TRAFFIC BARRIER TERMINAL, TYPE 2	EACH	1	1		
6431220	REMOVE AND REPLACE IMPACT ATTENUATOR SAND MODULE	EACH	25	20	5		Z0052900	REPAIR TRAFFIC BARRIER TERMINAL, TYPE 4	EACH	1	1		
5640298	CHAIN LINK FENCE (SPECIAL)	FOOT	40	30	10		Z0053000	REPAIR TRAFFIC BARRIER TERMINAL, TYPE 5	EACH	1	1		

MODEL: Default

USER NAME = steffenmk	DESIGNED -	REVISED -
	DRAWN -	REVISED -
PLOT SCALE = 100.0000 ' / in.	CHECKED -	REVISED -
BLOT DATE - 2/5/2010	DATE	DEVICED

SCALE:

	SUMMA	RY OF O	UANTITIE	S	F.A. RTE.	SECTION		COUNTY	TOTAL SHEETS	SHEET NO.
						D7 GUARDRAIL 201	19-1	VARIOUS	6	4
								CONTRACT	NO. 74	1880
SHEET	OF	SHEETS	STA.	TO STA.		ILLINOIS	FED. A	ID PROJECT		

100% STATE

	SUMMARY OF QUANTITIES				NSTRUCTION TYPE	LODE		SHMMARY	ΩF	QUANTITIES				ISTRUCTION TYPE C
		T	TOTAL	0021	0021			JOIVIIVIAITI		QUANTITIES	1	TOTAL	0021	0021
ODE NO	ITEM	UNIT	OUANTITIES	MCHD	Cont. Maint.		CODE NO		ITEM		UNIT	QUANTITIES	MCHD	Cont. Maint.
0053100	REPAIR TRAFFIC BARRIER TERMINAL, TYPE 5A	EACH	1	1										
0053200	REPAIR TRAFFIC BARRIER TERMINAL, TYPE 6	EACH	5	5										
0053210	REPAIR TRAFFIC BARRIER TERMINAL, TYPE 6A	EACH	1	1										
0053220	REPAIR TRAFFIC BARRIER TERMINAL, TYPE 6B	EACH	1	1										
0059660	REPAIR TRAFFIC BARRIER TERMINAL TYPE 1	EACH	4	3	1									
	SPECIAL - RAIL ELEMENT PLATE													
0076480	TRAFFIC BARRIER TERMINAL CONNECTOR	EACH	2	2										

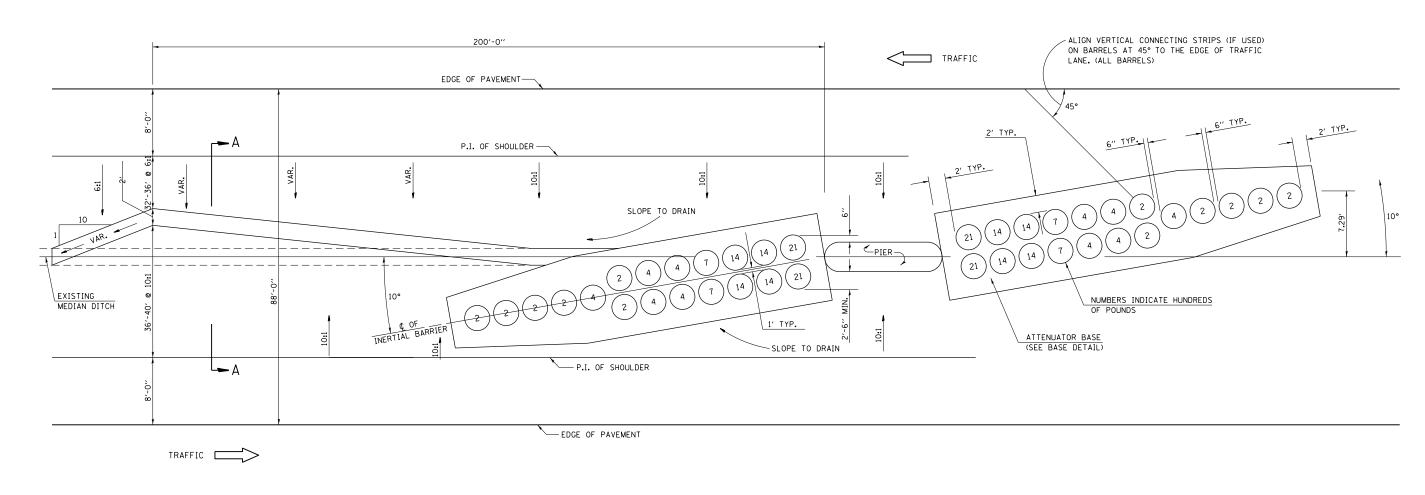
MODEL: Default

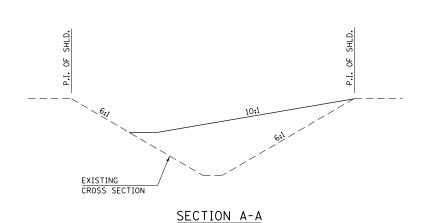
USER NAME = steffenmk	DESIGNED -	REVISED -
	DRAWN -	REVISED -
PLOT SCALE = 100.0000 / in.	CHECKED -	REVISED -
BLOT DATE - 2/5/2010	DATE	DEVICED

STATE C	F ILLINOIS
DEPARTMENT OF	TRANSPORTATION

SCALE:

	SUMMARY OF QUANTITIES				ES	F.A. RTE	SECTION	COUNTY	TOTAL SHEETS	SHEET NO.	
SOMMANT OF COANTITIES					D7 GUARDRAIL 201	VARIOUS	US 6				
									CONTRACT	NO. 7	4880
	SHEET	OF	SHEETS	STA.	TO STA.		ILLINOIS	ILLINOIS FED. AID PROJECT			

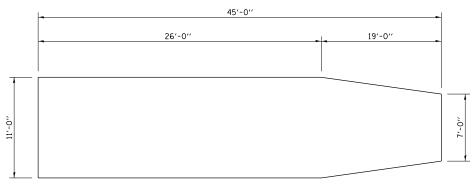




GRADING AND SHAPING DETAIL

DATE

REVISED



BASE DETAIL

SHEET

OF SHEETS STA.

GENERAL NOTES

- 1. ALL 10:1 SLOPES SHOWN ON THIS DETAIL SHALL BE CONSTRUCTED 10:1 OR FLATTER.
- 2. THE SLOPES AS SHOWN ON THIS DETAIL SHALL APPLY TO BOTH ENDS OF THE BRIDGE PIERS.
- 3. THE LENGTH X WIDTH OF MODULE LAYOUT IS 41.0' x 7.0': 19 MODULES 14.400 LBS.
- 4. IN AREAS OF 10:1 SLOPES PRECEDING THE ATTENUATOR IN THE MEDIAN INSTALLATION, FOUR OR MORE WOOD POSTS SHALL BE PLACED AT 5' INTERVALS IN THE MEDIAN ¢. SEE SPECIAL PROVISIONS AND SCHEDULES.

SCALE:

NOTE:

TO STA.

This sheet applies ONLY when making partial repair of an existing sand barrel array that was installed according to this drawing.

Use Standard 643001 for a complete replacement.

NOT TO SCALE

Note: All dimensions are in INCHES (millimeters) unless otherwise shown.

					DI	STRICT 7 DETAIL	. NO. Z	NO. Z0030150	
USER NAME = steffenmk	DESIGNED -	REVISED -		SAND BARREL DETAILS	F.A.	SECTION	COUNTY	TOTAL	SHEET
	DRAWN -	REVISED -	STATE OF ILLINOIS	SAND DANNEL DETAILS	IXIL.	D7 GUARDRAIL 2019-1	VARIOUS	6	6
PLOT SCALE = 36000.0000 ' / in.	CHECKED -	REVISED -	DEPARTMENT OF TRANSPORTATION				CONTRAC	T NO. 74	4880

PLOT DATE = 2/5/2019