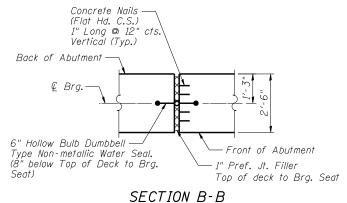


DIAPHRAGM ELEVATION AT ABUTMENT

East Abutment shown, West Abutment similar.

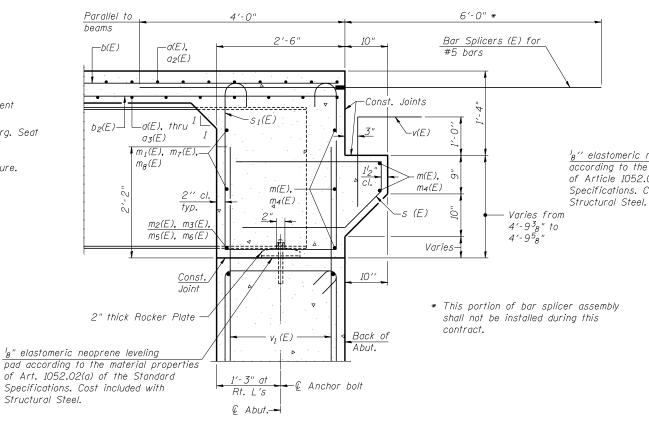


Cost of Water Seal included with Concrete Superstructure.

NOTES:

- 1. Reinforcement bars in diaphragm are billed with superstructure on sheet 10 of 35.
- 2. Concrete in diaphragm is included with Concrete Superstructure on sheet 10 of 35.
- 3. For details of bars s(E) & $s_1(E)$ see sheet 10 of 35.
- 4. The s(E) and $s_1(E)$ bars shall be placed parallel to the beams. Spacing for these bars shall be at right angles to the beams.

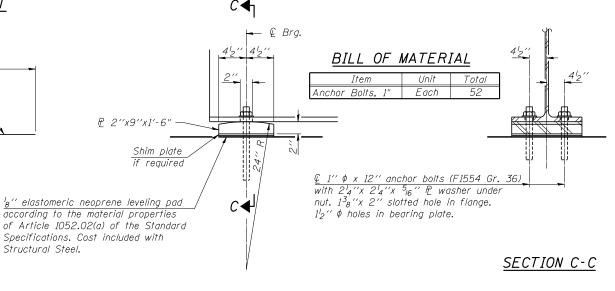
MIN. BAR LAP



SECTION A-A

Dimensions at right angles to abutment, except as shown.

<u>SOUTH OF & STUENKEL ROAD</u>



ELEVATION AT ABUTMENT

FIXED BEARING

Notes for Fixed Bearings:

- 1. Anchor bolts shall be ASTM F1554 all-thread (or an Engineer-approved alternative material) of the grade and diameter specified. The corresponding specified grade of AASHTO M314 anchor bolts may be used in lieu of ASTM F1554.
- 2. Anchor bolts at fixed bearings may be either cast in place or installed in holes drilled after the supported member is in place.
- 3. Drilled and set anchor bolts shall be installed according to Article 521.06 of the Standard Specifications.
- 4. Two '8" adjusting shims shall be provided for each bearing in addition to all other plates or shims and placed as shown on bearing details.

	TYLININTERNATIONAL	USER NAME =	DESIGNED - PK	REVISED -	STATE OF ILLINOIS	SUPERSTRUCTURE DETAILS - 3	F.A.I RTF	SECTION	COUNTY	TOTAL	SHEET
			CHECKED - SP	REVISED -		STRUCTURE NO. 099-0526	57	99-1HB-R	WILL	63	33
		PLOT SCALE =	DRAWN - PK	REVISED -	DEPARTMENT OF TRANSPORTATION				CONTRACT NO. 6		60T40
		PLOT DATE =	CHECKED - SP	REVISED -		SHEET NO. 11 OF 35 SHEETS	ILLINOIS FED. AID PROJECT				

P:\602612(I-57_@_Stuenkel)\structural\SuperstructureDtl3.dgn