

STANDARD BAR SPLICER ASSEMBLY

Minimum Lap Lengths						
Bar size to be spliced	Table 1	Table 2	Table 3	Table 4	Table 5	Table 6
3, 4	1'-5''	1'-11''	2'-1''	2'-4''	2'-7''	2'-11''
5	1'-9''	2'-5"	2'-7''	2'-11''	3'-3''	3'-8''
6	2'-1''	2'-11''	3'-1''	3′-6′′	3′-10′′	4'-5''
7	2'-9''	3′-10′′	4'-2''	4′-8′′	5′-2′′	5′- <i>10′′</i>
8	3′-8′′	5′-1′′	5′-5′′	6′-2′′	6′-9′′	7′-8′′
9	4'-7''	6′-5′′	6′-10′′	7′-9′′	8'-7''	9′-8′′

Table 1: Black bar, 0.8 Class C

Table 2: Black bar, Top bar lap, 0.8 Class C

Table 3: Epoxy bar, 0.8 Class C

Table 4: Epoxy bar, Top bar lap, 0.8 Class C

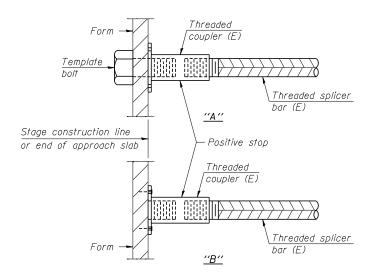
Table 5: Epoxy bar, Class C

Table 6: Epoxy bar, Top bar top, Class C

Threaded splicer bar length = min. lap length + 1^l_2 " + thread length

* Epoxy not required on Bar Splicer Assembly components used in conjunction with black bars.

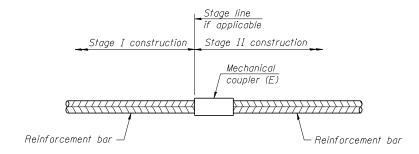
Location	Bar	No. assemblies	Table for minimum
Locarion	size	required	lap length
West Abutment	#5	44	Table 6
East Abutment	#5	44	Table 6
West Abutment	#7	28	Table 6
East Abutment	#7	28	Table 6



INSTALLATION AND SETTING METHODS

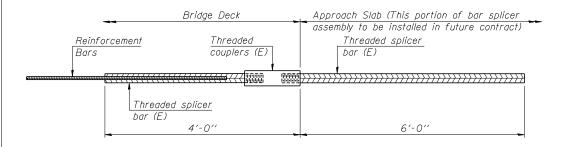
"A": Set bar splicer assembly by means of a template bolt.
"B": Set bar splicer assembly by nailing to wood forms or cementing to steel forms.

(E) : Indicates epoxy coating.



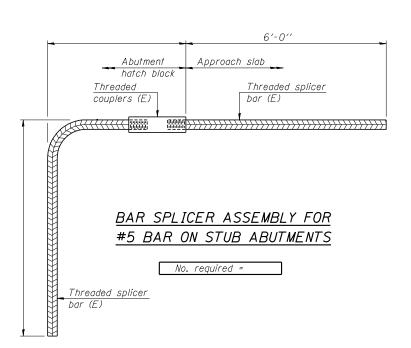
STANDARD MECHANICAL SPLICER

Location	Bar size	No. assemblies required



BAR SPLICER ASSEMBLY FOR #5 BAR ON INTEGRAL OR SEMI-INTEGRAL ABUTMENTS

No. required = 216



NOTES

Splicer bars shall be deformed with threaded ends and have a minimum 60 ksi yield strength.

All reinforcement shall be lapped and tied to the splicer bars.

Bar splicer assemblies shall be epoxy coated according to the requirements for reinforcement bars. See Section 508 of the Standard Specifications. See approved list of bar splicer assemblies and mechanical splicers for alternatives.

BSD-1

1-27-12

TALINITEDNIA TIONIA I	USER NAME =	DESIGNED - PK	REVISED -
		CHECKED - SP	REVISED -
TYLIN INTERNATIONAL	PLOT SCALE =	DRAWN - PK	REVISED -
	PLOT DATE =	CHECKED - SP	REVISED -

STATE OF ILLINOIS
DEPARTMENT OF TRANSPORTATION

BAR SPLICER ASSEMBLY AND MECHANICAL SPLICER DETAILS
STRUCTURE NO. 099-0526

SHEET NO. 29 OF 35 SHEETS

p:\602612(1-57_@_stuenkel)\structural\BarSplicer.dgn