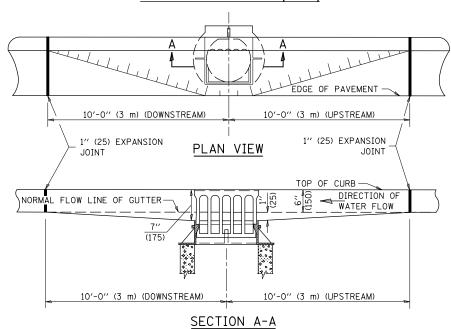
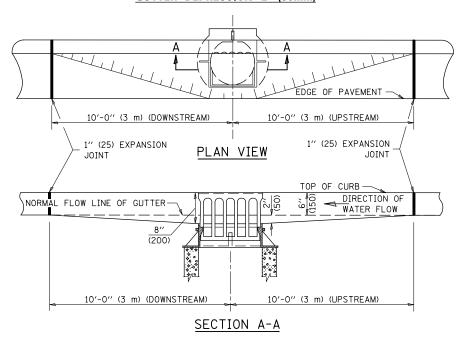
## **GUTTER DEPRESSION 1" (25mm)**



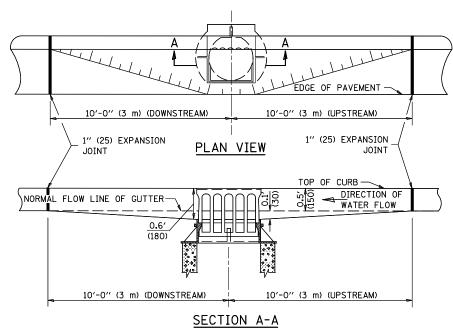
#### **GUTTER DEPRESSION 2" (50mm)**



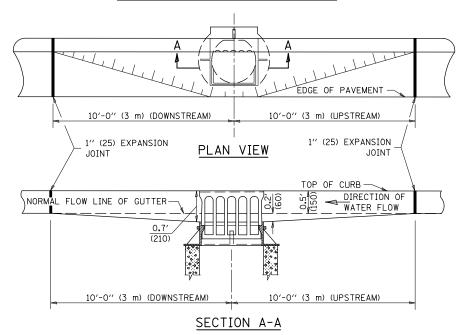
# GENERAL NOTES

- 1. THE TWO EXPANSION JOINTS SHALL BE PLACED AS SHOWN IN STANDARD 606001.
- 2. THE GUTTER GRADE SHALL BE DEPRESSED AT ALL INLETS, CATCH BASINS AND MANHOLES UNLESS OTHERWISE SPECIFIED IN THE PLANS.
- 3. THE COST OF THIS WORK SHALL BE INCLUDED IN THE COST OF THE VARIOUS PAY ITEMS OF WORK INVOLVED.

### **GUTTER DEPRESSION 0.1 FOOT (30mm)**



### **GUTTER DEPRESSION 0.2 FOOT (60mm)**



Note: All dimensions are in INCHES (millimeters) unless otherwise shown.

DISTRICT	5	DETAIL	NO.	606AA	<b>AA</b>
	9	DEIAIL	140.	OUGAA	

FILE NAME =	USER NAME = hoganbj	DESIGNED	REVISED - 11∠Ω6			F.A.I. SECTION COUNTY TOTAL SHEET
c:\pw_work\pwidot\hoganbj\d0294537\D570	969-sht-detail.dgn	DRAWN	REVISED	STATE OF ILLINOIS	GUTTER DEPRESSION AT INLETS, CATCH BASINS AND MANHOLES	74 REST AREA REPAIR 2012-2 VERMILION 19 16
	PLOT SCALE = 40.0000 ' / in.	CHECKED	REVISED	DEPARTMENT OF TRANSPORTATION		CONTRACT NO. 70969
	PLOT DATE = 3/5/2012	DATE -	REVISED -		SCALE: SHEET NO DE SHEETS STA TO STA	FED BOAD DIST NO THE INDISCRED ATD BROJECT