CONSTRUCTION PLANS

REHABILITATE AIRPORT AUTOMOBILE PARKING LOT

JOLIET PARK DISTRICT JOLIET REGIONAL AIRPORT (JOT) JOLIET, WILL COUNTY, ILLINOIS

IDA PROJECT NO. JOT- 4998 SBG PROJECT NO. N/A REBUILD ILLINOIS

100% PLANS - 22 SEPTEMBER 2023

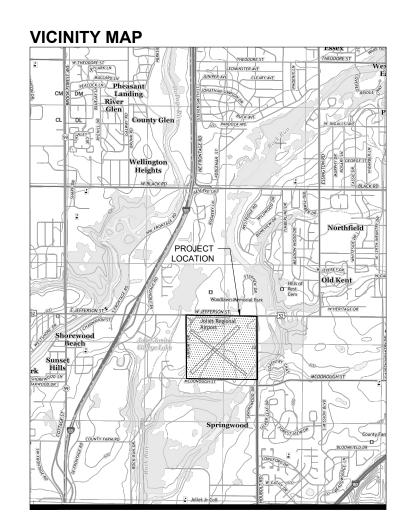
NOTICE TO CONTRACTORS AND BIDDERS


THESE CONSTRUCTION PLANS RELY UPON THE SPECIAL PROVISIONS AND THE SPECIFICATIONS TO PROVIDE FOR A COMPLETE DESCRIPTION OF THE WORK AND CONSTRUCTION REQUIREMENTS. THE PLANS SHALL ONLY BE USED IN COMBINATION WITH ALL CONTRACT DOCUMENTS.

No.	Issue/Description	Sheets Changed	Date	By



Offices Nationwide www.hanson-inc.com





JO027 TOTAL SHEETS - 11

LOCATION MAP



GENERAL NOTES

- THE PROJECT PAY ITEMS ARE INTENDED TO BE INCLUSIVE OF ALL WORK TO BE PERFORMED AS SHOWN IN THESE PLANS. ALL INCIDENTAL WORK REQUIRED TO COMPLETE THE PROJECT TO THE SATISFACTION OF THE RESIDENT ENGINEER IS TO BE INCLUDED IN THE COSTS OF PERFORMING THESE ITEMS. THE CONTRACTOR SHALL FURNISH ALL LABOR, MATERIAL, EQUIPMENT, AND TRANSPORTATION NECESSARY TO CONSTRUCT ALL ELEMENTS OF THE PROJECT AS DESCRIBED IN THE CONSTRUCTION PLANS AND SPECIFICATIONS.
- 2. THE RULES, REGULATIONS, AND SPECIFICATIONS ENUMERATED HEREIN SHALL BE CONSIDERED AS MINIMUM REQUIREMENTS. THEY SHALL NOT PROHIBIT THE CONTRACTOR FROM FURNISHING AND INSTALLING HIGHER GRADES OF MATERIAL THAN ARE SPECIFIED HEREIN, IF APPROVED BY THE ENGINEER.
- 3. ACCESS TO THE SITE SHALL BE RESTRICTED EXCLUSIVELY TO THE DESIGNATED CONSTRUCTION ENTRANCE, STAGING AREA, AND HAUL ROUTE. NO EQUIPMENT OR PERSONNEL SHALL BE PERMITTED OUTSIDE THE GENERAL PROJECT AREA.
- 4. IT SHALL BE THE RESPONSIBILITY OF THE CONTRACTOR TO PROTECT AND KEEP CLEAN OF DEBRIS ALL EXISTING AIRFIELD AND ROADWAY PAVEMENTS AT ALL TIMES. ANY DAMAGE TO EXISTING ELECTRICAL, DRAINAGE, AND PAVEMENT STRUCTURES SHALL BE IMMEDIATELY REPAIRED AT NO ADDITIONAL COST TO THE CONTRACT.
- 5. CONTRACTOR IS REQUIRED TO PROVIDE THEIR OWN RESTROOM FACILITIES.
- 6. THE LOCATION OF THE ENGINEER'S FIELD OFFICE WILL BE DETERMINED AT THE PRE-CONSTRUCTION MEETING.
- 7. THE OWNER SHALL HAVE THE RIGHT OF FIRST REFUSAL FOR ALL SALVAGEABLE MATERIAL REMOVED ON THE PROJECT.
- 8. THE CONTRACTOR SHALL BE RESPONSIBLE FOR OBTAINING PERMITS FOR HAULING ON PUBLIC ROADS, AS APPLICABLE. THE CONTRACTOR SHALL BE RESPONSIBLE FOR CORRECTING ANY DAMAGES TO ANY PAVEMENTS (PUBLIC OR PRIVATE) CAUSED BY HIS/HER CONSTRUCTION EQUIPMENT OR PERSONNEL.
- 9. THE CONTRACTOR SHALL PROVIDE ONE SET OF PRELIMINARY REDLINED RECORD DRAWINGS TO THE RESIDENT ENGINEER AT THE COMPLETION OF THE PROJECT FOR INCORPORATION INTO THE OFFICIAL RECORD DRAWINGS HE WILL PREPARE.
- 10. APPROXIMATE LOCATIONS OF UNDERGROUND UTILITIES ARE SHOWN THROUGHOUT THESE PLANS. THE CONTRACTOR SHALL DETERMINE EXACT LOCATIONS AND PROTECT THESE UTILITIES DURING CONSTRUCTION. ANY UTILITIES DAMAGED DURING CONSTRUCTION SHALL BE REPAIRED AT THE CONTRACTOR'S EXPENSE. CONTRACTOR SHALL COORDINATE WITH THE PROPER AUTHORITIES FOR THE PURPOSE OF LOCATING AND PROTECTING EXISTING UNDERGROUND UTILITIES.
- 11. <u>NPDES PERMIT</u> THIS PROJECT WILL NOT DISTURB MORE THAN 1 ACRE, THEREFORE A NPDES PERMIT IS NOT REQUIRED.
- 12. <u>MATERIAL CERTIFICATIONS</u> MATERIALS <u>CANNOT</u> BE INSTALLED UNTIL <u>ALL</u> THE MATERIAL CERTIFICATIONS FOR THAT ITEM HAVE BEEN RECEIVED, REVIEWED AND ACCEPTED BY THE RESIDENT ENGINEER. MATERIALS INSTALLED WITHOUT APPROVAL ARE SUBJECT TO REMOVAL AND REPLACEMENT AT THE CONTRACTOR'S EXPENSE.
- 13. <u>CERTIFIED PAYROLLS</u> THE RESIDENT ENGINEER <u>CANNOT</u> FORWARD A CONSTRUCTION REPORT FOR PAYMENT TO THE IDOT-DIVISION OF AERONAUTICS FOR PROCESSING UNTIL <u>ALL</u> CERTIFIED PAYROLLS FOR THAT PERIOD HAVE BEEN RECEIVED.

INDEX OF SHEETS					
SHEET NO.	TITLE				
1	COVER SHEET				
2	SUMMARY OF QUANTITIES AND INDEX OF SHEETS				
3	SCOPE OF WORK				
4	CONSTRUCTION SAFETY NOTES				
5	CONSTRUCTION SAFETY AND PHASING PLAN				
6	PAVEMENT PREPARATION PLAN				
7	PAVEMENT PATCHING AND TYPICAL SECTION DETAILS				
8	PROPOSED SITE PLAN				
9	SILT FENCING DETAILS				
10	PROPOSED MARKING PLAN				
11	PROPOSED MARKING DETAILS				

	SUMMARY OF Q	UANTITIES		
ITEM NO.	DESCRIPTION	UNIT	TOTAL QUANTITY	AS-BUILT QUANTITY
AR150510	ENGINEER'S FIELD OFFICE	L.S.	1.0	
AR150520	MOBILIZATION	L.S.	1.0	
AR150530	TRAFFIC MAINTENANCE	L.S.	1.0	
AR152480	SHOULDER ADJUSTMENT	S.Y.	602.0	
AR156510	SILT FENCE	L.F.	155.0	
AR201661	CLEAN & SEAL BITUMINOUS CRACKS	L.F.	1,500.0	
AR201670	CRACK CONTROL FABRIC	S.Y.	1,184.0	
AR401650	BITUMINOUS PAVEMENT MILLING	S.Y.	6,942.0	
AR401660	SAW & SEAL BIT. JOINTS	L.F.	156.0	
AR401916	REM & REP BIT PAVEMENT-TYPE B	S.Y.	947.0	
AR603510	BITUMINOUS TACK COAT	GAL.	1,042.0	
AR620520	PAVEMENT MARKING-WATERBORNE	S.F.	1,434.0	
AR800581	HMA SURFACE MIX "C", N50, PG64-22	TON	800.0	
AR901510	SEEDING	ACRE	0.2	
AR908510	MULCHING	ACRE	0.2	
AR910230	HANDICAP SIGN	EACH	7.0	

PAYMENT WILL BE MADE UNDER THE ITEM NUMBERS, DESCRIPTIONS, AND UNITS NOTED IN THE ABOVE TABLE IN ACCORDANCE WITH THE BASIS OF PAYMENT FOR EACH RESPECTIVE WORK ITEM NOTED IN THE SPECIAL PROVISIONS, COMPLETED AND ACCEPTED BY THE ENGINEER.



Offices Nationwide

Hanson Professional Services Inc. 1525 S. Sixth Street Springfield, IL 62703 phone: 217.788.2450 fax: 217.788.2503

Illinois Licensed Professional Service Corporation #184-001084

JOLIET REGIONAL AIRPORT JOLIET PARK DISTRICT 4000 W. Jefferson Street Joliet, Illinois 60431 phone: 815.741.7267

REHABILITATE AIRPORT AUTOMOBILE PARKING LOT

IDA No: JOT-4998 SBGP No: N/A

JO027

 NO.
 DATE
 DESCRIPTION DESCRIPTION DES

 NO.
 DATE
 DESCRIPTION DES

 DESCRIPTION
 DESCRIPTION DES
 DESCRIPTION DES

 DESCRIPTION
 DESCRIPTION
 DESCRIPTION

 DESCRIPTION
 DESCRIPTION
 DESCRIPTION

 DESCRIPTION
 DESCRIPTION
 DESCRIPTION

 DESCRIPTION
 DESCRIPTION
 DESCRIPTION

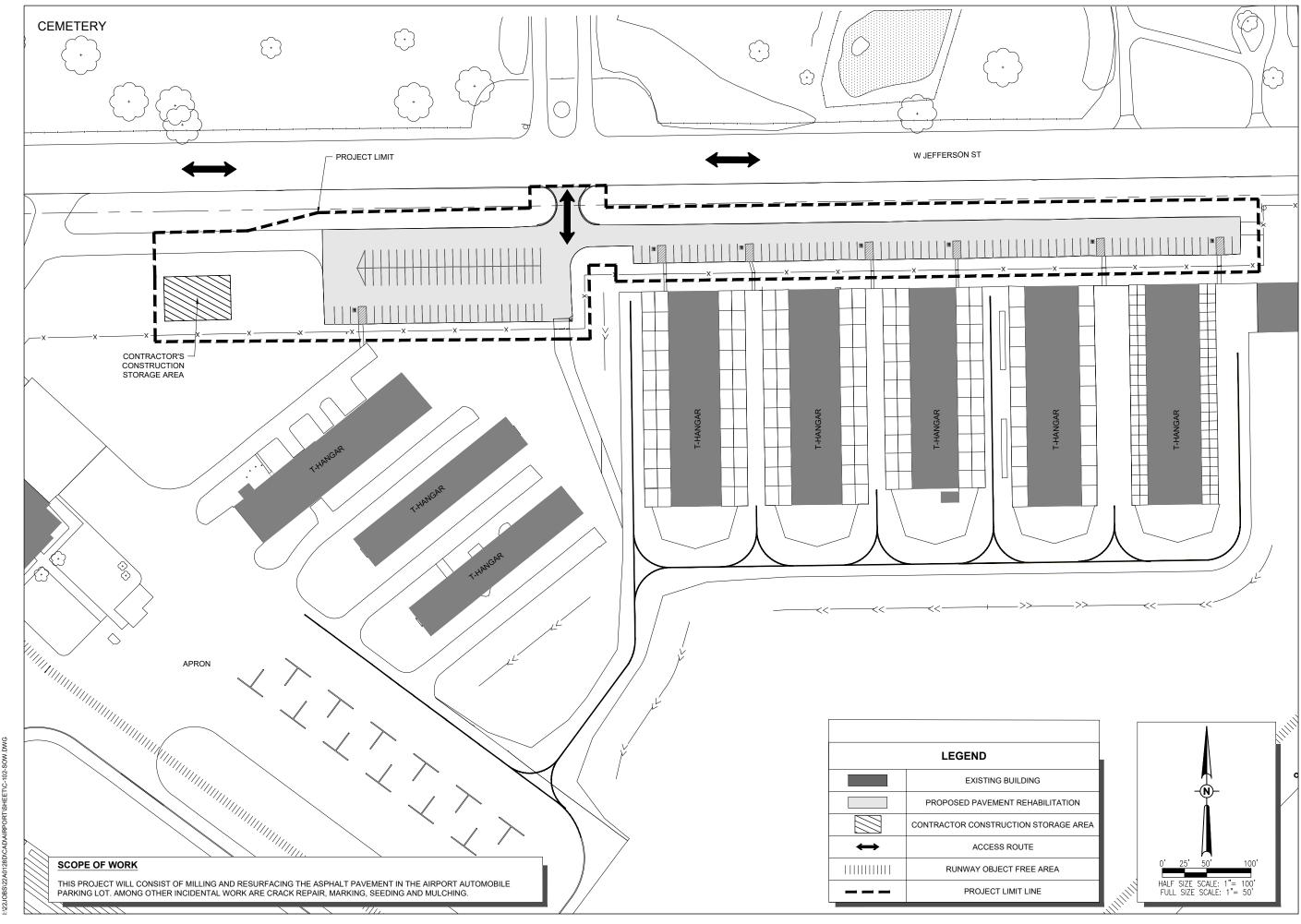
 DESCRIPTION
 22A0128
 DESCRIPTION

 DESCRIPTION
 22A0128
 DESCRIPTION

 DESCRIPTION
 DESCRIPTION
 DESCRIPTION

SHEET TITLE

SUMMARY OF QUANTITIES AND INDEX OF SHEETS



2023 2:26 PM HAUSM00682 S\22A0128D\CAD\AIRPORT\S £í SEP 1 I:V22J0



Offices Nationwide www.hanson-inc.com

Hanson Professional Services Inc. Hanson Professional 1525 S. Sixth Street Springfield, IL 62703 phone: 217.788.2450 fax: 217.788.2503

Illinois Licensed Professional Service Corporation #184-001084

JOLIET REGIONAL AIRPORT JOLIET PARK DISTRICT 4000 W. Jefferson Street Joliet, Illinois 60431 phone: 815.741.7267

REHABILITATE AIRPORT AUTOMOBILE PARKING LOT

IDA No: JOT-4998 SBGP No: N/A

JO027

NO.	DATE		CRIPT	-	
	5,	DES	DWN	REV	
ISSUE:	22 SEPT	EMBE	R 202	3	
PROJEC	CT NO: 2	2A012	8		
CAD FIL	E: C-102-S	OW.DWG			
DESIGN BY: LDH 06/07/2023					
DRAWN BY: AJL 06/19/2023					
REVIEWED BY: LDH 07/22/2023					
			,_		

SHEET TITLE

SCOPE OF WORK

SAFETY NOTES

- 1. ALL PROVISIONS OF THE LATEST EDITION OF FAA ADVISORY CIRCULAR AC 150/5370-2 (CURRENT EDITION). "OPERATIONAL SAFETY ON AIRPORTS DURING CONSTRUCTION", APPLY TO THIS CONTRACT, EXCEPT AS MODIFIED BY THIS SAFETY PLAN. ANY MODIFICATION TO THIS PLAN MUST BE APPROVED BY THE FAA, THE OWNER AND THE RESIDENT ENGINEER/TECHNICIAN.
- THE CONTRACTORS SHALL MINIMIZE DISRUPTION OF STANDARD OPERATING PROCEDURES FOR 2. AERONAUTICAL ACTIVITY BY REMAINING WITHIN THE PRESCRIBED STAGING. CONSTRUCTION, AND PHASING AREAS PRESENTED ON THE CONSTRUCTION SAFETY AND PHASING PLAN SHEETS.
- NO UNAUTHORIZED PERSONNEL SHALL ENTER ANY AREA OF THE AIRPORT THAT COULD 3 POTENTIALLY BE HAZARDOUS. THE AIRPORT MANAGER RESERVES THE RIGHT TO SUSPEND OPERATIONS IN ORDER TO MAINTAIN SAFETY AT THE AIRPORT
- CONSTRUCTION EQUIPMENT OR CONSTRUCTION ACTIVITY WILL NOT BE PERMITTED WITHIN 250' 4 OF RWY 13/31 (DISTANCES MEASURED FROM ACTIVE CENTERLINES) UNLESS CLOSED OR OTHERWISE NOTED. CONSTRUCTION EQUIPMENT OR CONSTRUCTION ACTIVITY WILL ALSO NOT BE PERMITTED WITHIN WITHIN 65.5' OF ANY ACTIVE AIRPORT TAXIWAY CENTERLINE OR APRON UNLESS OTHERWISE NOTED.
- CONTRACTOR EQUIPMENT, VEHICLES, AND PROJECT MATERIALS SHALL BE STORED AT THE 5. STAGING AREA SHOWN ON THE PLAN VIEW, EXCEPT AS OTHERWISE PROVIDED FOR AT THE PRE-CONSTRUCTION CONFERENCE
- ALL CONSTRUCTION EQUIPMENT OPERATING IN THE PRESCRIBED CONSTRUCTION AREA IS 6 REQUIRED TO DISPLAY A CHECKERBOARD FLAG PROPERLY LOCATED OR A ROTATING BEACON (STROBE) AS SPECIFIED IN AC 150/5210-5, "PAINTING, MARKING, AND LIGHTING OF VEHICLES USED ON AN AIRPORT" LATEST EDITION.
- NO CONSTRUCTION MATERIAL STOCKPILES SHALL BE LOCATED WITHIN 250' OF ANY ACTIVE 7. RUNWAY, WITHIN 65.5' OF ANY OTHER ACTIVE AIRPORT OPERATIONS AREA, OR PENETRATE A PART 77 IMAGINARY SURFACE (PROVIDED BY THE RESIDENT ENGINEER/TECHNICIAN) EXTENDING OUT AND UPWARDS FROM ALL SIDES OF AN ACTIVE RUNWAY.
- 8 OPEN TRENCHES, EXCAVATIONS, AND STOCKPILED MATERIALS AT THE CONSTRUCTION SITE SHOULD BE PROMINENTLY MARKED WITH ORANGE FLAGS AND LIGHTED WITH FLASHING RED LIGHTS DURING HOURS OF RESTRICTED VISIBILITY AND/OR DARKNESS.
- NO OPEN ELAME WELDING OR TORCH CUTTING OPERATION IS PERMITTED UNLESS ADEQUATE 9 FIRE AND SAFETY PRECAUTIONS ARE PROVIDED AND HAVE BEEN APPROVED BY THE AIRPORT MANAGER NO FLARE POTS ARE ALLOWED ON THE PROJECT.
- 10. SOIL, DEBRIS, AND LOOSE MATERIAL DROPPED OR TRUCKED ONTO AIRPORT ROADS, TAXIWAYS, AND SOD SURFACES, OR WHICH CAN BE BLOWN ONTO SUCH SURFACES, SHALL BE IMMEDIATELY SWEPT, PICKED UP AND REMOVED, OR PLACED INTO CLOSED CONTAINERS. ANY DAMAGE TO AIRPORT PROPERTY SHALL BE REPAIRED IMMEDIATELY AT NO COST TO THE OWNER
- 11. CONTRACTOR SHALL TAKE MEASURES TO AVOID TRACKING BITUMINOUS TACK COAT ASSOCIATED WITH PAVING PROJECTS ONTO ADJACENT PAVEMENT AREAS, ESPECIALLY GROOVED RUNWAY PAVEMENTS, UNLESS SUFFICIENT PROTECTION HAS BEEN APPLIED. HEAVY TRACKING OR DAMAGE TO ADJACENT PAVEMENTS AND GROOVED SURFACES MAY BE CAUSE FOR STOPPING THE WORK UNTIL ACCEPTABLE PROTECTION OR CHANGE IN WORK METHODS HAS BEEN PROVIDED
- 12. EACH CONTRACTOR SHALL BE RESPONSIBLE FOR LOCATING AND MAINTAINING AIRPORT LIGHTING AND NAVIGATIONAL ELECTRICAL SYSTEMS DURING CONSTRUCTION. A CONTACT PERSON AND TELEPHONE NUMBER FOR 24 HOUR EMERGENCY IMMEDIATE REPAIR SHALL BE SUBMITTED TO THE AIRPORT MANAGER AND RESIDENT ENGINEER/TECHNICIAN. HAUL ROUTES CROSSING PAVEMENT, DRAINAGE, MISCELLANEOUS. STRUCTURES AND/OR AIRFIELD CABLES SHALL BE PROTECTED FROM DAMAGE
- 13. ALL AIRCRAFT AND AIRPORT OPERATIONS HAVE THE RIGHT-OF-WAY. CONTRACTOR TO YIELD TO VEHICLES AND REMAIN CLEAR AT ALL TIMES
- 14. CONTRACTOR SHALL MARK HAZARDOUS AREA WITH STEADY-BURNING OR FLASHING RED LIGHTS DURING PERIODS OF LOW VISIBILITY AS REQUIRED.
- 15. THE CONTRACTOR SHALL PERIODICALLY PERFORM ONSITE INSPECTIONS THROUGHOUT THE DURATION OF THE PROJECT WITH THE IMMEDIATE REMEDY OF ANY DIFFERENCES, WHETHER CAUSED BY NEGLIGENCE, OVERSIGHT, OR PROJECT SCOPE CHANGE
- 16. CONTRACTOR SHALL MOVE MAINTENANCE OF TRAFFIC COMPONENTS AT THE WRITTEN DIRECTION OF THE RESIDENT ENGINEER/TECHNICIAN AT NO ADDITIONAL COST
- 17 CONTRACTOR SHALL MAINTAIN FLASHERS, SIGNS AND/OR BARRICADES AS REQUIRED BY THE PLANS CITY OR COUNTY REGULATIONS OR CONTRACTOR ACTIVITIES. CONTRACTOR SHALL OBTAIN ANY AND ALL REQUIRED LOCAL PERMITS UNLESS SPECIFIED OTHERWISE
- 18. THE CONTRACTOR SHALL UTILIZE WATER AND/OR CHEMICALS APPROVED BY THE RESIDENT ENGINEER/TECHNICIAN AS NECESSARY TO CONTROL DUST
- 19. THE CONTRACTOR WILL BE RESPONSIBLE FOR IMPLEMENTING MEASURES TO CONTROL OR AVOID CREATING ATTRACTANTS TO WILDLIFE. MEASURES MAY INCLUDE CONTINUOUSLY REMOVING ANY WASTE OR LOOSE MATERIALS PLACEMENT OF MATERIALS IN APPROPRIATE STORAGE CONTAINERS, PROPERLY MAINTAINING FENCES AND GATES TO PREVENT ACCESS, AND PREVENTING PONDING OF WATER THROUGHOUT THE SITE.
- 20. UNLESS SPECIFIED OTHERWISE, COST FOR SAFETY, STAGING, AND TRAFFIC MAINTENANCE ITEMS IS TO BE CONSIDERED INCIDENTAL TO THE PROJECT. SEPARATE PAYMENT SHALL NOT BE MADE.
- 21. THE CONTRACTOR SHALL HAVE THE SAFETY PLAN COMPLIANCE DOCUMENT (SPCD), AS DETAILED IN THE SPECIAL PROVISIONS, SUBMITTED AND APPROVED PRIOR TO BEING ISSUED "NOTICE TO PROCEED'

EROSION CONTROL

THIS PROJECT WILL DISTURB LESS THAN 1 ACRE OF LAND, THEREFORE NO N.P.D.E.S. PERMIT WILL BE REQUIRED

CERTIFIED PAYROLLS

THE RESIDENT ENGINEER CANNOT FORWARD CONSTRUCTION REPORTS TO THE ILLINOIS DIVISION OF AERONAUTICS FOR PROCESSING UNTIL ALL CERTIFIED PAYROLLS FOR THE PERIOD HAVE BEEN RECEIVED.

MATERIAL CERTIFICATION

COMPLETED WORK CANNOT BE PLACED ON A CONSTRUCTION REPORT UNTIL ALL MATERIAL CERTIFICATIONS FOR THAT PAY ITEM HAVE BEEN RECEIVED, REVIEWED AND ACCEPTED BY THE RESIDENT FNGINEER

AIRPORT SECURITY NOTE

AIRPORT SECURITY WILL BE MAINTAINED AT ALL TIMES. THE CONTRACTOR WILL CLOSE AND LOCK GATES AT THE END OF EACH WORKING DAY

BARRICADES AND TRAFFIC CONES

IT WILL BE THE CONTRACTOR'S RESPONSIBILITY TO PLACE AND MAINTAIN BARRICADES AND TRAFFIC CONES AS DIRECTED BY THE AIRPORT MANAGER. THE BARRICADES WILL BE EQUIPPED WITH RED STEADY-BURN OR FLASHING LIGHTS. THE BARRICADES. THEIR MAINTENANCE, PLACEMENT AND REMOVAL WILL BE CONSIDERED AS AN INCIDENTAL ITEM TO THE CONTRACT AND NO ADDITIONAL COMPENSATION WILL BE ALLOWED.

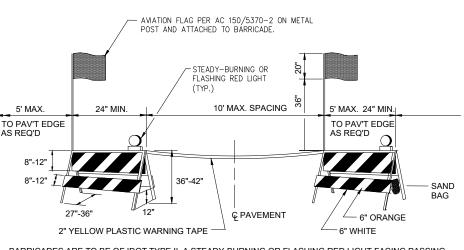
UTILITY NOTE

THE CONTRACTOR SHALL CONTACT ALL UTILITY COMPANIES AND AGENCIES WHICH HAVE LINES OR CONDUITS IN THE WORK AREA. ALL LINES AND CONDUITS SHALL BE LOCATED AND IDENTIFIED FOR DEPTH BEFORE ANY EXCAVATION BEGINS. THE CONTRACTOR WILL CALL J.U.L.I.E. (1-800-892-0123) TO ACCOMPLISH THE ABOVE. IT IS THE CONTRACTOR'S RESPONSIBILITY TO IDENTIFY ALL UNDERGROUND NON-JULIE UTILITIES LOCATED WITHIN THE CONSTRUCTION LIMITS. THESE UNDERGROUND IMPROVEMENTS WILL BE LOCATED AT THE CONTRACTOR'S OWN EXPENSE PRIOR TO THE START OF CONSTRUCTION ACTIVITIES.



PROJECT IS LOCATED IN NORTHWEST 1/4 OF SECTION 14. TROY TOWNSHIP, WILL COUNTY

800.892.0123



BARRICADES ARE TO BE OF IDOT TYPE II. A STEADY-BURNING OR FLASHING RED LIGHT FACING PASSING TRAFFIC IS TO BE MOUNTED ABOVE THE TOP OF EACH BARRICADE FRAME. THE BARRICADE IS TO BE STABILIZED FROM WIND BY SANDBAGS PLACED ON THE FRAME OR OTHER METHODS APPROVED BY THE RESIDENT ENGINEER. NO PART OF THE REFLECTORIZED PORTION OF THE BARRICADE IS TO BE OBSTRUCTED IN ANY MANNER. COST OF FURNISHING, INSTALLING, RELOCATING, MAINTAINING AND REMOVING BARRICADES IS TO BE PAID UNDER AR150530 TRAFFIC MAINTENANCE

RUNWAY END COORDINATES						
DESCRIPTION	LATITUDE	LONGITUDE	RUNWAY ELEVATION			
RUNWAY 13 END	41°31'11.11" N	88°10'45.63" W	580.5			
RUNWAY 31 END	41°30'54.47" N	88°10'15.87" W	577.4			
RUNWAY 4 END	41°30'56.02" N	88°10'43.87" W	575.3			
RUNWAY 22 END	41°31'14.10" N	88°10'20.49" W	578.4			

NOTES

- VERTICAL COORDINATES ARE IN NGVD 29

3 THE AIRPORT REFERENCE CODE FOR RUNWAY 13-31 IS B-IL RUNWAY 13 HAS A NON-PRECISION APPROACH WITH VISIBILITY MINIMUM OF GREATER THAN 3/4 MILE WHILE RUNWAY 31 HAS A VISUAL APPROACH.

DETAIL A STANDARD PAVEMENT BARRICADES

HORIZONTAL COORDINATES ARE IN STATE PLANE NAD 83 ILLINOIS

2. STATIONS, OFFSETS AND ELEVATIONS SHOWN ARE IN FEET.



www.hanson-inc.com

Hanson Professional Services Inc. 1525 S. Sixth Street Sprinafield, IL 62703 phone: 217.788.2450 fax: 217 788 2503

Illinois Licensed Professional Service Corporation #184-001084

JOLIET REGIONAL AIRPORT JOLIET PARK DISTRICT 4000 W. Jefferson Street Joliet, Illinois 60431 phone: 815 741 7267

REHABILITATE AIRPORT AUTOMOBILE PARKING I OT

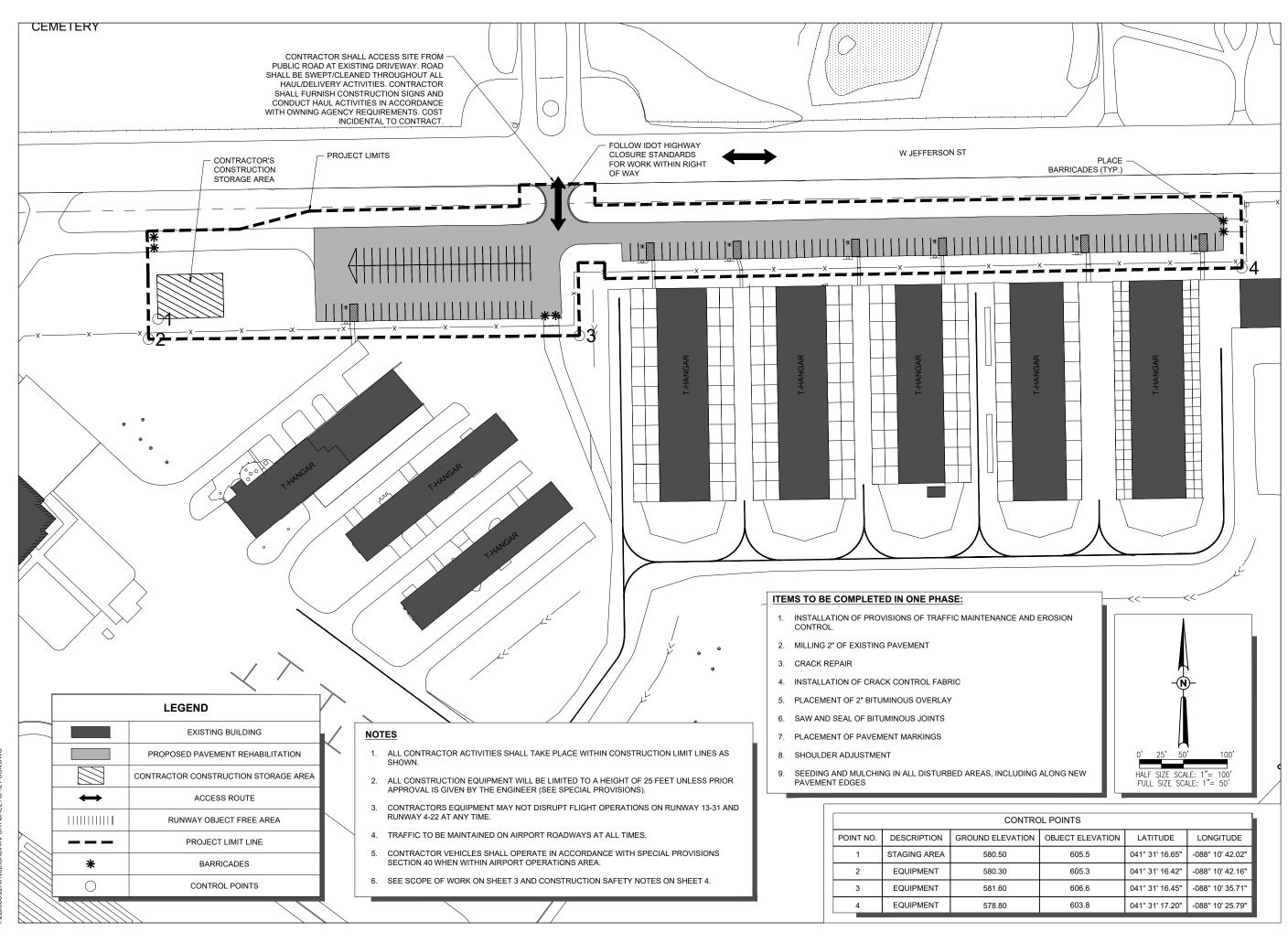
IDA No: JOT-4998 SBGP No: N/A

JO027

DESCRIPTION NO. DATE DES DWN REV ISSUE: 22 SEPTEMBER 2023 PROJECT NO: 22A0128 CAD FILE: G-001-SFY.DWG DESIGN BY: 1 DH 06/09/2023 DRAWN BY: AJL 06/16/2023 REVIEWED BY: LDH 07/22/2023

SHEET TITLE

CONSTRUCTION SAFETY NOTES





Offices Nationwide

Hanson Professional Services Inc. 1525 S. Sixth Street Springfield, IL 62703 phone: 217.788.2450 fax: 217.788.2503

Illinois Licensed Professional Service Corporation #184-001084

JOLIET REGIONAL AIRPORT JOLIET PARK DISTRICT 4000 W. Jefferson Street Joliet, Illinois 60431 phone: 815.741.7267

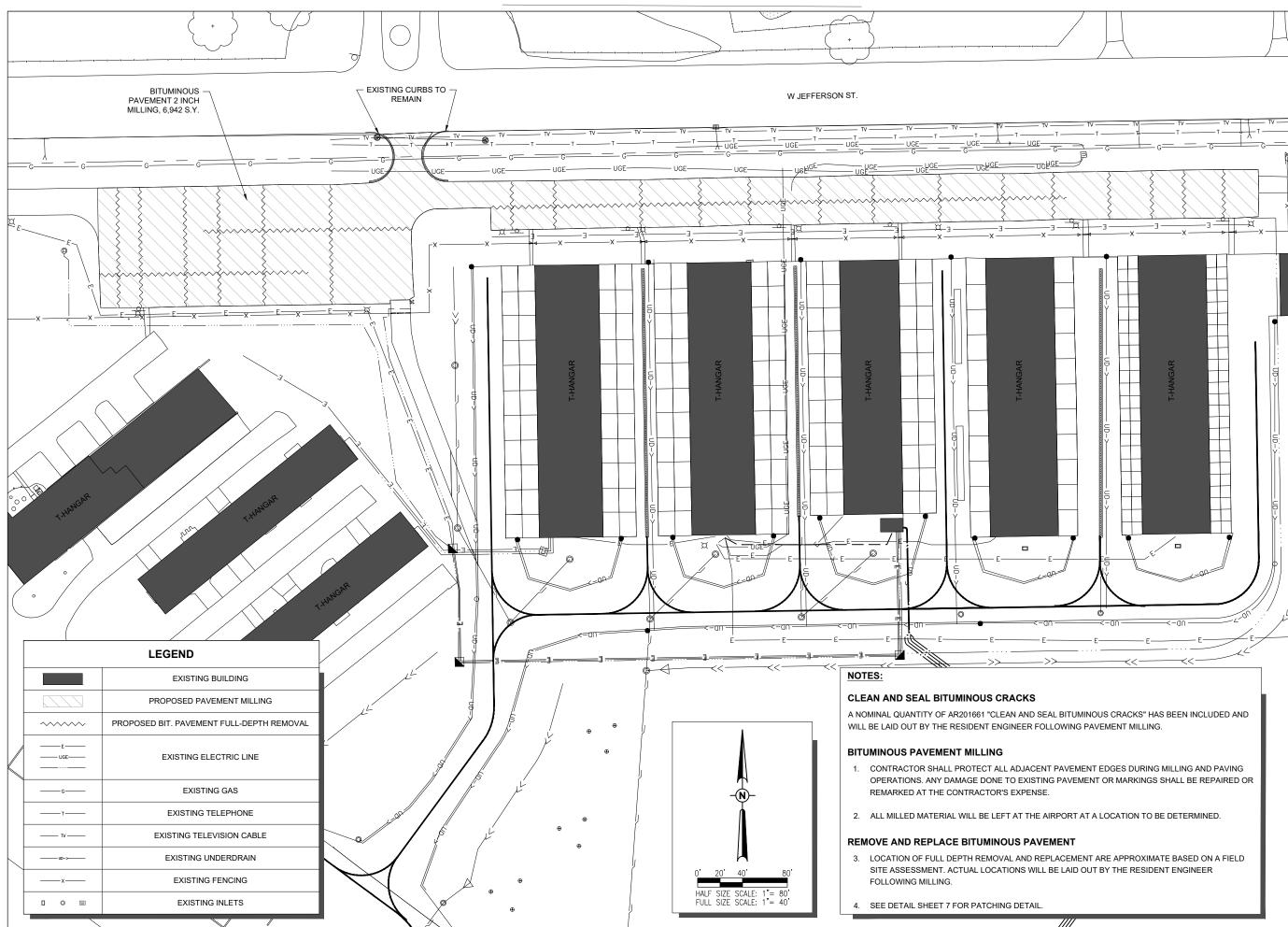
REHABILITATE AIRPORT AUTOMOBILE PARKING LOT

IDA No: JOT-4998 SBGP No: N/A

JO027

-						
NO.	DATE	DES	CRIPT	ION		
NO.	DATE	DES	DWN	REV		
ISSUE:	22 SEPT	EMBE	R 202	3		
PROJEC	CT NO: 2	2A012	8			
CAD FIL	E: C-121-C	ON.DWG				
DESIGN	BY: LD	H 06/0)9/202	3		
DRAWN	DRAWN BY: AJL 06/09/2023					
REVIEWED BY: LDH 07/22/2023						
SHEET TITLE						

CONSTRUCTION SAFETY AND PHASING PLAN



PM D 2023 SEP N22J



Offices Nationwide www.hanson-inc.com

Hanson Professional Services Inc. 1525 S. Sixth Street Springfield, IL 62703 phone: 217.788.2450 fax: 217.788.2503

Illinois Licensed Professional Service Corporation #184-001084

JOLIET REGIONAL AIRPORT JOLIET PARK DISTRICT 4000 W. Jefferson Street Joliet, Illinois 60431 phone: 815.741.7267

REHABILITATE AIRPORT AUTOMOBILE PARKING LOT

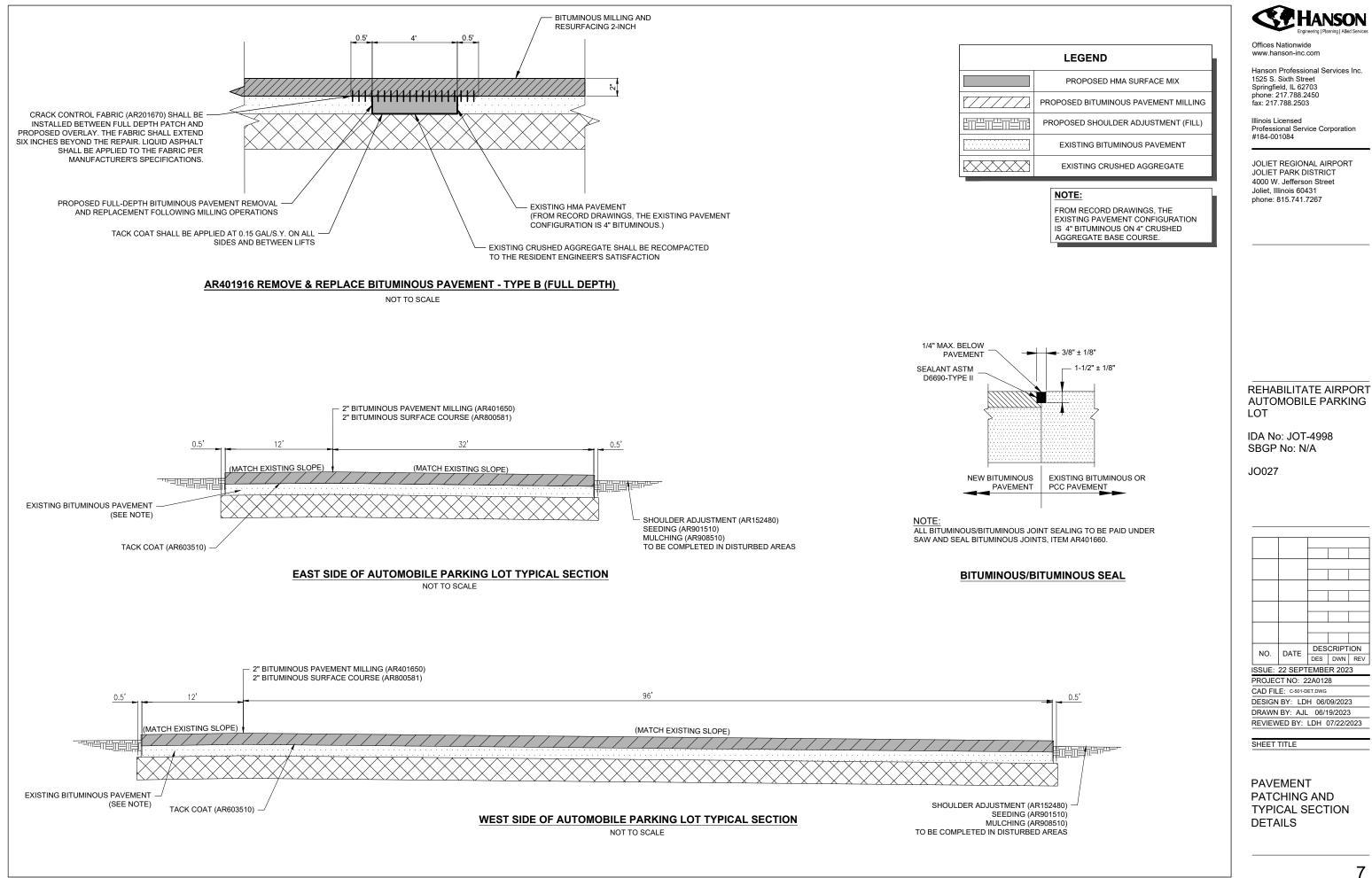
IDA No: JOT-4998 SBGP No: N/A

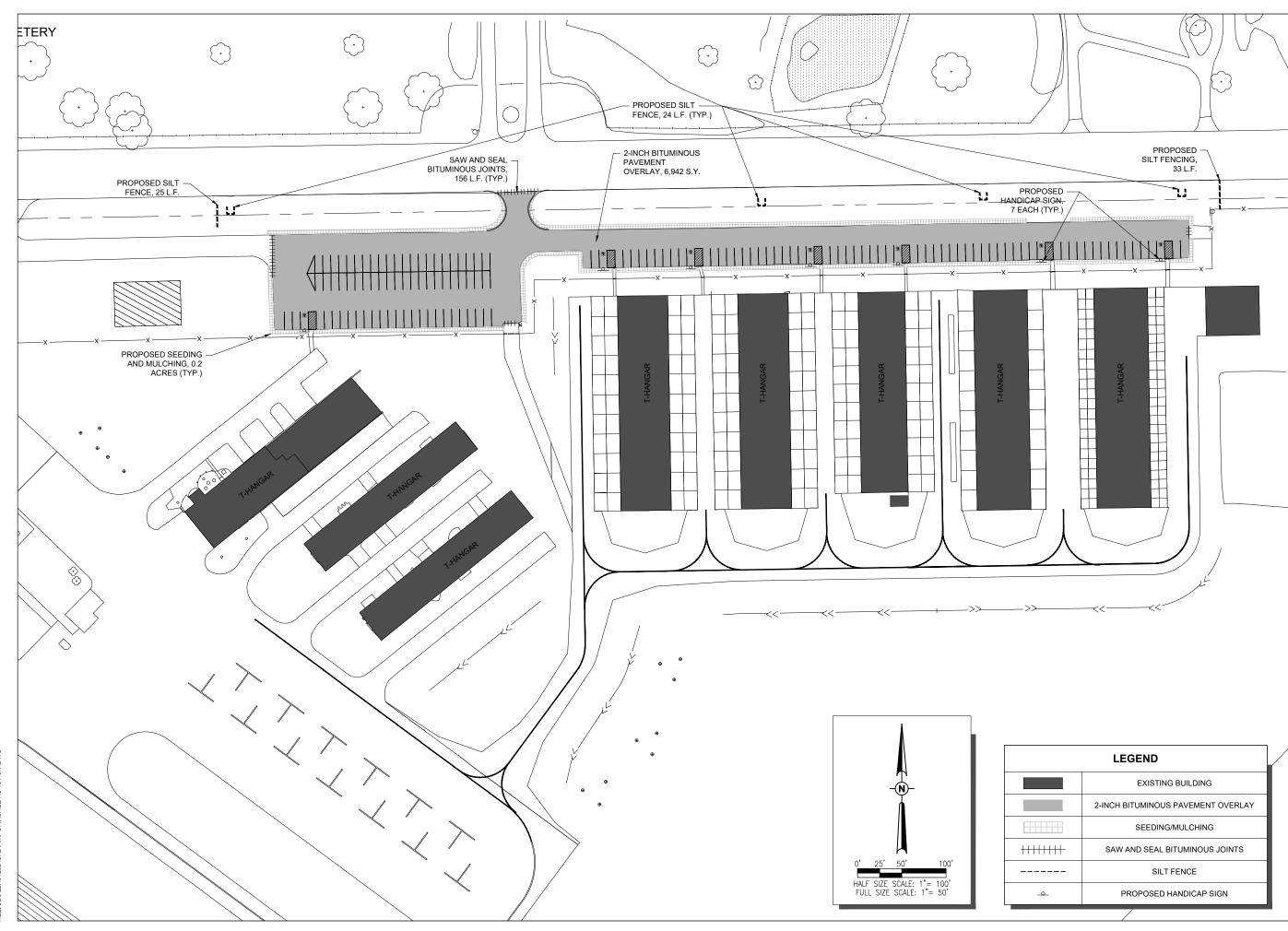
JO027

NO.	DATE	DESCRIPTION			
NO.	DATE	DES	DWN	REV	
ISSUE:	22 SEPT	EMBE	R 202	3	
PROJEC	CT NO: 2	2A012	8		
CAD FIL	E: C-111-P	RP.DWG			
DESIGN	BY: LD	H 06/0	09/202	3	
DRAWN	DRAWN BY: AJL 06/09/2023				
REVIEWED BY: LDH 07/22/2023					
SHEET	TITLE				

PAVEMENT

PREPARATION PLAN





SEP 12, 2023 2:26 PM HAUSM00682 I:\22J0BS\22A0128D\CAD\AIRPORT\SHEET\C-10



Offices Nationwide www.hanson-inc.com

Hanson Professional Services Inc. 1525 S. Sixth Street Springfield, IL 62703 phone: 217.788.2450 fax: 217.788.2503

Illinois Licensed Professional Service Corporation #184-001084

JOLIET REGIONAL AIRPORT JOLIET PARK DISTRICT 4000 W. Jefferson Street Joliet, Illinois 60431 phone: 815.741.7267

REHABILITATE AIRPORT AUTOMOBILE PARKING LOT

IDA No: JOT-4998 SBGP No: N/A

JO027

 NO.
 DATE
 DESCRIPTION DESCRIPTION DES

 DWN
 REV

 ISSUE:
 22
 SEPTEMBER
 2023

 PROJECT NO:
 22A0128
 CAD FILE:
 C-101-SIT.DWG

 DESIGN BY:
 LDH
 06/09/2023
 DRAWN BY:
 AJL
 06/19/2023

 REVIEWED BY:
 LDH
 07/22/2023
 OCAD
 OCAD
 OCAD

SHEET TITLE

PROPOSED SITE PLAN

SEDIMENTATION AND EROSION CONTROL NOTES:

- A. SEDIMENT CONTROL MEASURES SHALL BE INSTALLED PRIOR TO THE COMMENCEMENT OF HYDROLOGIC DISTURBANCE OF UPI AND AREAS
- B. FOR THOSE DEVELOPMENTS THAT REQUIRE A DESIGNATED EROSION CONTROL INSPECTOR (DECI), INSPECTIONS AND DOCUMENTATION SHALL BE PERFORMED, AT A MINIMUM:
 - UPON COMPLETION OF SEDIMENT AND RUNOFE CONTROL MEASURES (INCLUDING PERIMETER CONTROLS AND DIVERSIONS) PRIOR TO PROCEEDING WITH ANY OTHER FARTH DISTURBANCE OR GRADING
 - AFTER EVERY SEVEN (7) CALENDAR DAYS OR STORM EVENT WITH GREATER THAN 0.5 INCH OF RAINFALL OR LIQUID FOUIVALENT PRECIPITATION
- C. SOIL DISTURBANCE SHALL BE CONDUCTED IN SUCH A MANNER AS TO MINIMIZE EROSION. IF STRIPPING, CLEARING GRADING, OR LANDSCAPING ARE TO BE DONE IN PHASES, THE PERMITTEE SHALL PLAN FOR APPROPRIATE SOIL EROSION AND SEDIMENT CONTROL MEASURES.
- D. A STABILIZED MAT OF CRUSHED STONE MEETING IDOT GRADATION CA-01 UNDERLAIN WITH FILTER FABRIC AND IN ACCORDANCE WITH THE ILLINOIS URBAN MANUAL, OR OTHER APPROPRIATE MEASURE(S) AS APPROVED BY THE ENFORCEMENT OFFICER, SHALL BE INSTALLED AT ANY POINT WHERE TRAFFIC WILL BE ENTERING OR LEAVING A CONSTRUCTION SITE. SEDIMENT OR SOIL REACHING AN IMPROVED PUBLIC RIGHT OF WAY, STREET, ALLEY OR PARKING AREA SHALL BE REMOVED BY SCRAPING OR STREET CLEANING AS ACCUMULATIONS WARRANT AND TRANSPORTED TO A CONTROLLED SEDIMENT DISPOSAL AREA
- E. TEMPORARY DIVERSIONS SHALL BE CONSTRUCTED AS NECESSARY TO DIRECT ALL RUNOFF FROM HYDROLOGICALLY DISTURBED AREAS TO AN APPROPRIATE SEDIMENT TRAP OR BASIN.
- F. DISTURBED AREAS SHALL BE STABILIZED WITH TEMPORARY OR PERMANENT MEASURES WITHIN SEVEN (7) CALENDAR DAYS FOLLOWING THE END OF ACTIVE HYDROLOGIC DISTURBANCE OR REDISTURBANCE
- G. ALL STOCKPILES SHALL HAVE APPROPRIATE MEASURES TO PREVENT EROSION. STOCKPILES SHALL NOT BE PLACED IN FLOOD PRONE AREAS OR WETLANDS AND DESIGNATED BUFFERS.
- H. SLOPES STEEPER THAN 3H:1V SHALL BE STABILIZED WITH APPROPRIATE MEASURES AS APPROVED BY THE ENFORCEMENT OFFICER
- APPROPRIATE EROSION CONTROL BLANKET SHALL BE INSTALLED ON ALL INTERIOR DETENTION BASIN SIDE SLOPES BETWEEN THE NORMAL WATER LEVEL AND HIGH WATER LEVEL.
- STORM SEWERS THAT ARE OR WILL BE FUNCTIONING DURING CONSTRUCTION SHALL BE PROTECTED BY AN APPROPRIATE .1 SEDIMENT CONTROL MEASURE
- K. IF DEWATERING SERVICES ARE USED, ADJOINING PROPERTIES AND DISCHARGE LOCATIONS SHALL BE PROTECTED FROM EROSION AND SEDIMENTATION. DISCHARGES SHALL BE ROUTED THROUGH AN APPROVED ANIONIC POLYMER DEWATERING SYSTEM OR A SIMILAR MEASURE AS APPROVED BY THE ENFORCEMENT OFFICER. DEWATERING SYSTEMS SHOULD BE INSPECTED DAILY DURING OPERATIONAL PERIODS. THE ENFORCEMENT OFFICER. OR APPROVED REPRESENTATIVE, MUST BE PRESENT AT THE COMMENCEMENT OF DEWATERING ACTIVITIES.
- IF INSTALLED SOIL EROSION AND SEDIMENT CONTROL MEASURES DO NOT MINIMIZE SEDIMENT LEAVING THE 1 DEVELOPMENT SITE, ADDITIONAL MEASURES SUCH AS ANIONIC POLYMERS OR FILTRATION SYSTEMS MAY BE REQUIRED BY THE ENFORCEMENT OFFICER.
- M ALL TEMPORARY AND PERMANENT EROSION CONTROL MEASURES MUST BE MAINTAINED AND REPAIRED AS NEEDED. THE PROPERTY OWNER SHALL BE ULTIMATELY RESPONSIBLE FOR MAINTENANCE AND REPAIR
- N. ALL TEMPORARY SEDIMENT CONTROL MEASURES SHALL BE REMOVED WITHIN 30 DAYS AFTER FINAL SITE STABILIZATION IS ACHIEVED OR AFTER THE TEMPORARY MEASURES ARE NO LONGER NEEDED
- O. THE EROSION CONTROL MEASURES INDICATED ON THE PLANS ARE THE MINIMUM REQUIREMENTS. ADDITIONAL MEASURES MAY BE REQUIRED. AS DIRECTED BY THE ENGINEER. ENFORCEMENT OFFICER. OR OTHER GOVERNING AGENCY

STORM WATER POLLUTION PREVENTION NOTES

GENERAL

THE CONTRACTOR SHALL IMPLEMENT ALL PROVISIONS OF THE CONTRACT DOCUMENTS TO ASSURE THAT STORM WATER POLLUTION PREVENTION ITEMS ARE CONSTRUCTED AND MAINTAINED IN A TIMELY MANNER. SEDIMENTATION MUST NOT BE TRANSPORTED OFF THE CONSTRUCTION SITE. PERMANENT DRAINAGE FEATURES AND VEGETATIVE MEASURES SHALL BE PROVIDED AS SOON AS POSSIBLE

THE MAINTENANCE OF ALL STORM WATER POLLUTION PREVENTION MEASURES IS INCIDENTAL TO THE ASSOCIATED ITEM.

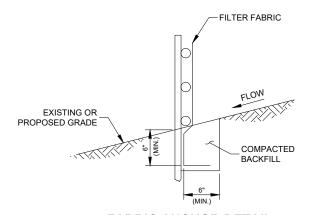
POLLUTION PREVENTION MEASURES

THE CONTRACTOR SHALL BE REQUIRED TO IMPLEMENT AND MAINTAIN STORM WATER POLLUTION PREVENTION PRACTICES AND MEASURES PRIOR TO THE STRIPPING OF EXISTING VEGETATION WHEREVER POSSIBLE AND AS SOON AS CONSTRUCTION PERMITS IN OTHER AREAS. POLLUTION CONTROL MEASURES SHALL BE IN ACCORDANCE WITH THE CONTRACT DOCUMENTS, INCLUDING THESE CONSTRUCTION PLANS, AND WITH STANDARDS AND SPECIFICATIONS FOR SOIL EROSION AND SEDIMENT CONTROL. ILLINOIS ENVIRONMENTAL PROTECTION AGENCY, CURRENT ISSUE. THE CONTRACTOR SHALL ADJUST HIS OPERATIONS AND IMPLEMENT POLLUTION CONTROL MEASURES SO THAT NO RUNOFF FROM STRIPPED AREAS WILL LEAVE THE CONSTRUCTION SITE OTHER THAN THROUGH SEDIMENT TRAPS OR OTHER SUITABLE CONTROL MEASURES

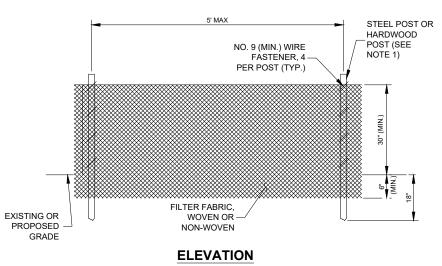
POLLUTION CONTROL ITEMS SHALL BE PROVIDED AS NOTED ON THE STORM WATER POLLUTION PREVENTION PLAN AND IN THE STORM WATER POLLUTION PREVENTION DETAILS AND AS DIRECTED BY THE ENGINEER. THE LIMITS OF SUCH MEASURES SHALL BE STAKED BY THE CONTRACTOR PRIOR TO THE COMMENCEMENT OF CONSTRUCTION. SUCH LIMITS MAY BE ADJUSTED BY THE ENGINEER TO ACCOUNT FOR ACTUAL SITE CONDITIONS EXPERIENCED DURING CONSTRUCTION ADDITIONAL COMPENSATION FOR MEASURES EXCEEDING THE PLAN QUANTITIES WILL BE PAID FOR AT THE CONTRACT UNIT PRICE FOR EACH ITEM.

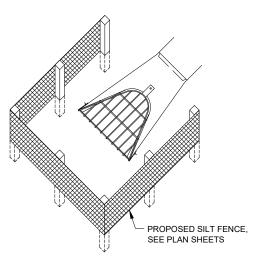
THE CONTRACTOR IS TO MAINTAIN AND ADJUST, REPAIR OR REPLACE ALL POLLUTION PREVENTION MEASURES AS REQUIRED OR AS DIRECTED BY THE ENGINEER UNTIL PERMANENT VEGETATION HAS BEEN ESTABLISHED. MAINTENANCE OF POLLUTION CONTROL MEASURES IS TO BE PROVIDED AT NO ADDITIONAL COST TO THE CONTRACT

ADDITIONAL STORMWATER POLLUTION PREVENTION MEASURES ARE EXISTING ON SITE LOCATED AT DRAINAGE FACILITIES AND ALONG THE PROPERTY LINE



FABRIC ANCHOR DETAIL





SILT FENCE PLACEMENT AT FLARED END SECTIONS (FES)

NOTES:

- 3 AT A POST
- FOUIVALENT
- 6 PERMANENT MEASURES
- CONTROL MEASURE
- AFTER EACH RAIN EVENT.
- APPROPRIATE MEASURE).

FENCE POST SHALL BE FITHER STEEL "T" LINE POST OR HARDWOOD POST WITH A MINIMUM SECTIONAL AREA OF 2.0 SQUARE INCHES A CARPENTER'S (NOMINAL) 2"x2" POST WILL MEET SPECIFICATIONS

2. FILTER FABRIC SHALL BE SECURELY FASTENED TO POSTS WITH TIES OR STAPLES SPACED AT 12" APART AT THE TOP, MIDDLE AND BOTTOM.

WHEN TWO SECTIONS OF FILTER FABRIC MEET. THEY SHALL BE OVERLAPPED BY 6" AND FOLDED AND ATTACHED TO THE WIRE FABRIC

4. FILTER FABRIC SHALL BE IN ACCORDANCE WITH SPECIAL PROVISIONS WITH APPARENT OPENING SIZE (AOS) OF AT LEAST 40 FOR NONWOVEN AND WOVEN. THE FABRIC MUST MEET THE APPLICABLE STANDARDS OF AASHTO 288-00 (ARTICLE IV. SECTION B.1.i.1.f.i. AS AMENDED), OR

5. A MAXIMUM OF 5 FEET IS USED FOR POST-TO-POST SPACING.

SOIL DISTURBANCE SHALL BE CONDUCTED IN SUCH A MANNER AS TO MINIMIZE EROSION. SOIL STABILIZATION MEASURES SHALL CONSIDER. THE TIME OF YEAR. SITE CONDITIONS AND THE USE OF TEMPORARY OR

ALL STORM SEWERS THAT ARE OR WILL BE FUNCTIONING DURING CONSTRUCTION SHALL BE PROTECTED BY AN APPROPRIATE SEDIMENT

8. SILT FENCE SHALL BE INSTALLED PRIOR TO ANY GRADING WORK IN THE AREA TO BE PROTECTED. PERIODIC INSPECTION SHALL BE PERFORMED AND REQUIRED MAINTENANCE SHALL BE PROVIDED

9 MAINTENANCE SHALL BE PERFORMED AS NEEDED AND MATERIAL REMOVED AND REPLACED WHEN BULGES DEVELOP IN THE SILT FENCE.

10. IF DEWATERING SERVICES ARE USED, ADJOINING PROPERTIES AND DISCHARGE LOCATIONS SHALL BE PROTECTED FROM EROSION. DISCHARGES SHALL BE ROUTED THROUGH AN EFFECTIVE SEDIMENT CONTROL MEASURE (E.G. SEDIMENT TRAP. SEDIMENT BASIN, OR OTHER

11. FENCE POSTS SHALL BE REMOVED WHEN DIRECTED AT PROJECT END.

12. THE EROSION CONTROL MEASURES INDICATED ON THE PLANS ARE THE MINIMUM REQUIREMENTS ADDITIONAL MEASURES MAY BE REQUIRED AS DIRECTED BY THE ENGINEER OR GOVERNING AGENCY



www.hanson-inc.com

Hanson Professional Services Inc. 1525 S. Sixth Street Sprinafield, IL 62703 phone: 217.788.2450 fax: 217.788.2503

Illinois Licensed Professional Service Corporation #184-001084

JOLIET REGIONAL AIRPORT JOLIET PARK DISTRICT 4000 W. Jefferson Street Joliet, Illinois 60431 phone: 815 741 7267

REHABILITATE AIRPORT AUTOMOBILE PARKING LOT

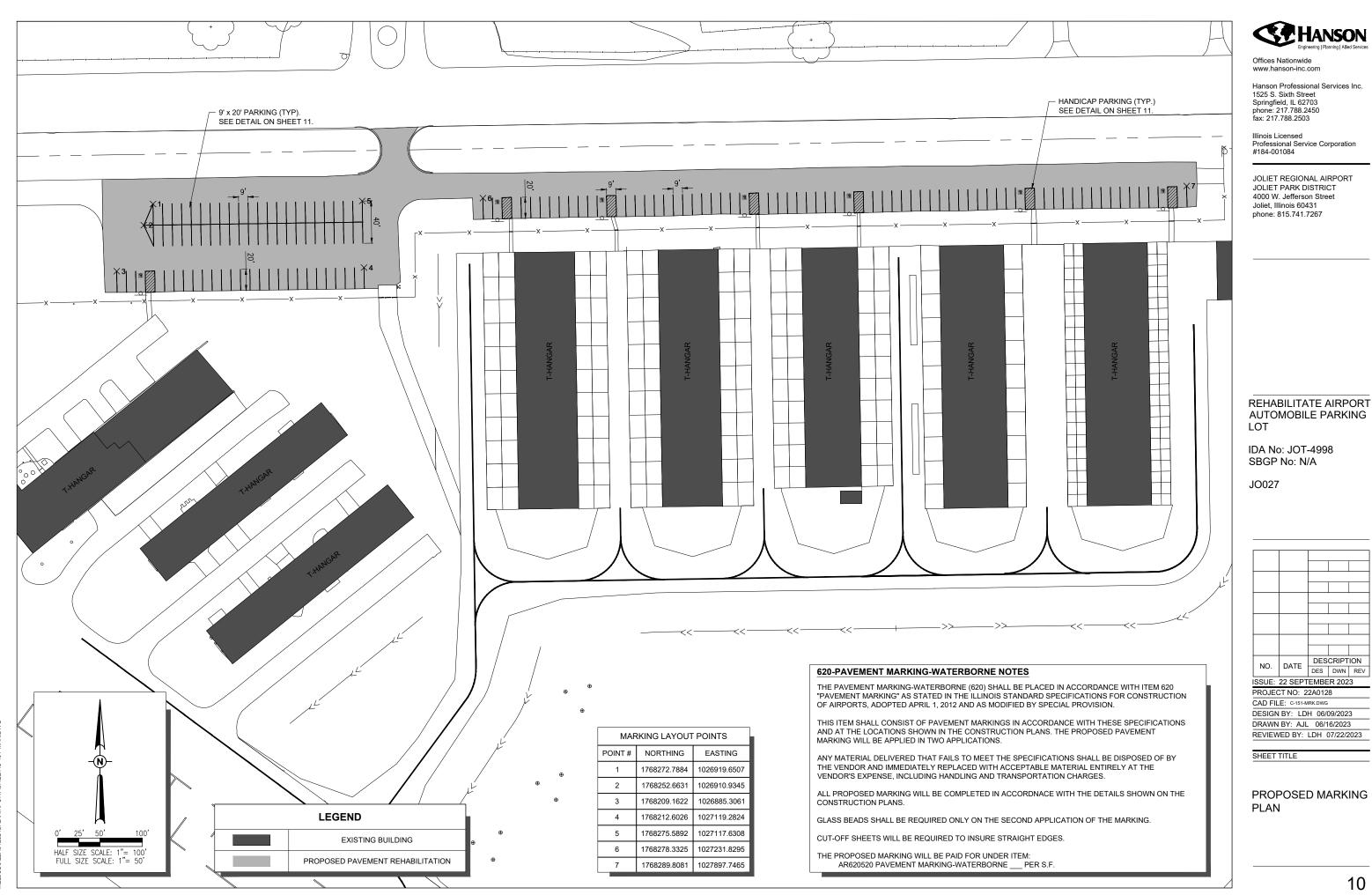
IDA No: JOT-4998 SBGP No: N/A

JO027

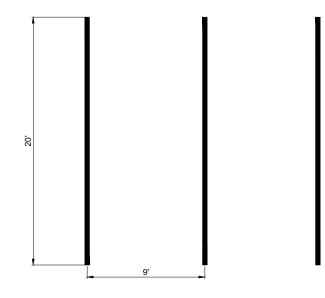
DESCRIPTION NO. DATE DES DWN REV ISSUE: 22 SEPTEMBER 2023 PROJECT NO: 22A0128 CAD FILE: C-571-FEN.DWG DESIGN BY: 1 DH 06/09/2023 DRAWN BY: AJL 06/19/2023 REVIEWED BY: LDH 07/22/2023

SHEET TITLE

SILT FENCING DETAILS



2023 2:27 PM H S\22A0128D\C/ 2 SEP .

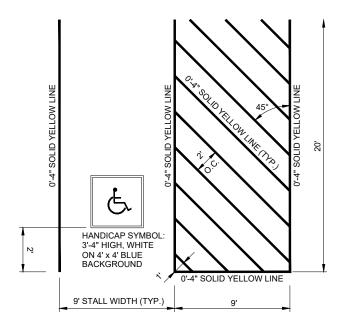


MARKING NOTES:

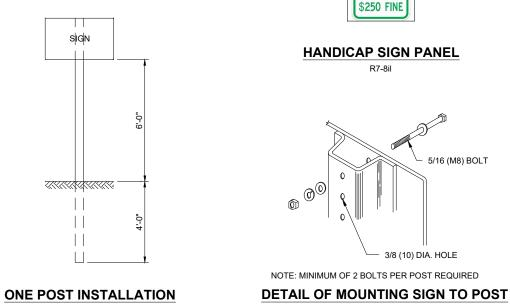
- 1. ALL BLUE, WHITE AND YELLOW PAVEMENT MARKINGS TO INCLUDE REFLECTIVE GLASS SPHERES.
- 2. ALL MARKINGS TO BE WATERBORNE PAINT.
- 3. DIMENSIONS GIVEN TO CENTERLINE OF MARKING.



"NOT TO SCALE"



ACCESSIBLE SPACE DETAIL



ROADWAY SIGN POST (IDOT STANDARD 720011, 720006, & 729001)





5/16 (M8) BOLT 3/8 (10) DIA. HOLE



REHABILITATE AIRPORT AUTOMOBILE PARKING LOT

IDA No: JOT-4998 SBGP No: N/A

JO027

				_		
	NO.	DATE	DESCRIPTION			
	NO. DATE	DATE	DES	DWN	REV	
į	SSUE:	22 SEPT	EMBE	R 202	3	
i	PROJECT NO: 22A0128					
1	CAD FILE: C-151-MRK.DWG					
Ì	DESIGN BY: LDH 06/09/2023					
Ì	DRAWN BY: AJL 06/09/2023					
i	REVIEWED BY: LDH 07/22/2023					

SHEET TITLE

PROPOSED MARKING DETAILS

Offices Nationwide www.hanson-inc.com

Hanson Professional Services Inc. 1525 S. Sixth Street Springfield, IL 62703 phone: 217.788.2450 fax: 217.788.2503

Illinois Licensed Professional Service Corporation #184-001084

JOLIET REGIONAL AIRPORT JOLIET PARK DISTRICT 4000 W. Jefferson Street Joliet, Illinois 60431 phone: 815.741.7267

