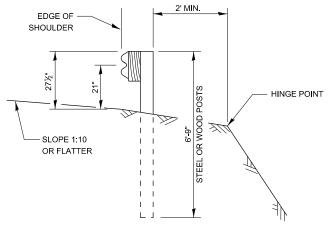


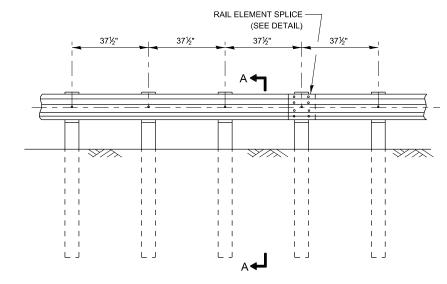
PLATE A

2 - 2 UNIT EXPANSION ANCHORS

FOR %" BOLTS WITH STANDARD WASHERS. (STAGGERED)



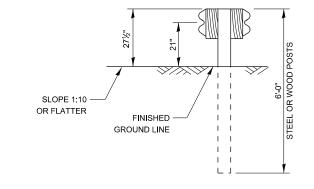
SECTION A-A



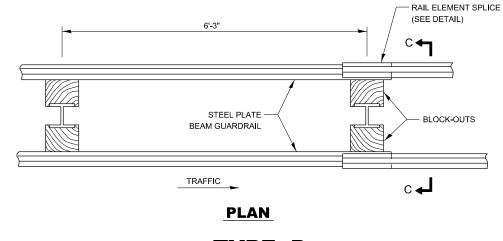
ELEVATION

TYPE B

37½" CLOSED POST SPACING



SECTION C-C



TYPE D

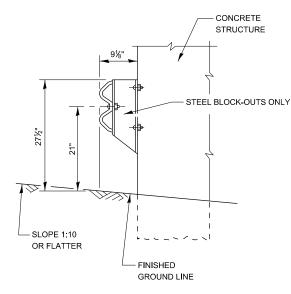
DOUBLE STEEL PLARE BEAM GUARDRAIL 6'-3" TYPICAL POST SPACING



ALL SLOPE RATIOS ARE EXPRESSED AS UNITS OF VERTICAL DISPLACEMENT TO UNITS OF HORIZONTAL DISPLACEMENT (V:H).

THE EXISTING STEEL POSTS MAY BE DRILLED TO MATCH THE BOLT PATTERN SHOWN HEREIN FOR THE WOOD BLOCK-OUTS, OR A NEW STEEL POST SHALL

THIS DETAIL IS APPLICABLE TO THE GUARDRAIL SYSTEM USED PRIOR TO JANUARY 1, 2007. FOR DETAILS ON THE MIDWEST GUARDRAIL SYSTEM SEE STANDARD 630001.



SECTION B-B

TYPE C 37½" BLOCK-OUT SPACING

USER NAME = anthony.grunstad	DESIGNED -	REVISED -	Π
	DRAWN -	REVISED -	i
PLOT SCALE = 100.000 ' / in.	CHECKED -	REVISED -	i
PLOT DATE = 10/3/23	DATE -	REVISED -	ı

AFTER THIS POST HAS BEEN LOCATED, DRILL HOLES IN

CONCRETE FOR BLOCK-OUT

ATTACHMENTS.

FOR OTHER TYPES

STATE OF ILLINOIS **DEPARTMENT OF TRANSPORTATION**

		633-1A						A				
D=146\/= 4\						F.A. RTE	SEC ⁻	ΓΙΟΝ		COUNTY	TOTAL SHEETS	SHEET NO.
REMOVE AND REERECT STEEL PLATE BEAM GUARDRAIL												
										CONTRACT	ī NO.	
SCALE:	SHEET	OF	SHEETS	STA.	TO STA.	ILLINOIS FED. AID PROJECT						